EMISSIONS | OIL | FERROUS | FREIGHT | AGRI | METALS | ENERGY | PHYSICAL FREIGHT |

# ${f F}{f I}{f S}$ Fuel Oil Daily Morning Report

London +44 20 7090 1134 - info@freightinvestor.com | Singapore +65 6535 5189 - info@freightinvestor.asia | Shanghai +86 21 63012568

## **03 August 2022**

### **Oil and Energy Market News**

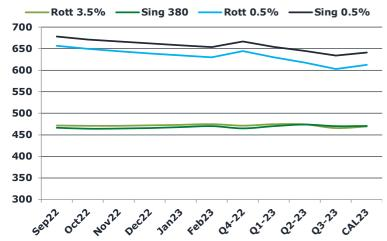
In a bid to further curb Russia's oil revenues, G7 are considering a ban on all services enabling the transportation of Russian oil unless the previously discussed price cap is implemented.

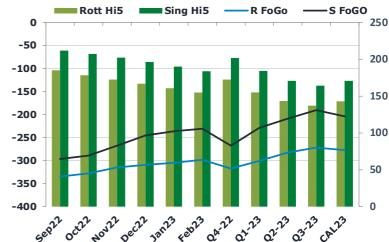
It seems that the global market has woken up to the lack of refinery development in recent years — this realisation aided by the tight supply squeeze on the back end of the pandemic, as refining capacity is to expand by nearly 3 million bpd by the end of next year when at least nine refinery projects are expected to commence operations in the Middle East and Asia.

The Brent crude futures contract is trading just above \$100 this morning at \$100.03 0810 BST

### **Brent**

100.05	Barges 3.5 %	Sing 380cst	Rott 0.5%	Sing 0.5%	Sing Hi5
Sep22	471.55	466.05	656.65	677.95	212
Oct22	471.05	463.80	649.40	670.95	207
Nov22	471.05	464.30	643.65	666.45	202
Dec22	472.05	465.55	638.90	661.95	196
Jan23	473.30	467.55	634.15	657.70	190
Feb23	474.80	469.80	629.90	653.70	184
Q4-22	471.40	464.55	644.00	666.45	202
Q1-23	474.63	469.80	629.90	654.03	184
Q2-23	474.13	473.72	617.48	644.70	171
Q3-23	465.63	469.80	602.65	634.03	164
CAL23	469.30	470.24	612.44	640.91	171





### Fuel Oil Market News

The low sulphur cracks are yet to trade this morning, having settled last night at \$8.60 and \$5.25 for Sing.5 and Euro.5 front month, respectively.

The 3.5% barges crack is trading this morning at around - \$23.90, down from the -\$23.15 settlement.

The low sulphur Sing. spreads have traded good size already this morning, with 40kt of the Oct22/Nov22 trading at \$4.50.

Platts will be excluding Russian origin product from its VLSFO and 1% sulphur fuel oil assessments in Europe from September 1st.

	Rott GOFO	Sing GOFO	R FoGo	S FoGO	Rott Hi5
Sep22	519.65	508.15	-334.50	-296.25	185
Oct22	505.78	496.24	-327.50	-289.00	178
Nov22	487.15	469.67	-314.50	-267.50	173
Dec22	475.87	441.60	-309.00	-245.25	167
Jan23	465.49	426.56	-304.75	-236.50	161
Feb23	453.14	414.63	-298.00	-230.75	155
Q4-22	489.60	469.31	-317.00	-267.50	173
Q1-23	455.70	413.26	-300.50	-229.00	155
Q2-23	425.92	379.79	-282.50	-208.75	143
Q3-23	408.70	354.65	-271.75	-190.50	137
CAL23	420.44	374.36	-277.25	-203.75	143

EMISSIONS | OIL | FERROUS | FREIGHT | AGRI | METALS | ENERGY | PHYSICAL FREIGHT |

# FIS

## **Fuel Oil Daily Morning Report**

London +44 20 7090 1134 - info@freightinvestor.com | Singapore +65 6535 5189 - info@freightinvestor.asia | Shanghai +86 21 63012568

## 03 August 2022

### TIME SPREADS FUEL

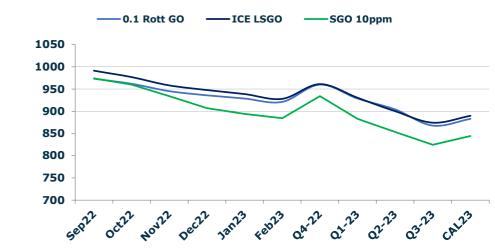
	Barges 3.5	S 380	Rott 0.5%	Sing 0.5%
Sep22/Oct22	0.50	2.25	7.25	7.00
Oct22/Nov22	0.00	-0.50	5.75	4.50
Nov22/Dec22	-1.00	-1.25	4.75	4.50
Dec22/Jan23	-1.25	-2.00	4.75	4.25
Jan23/Feb23	-1.50	-2.25	4.25	4.00
Q4-22/Q1-23	-3.23	-5.25	14.10	12.42
Q1-23/Q2-23	0.50	-3.92	12.42	9.33
Q2-23/Q3-23	8.50	3.92	14.83	10.67
CAL23/CAL24	16.00	9.00	19.1	24.67

### **GASOIL CURVES**

	Rott 0.1	SGO 10ppm	ICE GO
Sep22	973.2	974.2	991.2
Oct22	961.8	960.0	976.8
Nov22	945.2	934.0	958.2
Dec22	935.9	907.1	947.9
Jan23	928.8	894.1	938.8
Feb23	920.9	884.4	927.9
Q4-22	960.1	933.9	961.0
Q1-23	928.5	883.1	930.3
Q2-23	904.0	853.5	900.1
Q3-23	867.6	824.5	874.3
CAL23	883.1	844.6	889.7

### **EW SPREAD**

	EW380	EW0.5%
Sep22	-5.50	21.30
Oct22	-7.25	21.55
Nov22	-6.75	22.80
Dec22	-6.50	23.05
Jan23	-5.75	23.55
Feb23	-5.00	23.80
Q4-22	-6.85	22.45
Q1-23	-4.83	24.13
Q2-23	-0.42	27.22
Q3-23	4.17	31.38
CAL23	2.00	28.47



#### **Contact US:**

**Luke Longhurst** 

**Email:** lukel@freightinvestor.com **Mobile:** (+44) 7966 968761

Jessie Deng

Email: jessied@freightinvestor.com

Mobile: (+86) 13524516743

**Ricky Forman** 

Email: rickyf@freightinvestor.com

Mobile: (+44) 7868 708719

**Jarryd Smith** 

Email: jarryds@freightinvestor.com

Mobile: (+65) 8798 4987

Sam Twyford

Email: samt@freightinvestor.com

Mobile: (+44) 7729 118643

The information provided in this communication is not intended for retail clients. It is general in nature only and does not constitute advice or an offer to sell, or the solicitation of an offer to purchase any swap or other financial instruments, nor constitute any recommendation on our part. The information has been prepared without considering your investment objectives, financial situation, or knowledge and experience. This material is not a research report and is not intended as such. FIS is not responsible for any trading decisions taken based on this communication. Trading swaps and over-the-counter derivatives, exchange-traded derivatives, and options involve substantial risk and are not suitable for all investors. You are advised to perform an independent investigation to determine whether a transaction is suitable for you. No part of this material may be copied or duplicated in any form by any means or redistributed without our prior written consent. Freight Investor Services Ltd (FIS) is authorised and regulated by the Financial Conduct Authority (FRN: 211452) and is a member of the National Futures Association ("NFA"). Freight Investor Services PTE Ltd ('FIS PTE') is a private limited company, incorporated and registered in Singapore with company number 200603922G, and has subsidiary offices in India and Shanghai. Freight Investor Solutions DMCC ('FIS DMCC') is a private limited company, incorporated and registered in Dubai with company number DMCC1225. Further information about FIS including the location of its offices can be found on our website at freightinvestorservices.com