EMISSIONS | OIL | FERROUS | FREIGHT | AGRI | METALS | ENERGY | PHYSICAL FREIGHT |

${f F}{f I}{f S}$ Fuel Oil Daily Morning Report

London +44 20 7090 1134 - info@freightinvestor.com | Singapore +65 6535 5189 - info@freightinvestor.asia | Shanghai +86 21 63012568

05 August 2022

Oil and Energy Market News

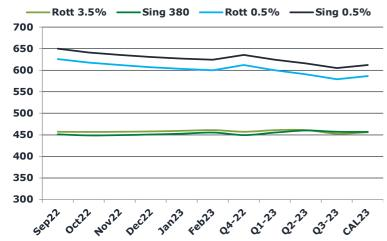
Pricing competition is brewing in India where Russia has undercut the price of oil from Saudi Arabia as Moscow looks to expand their market share in one of the biggest crude importing countries.

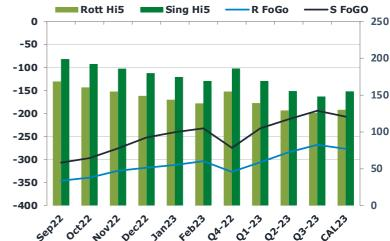
Global oil prices dropped yesterday to trade at their lowest levels since before Russia's invasion of Ukraine. Brent crude futures sank below the \$94/bbl mark briefly whilst WTI crude futures settled down to \$88.54, the lowest close in over 6 months.

Brent crude is printing this morning at \$94.64 0800 BST.

Brent

94.70	Barges 3.5 %	Sing 380cst	Rott 0.5%	Sing 0.5%	Sing Hi5
Sep22	457.10	451.10	625.70	649.85	199
Oct22	456.85	448.60	617.45	640.85	192
Nov22	457.10	449.35	611.95	635.10	186
Dec22	457.85	450.85	606.95	630.60	180
Jan23	459.35	452.60	603.20	627.10	175
Feb23	461.10	455.35	599.95	624.35	169
Q4-22	457.25	449.60	612.10	635.50	186
Q1-23	460.85	455.18	599.95	624.27	169
Q2-23	461.10	460.10	590.45	615.60	156
Q3-23	452.93	457.10	578.95	605.10	148
CAL23	456.25	456.83	586.41	611.95	155





Fuel Oil Market News

The low sulphur Euro crack has reached an 11-month low amid increased supply of the bunker grade across Europe and the Mediterranean. It's trading last at \$5.60/bbl 0730 BST.

The Sing 0.5% crack continues with yesterday afternoon's stability, pegged at \$9.40/bbl.

The high sulphur barges crack hasn't had much colour yet in the UK market open – last trading -\$21.10 0440 BST.

	Rott GOFO	Sing GOFO	R FoGo	S FoGO	Rott Hi5
Sep22	514.26	505.01	-345.75	-306.25	169
Oct22	499.48	488.88	-339.00	-296.75	161
Nov22	478.99	460.94	-324.25	-275.25	155
Dec22	466.65	431.50	-317.50	-251.75	149
Jan23	455.44	414.85	-311.50	-240.25	144
Feb23	442.06	400.93	-303.25	-232.00	139
Q4-22	481.70	460.42	-326.75	-274.50	155
Q1-23	444.88	401.09	-305.75	-232.00	139
Q2-23	412.99	367.87	-283.75	-212.25	129
Q3-23	393.86	341.81	-267.75	-193.75	126
CAL23	406.77	361.92	-276.50	-206.75	130

EMISSIONS | OIL | FERROUS | FREIGHT | AGRI | METALS | ENERGY | PHYSICAL FREIGHT |

FIS

Fuel Oil Daily Morning Report

London +44 20 7090 1134 - info@freightinvestor.com | Singapore +65 6535 5189 - info@freightinvestor.asia | Shanghai +86 21 63012568

05 August 2022

TIME SPREADS FUEL

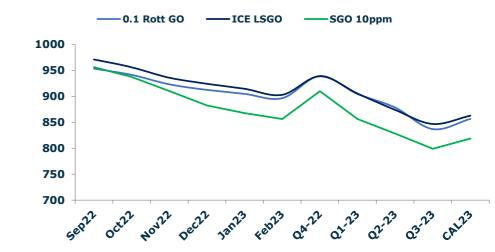
	Barges 3.5	S 380	Rott 0.5%	Sing 0.5%
Sep22/Oct22	0.25	2.50	8.25	9.00
Oct22/Nov22	-0.25	-0.75	5.50	5.75
Nov22/Dec22	-0.75	-1.50	5.00	4.50
Dec22/Jan23	-1.50	-1.75	3.75	3.50
Jan23/Feb23	-1.75	-2.75	3.25	2.75
Q4-22/Q1-23	-3.60	-5.58	12.15	11.23
Q1-23/Q2-23	-0.25	-4.92	9.50	8.67
Q2-23/Q3-23	8.17	3.00	11.50	10.50
CAL23/CAL24	14.00	9.75	4.2	9.88

GASOIL CURVES

	Rott 0.1	SGO 10ppm	ICE GO
Sep22	953.4	956.1	971.4
Oct22	941.3	937.5	956.3
Nov22	923.1	910.3	936.1
Dec22	912.5	882.4	924.5
Jan23	904.8	867.5	914.8
Feb23	896.2	856.3	903.2
Q4-22	939.3	910.0	939.0
Q1-23	904.5	856.3	905.7
Q2-23	878.4	828.0	874.1
Q3-23	836.7	798.9	846.8
CAL23	856.4	818.7	863.0

EW SPREAD

	EW380	EW0.5%
Sep22	-6.00	24.15
Oct22	-8.25	23.40
Nov22	-7.75	23.15
Dec22	-7.00	23.65
Jan23	-6.75	23.90
Feb23	-5.75	24.40
Q4-22	-7.65	23.40
Q1-23	-5.67	24.32
Q2-23	-1.00	25.15
Q3-23	4.17	26.15
CAL23	0.00	25.55



Contact US:

Luke Longhurst

Email: lukel@freightinvestor.com **Mobile:** (+44) 7966 968761

Jessie Deng

Email: jessied@freightinvestor.com

Mobile: (+86) 13524516743

Ricky Forman

Email: rickyf@freightinvestor.com

Mobile: (+44) 7868 708719

Jarryd Smith

Email: jarryds@freightinvestor.com

Mobile: (+65) 8798 4987

Sam Twyford

Email: samt@freightinvestor.com

Mobile: (+44) 7729 118643

The information provided in this communication is not intended for retail clients. It is general in nature only and does not constitute advice or an offer to sell, or the solicitation of an offer to purchase any swap or other financial instruments, nor constitute any recommendation on our part. The information has been prepared without considering your investment objectives, financial situation, or knowledge and experience. This material is not a research report and is not intended as such. FIS is not responsible for any trading decisions taken based on this communication. Trading swaps and over-the-counter derivatives, exchange-traded derivatives, and options involve substantial risk and are not suitable for all investors. You are advised to perform an independent investigation to determine whether a transaction is suitable for you. No part of this material may be copied or duplicated in any form by any means or redistributed without our prior written consent. Freight Investor Services Ltd (FIS) is authorised and regulated by the Financial Conduct Authority (FRN: 211452) and is a member of the National Futures Association ("NFA"). Freight Investor Services PTE Ltd ('FIS PTE') is a private limited company, incorporated and registered in Singapore with company number 200603922G, and has subsidiary offices in India and Shanghai. Freight Investor Solutions DMCC ('FIS DMCC') is a private limited company, incorporated and registered in Dubai with company number DMCC1225. Further information about FIS including the location of its offices can be found on our website at freightinvestorservices.com