EMISSIONS | OIL | FERROUS | FREIGHT | AGRI | METALS | ENERGY | PHYSICAL FREIGHT |

${f F}{f I}{f S}$ Fuel Oil Daily Morning Report

London +44 20 7090 1134 - info@freightinvestor.com | Singapore +65 6535 5189 - info@freightinvestor.asia | Shanghai +86 21 63012568

08 August 2022

Oil and Energy Market News

Russia is banning companies from what it considers "unfriendly" countries from selling shares in energy, oil and gas projects by the end of the year, further raising the tensions between Russia and the West.

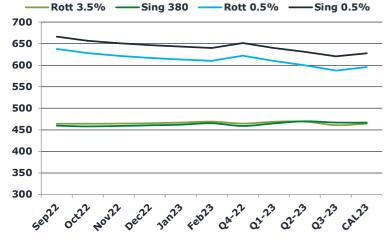
Japan have announced that they will keep their stake in Russian oi land gas project, Sakhali-1 oil.

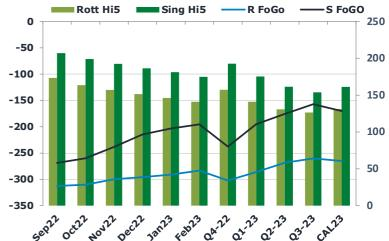
Energy prices in Germany hit a record high on Friday, having risen to €410/MWh as utilities across Europe warn of lower supply.

Brent crude futures trading \$96.01/bbl 0805 BST.

Brent

96.09	Barges 3.5 %	Sing 380cst	Rott 0.5%	Sing 0.5%	Sing Hi5
Sep22	464.35	459.35	637.70	666.30	207
Oct22	464.35	457.60	627.95	656.80	199
Nov22	464.60	458.60	621.70	651.05	192
Dec22	465.35	460.10	616.70	646.55	186
Jan23	466.85	461.85	613.20	643.05	181
Feb23	469.10	464.85	609.95	639.80	175
Q4-22	464.75	458.75	622.10	651.45	193
Q1-23	468.68	464.60	609.87	639.88	175
Q2-23	469.10	469.60	599.95	631.05	161
Q3-23	460.93	466.60	587.45	620.55	154
CAL23	464.20	466.31	595.47	627.45	161





Fuel Oil Market News

The Singapore 0.5% sulphur crack Sep22 contract traded first this morning at \$9.50/bbl, to jump a dollar to be printing at \$10.60 0750 BST.

The low sulphur Euro crack has not traded yet this week – with a wide bid/offer spread, making it hard to pin the exact value, however we have it at around \$6.10/bbl.

High sulfur markets in Northwest Europe are awaiting the introduction of sanctions Aug. 10, which are expected to reduce the HSFO flows from Russia to Rotterdam by 67,000mt in August.

	Rott GOFO	Sing GOFO	R FoGo	S FoGO	Rott Hi5
Sep22	485.96	475.71	-312.50	-268.75	173
Oct22	473.53	458.83	-310.00	-259.75	164
Nov22	456.97	430.64	-299.75	-238.25	157
Dec22	447.19	401.20	-295.75	-214.75	151
Jan23	437.23	384.55	-291.00	-203.25	146
Feb23	424.42	370.38	-283.50	-195.50	141
Q4-22	459.25	430.41	-302.00	-237.75	157
Q1-23	427.29	370.63	-286.00	-195.25	141
Q2-23	399.17	337.32	-268.25	-175.75	131
Q3-23	386.76	311.26	-260.25	-157.25	127
CAL23	396.24	331.39	-265.00	-170.25	131

EMISSIONS | OIL | FERROUS | FREIGHT | AGRI | METALS | ENERGY | PHYSICAL FREIGHT |

FIS

Fuel Oil Daily Morning Report

London +44 20 7090 1134 - info@freightinvestor.com | Singapore +65 6535 5189 - info@freightinvestor.asia | Shanghai +86 21 63012568

08 August 2022

TIME SPREADS FUEL

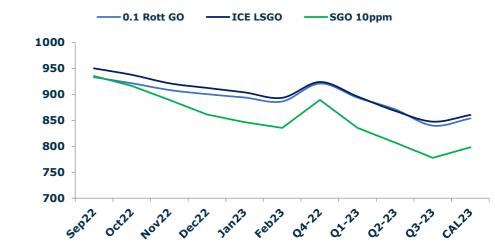
	Barges 3.5	S 380	Rott 0.5%	Sing 0.5%
Sep22/Oct22	0.00	1.75	9.75	9.50
Oct22/Nov22	-0.25	-1.00	6.25	5.75
Nov22/Dec22	-0.75	-1.50	5.00	4.50
Dec22/Jan23	-1.50	-1.75	3.50	3.50
Jan23/Feb23	-2.25	-3.00	3.25	3.25
Q4-22/Q1-23	-3.93	-5.85	12.23	11.57
Q1-23/Q2-23	-0.42	-5.00	9.92	8.83
Q2-23/Q3-23	8.17	3.00	12.50	10.50
CAL23/CAL24	14.00	9.75	10.3	25.89

GASOIL CURVES

	Rott 0.1	SGO 10ppm	ICE GO
Sep22	933.3	935.1	950.3
Oct22	921.6	916.4	937.9
Nov22	908.6	889.2	921.6
Dec22	900.5	861.3	912.5
Jan23	894.1	846.4	904.1
Feb23	886.5	835.2	893.5
Q4-22	921.2	889.2	924.0
Q1-23	893.7	835.2	896.0
Q2-23	871.2	806.9	868.3
Q3-23	839.9	777.9	847.7
CAL23	853.8	797.7	860.4

EW SPREAD

	EW380	EW0.5%
Sep22	-5.00	28.60
Oct22	-6.75	28.85
Nov22	-6.00	29.35
Dec22	-5.25	29.85
Jan23	-5.00	29.85
Feb23	-4.25	29.85
Q4-22	-6.00	29.35
Q1-23	-4.08	30.02
Q2-23	0.50	31.10
Q3-23	5.67	33.10
CAL23	0.00	31.98



Contact US:

Luke Longhurst

Email: lukel@freightinvestor.com **Mobile:** (+44) 7966 968761

Jessie Deng

Email: jessied@freightinvestor.com

Mobile: (+86) 13524516743

Ricky Forman

Email: rickyf@freightinvestor.com

Mobile: (+44) 7868 708719

Jarryd Smith

Email: jarryds@freightinvestor.com

Mobile: (+65) 8798 4987

Sam Twyford

Email: samt@freightinvestor.com

Mobile: (+44) 7729 118643

The information provided in this communication is not intended for retail clients. It is general in nature only and does not constitute advice or an offer to sell, or the solicitation of an offer to purchase any swap or other financial instruments, nor constitute any recommendation on our part. The information has been prepared without considering your investment objectives, financial situation, or knowledge and experience. This material is not a research report and is not intended as such. FIS is not responsible for any trading decisions taken based on this communication. Trading swaps and over-the-counter derivatives, exchange-traded derivatives, and options involve substantial risk and are not suitable for all investors. You are advised to perform an independent investigation to determine whether a transaction is suitable for you. No part of this material may be copied or duplicated in any form by any means or redistributed without our prior written consent. Freight Investor Services Ltd (FIS) is authorised and regulated by the Financial Conduct Authority (FRN: 211452) and is a member of the National Futures Association ("NFA"). Freight Investor Services PTE Ltd ('FIS PTE') is a private limited company, incorporated and registered in Singapore with company number 200603922G, and has subsidiary offices in India and Shanghai. Freight Investor Solutions DMCC ('FIS DMCC') is a private limited company, incorporated and registered in Dubai with company number DMCC1225. Further information about FIS including the location of its offices can be found on our website at freightinvestorservices.com