EMISSIONS | OIL | FERROUS | FREIGHT | AGRI | METALS | ENERGY | PHYSICAL FREIGHT |

# FIS

# **Fuel Oil Daily Morning Report**

London +44 20 7090 1134 - info@freightinvestor.com | Singapore +65 6535 5189 - info@freightinvestor.asia | Shanghai +86 21 63012568

## **26 August 2022**

### Oil and Energy Market News

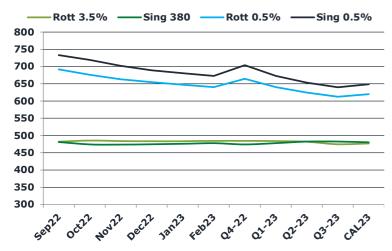
Brent crude prices came off by about \$2.00/bbl yesterday afternoon in volatile trade as investors prepare for the possible lifting of sanctions on Iranian oil which would see the product return to global markets in abundance. Brent crude settled at \$99.34/bbl having shed \$1.88 on the day.

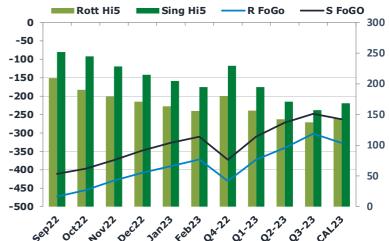
Peru is suing Spanish oil giant Repsol \$4.5bn for a huge oil spill of 10,000 bbls back in January that seriously harmed the nature and residents of the local area of Lima.

In French media, TotalEnergies has been accused of supplying fuel to Russian fighter jets that are being used in the war in Ukraine. The energy giant denies all allegations as the French trasnport minister is investigating further.

### **Brent**

| 100.56 | Barges 3.5 % | Sing 380cst | Rott 0.5% | Sing 0.5% | Sing Hi5 |
|--------|--------------|-------------|-----------|-----------|----------|
| Sep22  | 482.35       | 481.35      | 691.90    | 733.20    | 252      |
| Oct22  | 485.60       | 474.35      | 676.15    | 719.20    | 245      |
| Nov22  | 484.10       | 473.60      | 663.40    | 702.20    | 229      |
| Dec22  | 483.35       | 474.60      | 654.40    | 689.45    | 215      |
| Jan23  | 483.60       | 476.10      | 647.15    | 680.70    | 205      |
| Feb23  | 484.60       | 477.85      | 640.40    | 672.70    | 195      |
| Q4-22  | 484.35       | 474.20      | 664.65    | 703.60    | 229      |
| Q1-23  | 484.10       | 477.93      | 640.65    | 672.87    | 195      |
| Q2-23  | 482.02       | 482.52      | 624.57    | 653.53    | 171      |
| Q3-23  | 474.93       | 482.52      | 612.48    | 639.70    | 157      |
| CAL23  | 476.85       | 480.29      | 619.92    | 648.70    | 168      |





### Fuel Oil Market News

MOL has ordered six LNG-powered newbuilds, continuing the trend of freight firms turning to gas powered tonnage.

From October 3<sup>rd</sup>, Platts will exclude Russian origin product in its 3.5% European fuel oil assessments.

Bangladesh is expected to import 350,000 mt of HSFO in September, mostly due to demand from HSFO powered power plants in the private sector.

Opposingly, HSFO demand in Europe remains low.

Both low and high sulphur cracks are printing very wide markets this morning as any significant volume is yet to be traded.

|       | Rott GOFO | Sing GOFO | R FoGo  | S FoGO  | Rott Hi5 |
|-------|-----------|-----------|---------|---------|----------|
| Sep22 | 682.13    | 662.63    | -472.50 | -410.75 | 210      |
| Oct22 | 645.58    | 641.70    | -455.00 | -396.75 | 191      |
| Nov22 | 608.11    | 602.22    | -428.75 | -373.50 | 179      |
| Dec22 | 578.54    | 562.10    | -407.50 | -347.25 | 171      |
| Jan23 | 553.48    | 530.80    | -390.00 | -326.25 | 164      |
| Feb23 | 527.40    | 505.21    | -371.50 | -310.25 | 156      |
| Q4-22 | 610.75    | 601.95    | -430.50 | -372.50 | 180      |
| Q1-23 | 528.66    | 504.51    | -372.00 | -309.50 | 157      |
| Q2-23 | 482.77    | 442.93    | -340.25 | -272.00 | 143      |
| Q3-23 | 439.23    | 405.19    | -301.75 | -248.00 | 138      |
| CAL23 | 470.21    | 431.13    | -327.25 | -262.75 | 143      |
|       |           |           |         |         |          |

EMISSIONS | OIL | FERROUS | FREIGHT | AGRI | METALS | ENERGY | PHYSICAL FREIGHT |

# FIS

# **Fuel Oil Daily Morning Report**

London +44 20 7090 1134 - info@freightinvestor.com | Singapore +65 6535 5189 - info@freightinvestor.asia | Shanghai +86 21 63012568

## 26 August 2022

#### TIME SPREADS FUEL

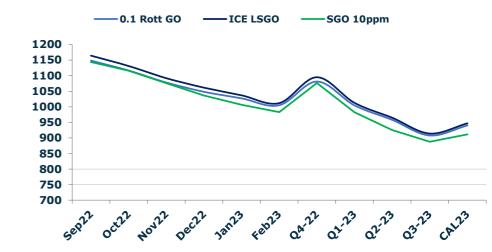
|             | Barges 3.5 | S 380 | Rott 0.5% | Sing 0.5% |
|-------------|------------|-------|-----------|-----------|
| Sep22/Oct22 | -3.25      | 7.00  | 15.75     | 14.00     |
| Oct22/Nov22 | 1.50       | 0.75  | 12.75     | 17.00     |
| Nov22/Dec22 | 0.75       | -1.00 | 9.00      | 12.75     |
| Dec22/Jan23 | -0.25      | -1.50 | 7.25      | 8.75      |
| Jan23/Feb23 | -1.00      | -1.75 | 6.75      | 8.00      |
|             |            |       |           |           |
| Q4-22/Q1-23 | 0.25       | -3.73 | 24.00     | 30.73     |
| Q1-23/Q2-23 | 2.08       | -4.58 | 16.08     | 19.33     |
| Q2-23/Q3-23 | 7.08       | 0.00  | 12.08     | 13.83     |
|             |            |       |           |           |
| CAL23/CAL24 | 21.50      | 13.00 | 52.6      | 33.41     |

### **GASOIL CURVES**

| _     |          |           |        |
|-------|----------|-----------|--------|
|       | Rott 0.1 | SGO 10ppm | ICE GO |
| Sep22 | 1148.5   | 1144.0    | 1164.5 |
| Oct22 | 1116.7   | 1116.0    | 1131.2 |
| Nov22 | 1078.2   | 1075.8    | 1092.2 |
| Dec22 | 1048.4   | 1036.7    | 1061.9 |
| Jan23 | 1027.1   | 1006.9    | 1037.1 |
| Feb23 | 1005.0   | 983.1     | 1012.0 |
| Q4-22 | 1081.1   | 1076.2    | 1095.1 |
| Q1-23 | 1004.8   | 982.4     | 1012.8 |
| Q2-23 | 958.1    | 925.5     | 964.8  |
| Q3-23 | 908.0    | 887.7     | 914.2  |
| CAL23 | 940.4    | 911.4     | 947.1  |

### **EW SPREAD**

|       | EW200  | EMO E0/ |
|-------|--------|---------|
|       | EW380  | EW0.5%  |
| Sep22 | -1.00  | 41.30   |
| Oct22 | -11.25 | 43.05   |
| Nov22 | -10.50 | 38.80   |
| Dec22 | -8.75  | 35.05   |
| Jan23 | -7.50  | 33.55   |
| Feb23 | -6.75  | 32.30   |
| Q4-22 | -10.15 | 38.95   |
| Q1-23 | -6.17  | 32.22   |
| Q2-23 | 0.50   | 28.97   |
| Q3-23 | 7.58   | 27.22   |
| CAL23 | 0.00   | 28.78   |



#### **Contact US:**

**Luke Longhurst** 

**Email:** lukel@freightinvestor.com **Mobile:** (+44) 7966 968761

Jessie Deng

Email: jessied@freightinvestor.com

Mobile: (+86) 13524516743

**Ricky Forman** 

Email: rickyf@freightinvestor.com

Mobile: (+44) 7868 708719

**Jarryd Smith** 

Email: jarryds@freightinvestor.com

Mobile: (+65) 8798 4987

Sam Twyford

Email: samt@freightinvestor.com

Mobile: (+44) 7729 118643

The information provided in this communication is not intended for retail clients. It is general in nature only and does not constitute advice or an offer to sell, or the solicitation of an offer to purchase any swap or other financial instruments, nor constitute any recommendation on our part. The information has been prepared without considering your investment objectives, financial situation, or knowledge and experience. This material is not a research report and is not intended as such. FIS is not responsible for any trading decisions taken based on this communication. Trading swaps and over-the-counter derivatives, exchange-traded derivatives, and options involve substantial risk and are not suitable for all investors. You are advised to perform an independent investigation to determine whether a transaction is suitable for you. No part of this material may be copied or duplicated in any form by any means or redistributed without our prior written consent. Freight Investor Services Ltd (FIS) is authorised and regulated by the Financial Conduct Authority (FRN: 211452) and is a member of the National Futures Association ("NFA"). Freight Investor Services PTE Ltd ('FIS PTE') is a private limited company, incorporated and registered in Singapore with company number 200603922G, and has subsidiary offices in India and Shanghai. Freight Investor Solutions DMCC ('FIS DMCC') is a private limited company, incorporated and registered in Dubai with company number DMCC1225. Further information about FIS including the location of its offices can be found on our website at freightinvestorservices.com