EMISSIONS | OIL | FERROUS | FREIGHT | AGRI | METALS | ENERGY | PHYSICAL FREIGHT

FIS Fuel Oil Daily Morning Report

London +44 20 7090 1134 - info@freightinvestor.com | Singapore +65 6535 5189 - info@freightinvestor.asia | Shanghai +86 21 63012568

12 September 2022

Oil and Energy Market News

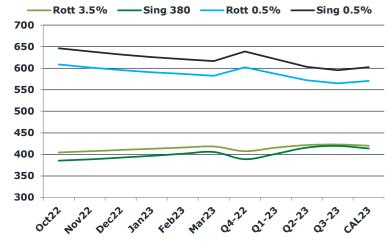
Europe's Central Bank have said that it will not be granting short-term finance to energy firms that are struggling with the rocketing prices. They are, however, prepared to provide liquidity to banks.

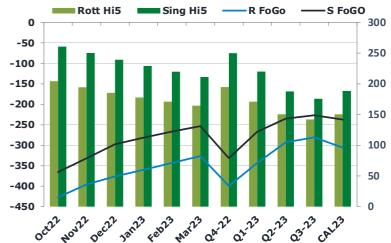
Putin and Chinese President Xi Jinping will be meeting for the first time since the invasion of Ukraine, following a statement from the Kremlin that "Russia-China relations of comprehensive partnership and strategic cooperation are developing progressively." This summit might deter China from joining other nations in a price cap on Russian oil.

Brent crude hiked at 0600 BST from \$91.40/bbl to \$92.14/bbl.

Brent

92.33	Barges 3.5 %	Sing 380cst	Rott 0.5%	Sing 0.5%	Sing Hi5
Oct22	404.60	385.60	608.75	646.20	261
Nov22	407.35	388.60	601.50	638.70	250
Dec22	410.35	392.60	595.50	631.70	239
Jan23	413.10	396.85	590.50	625.70	229
Feb23	415.85	401.60	586.50	620.95	219
Mar23	418.35	405.60	582.50	616.45	211
Q4-22	407.45	388.95	601.90	638.85	250
Q1-23	415.77	401.35	586.50	621.03	220
Q2-23	421.77	415.77	571.75	603.28	188
Q3-23	422.93	419.77	564.83	595.37	176
CAL23	420.08	413.75	570.40	602.16	188





Fuel Oil Market News

There's been barely any fuel oil market activity so far this morning as China winds down their Mid-Autumn Festival. Only a few kt of Marine 0.5% FOB Sing flat price has traded.

Low sulphur cracks are on wide markets in the Euro and Sing. Euro yet to trade this morning and Sing just now printing \$11.15/bbl, bid on, in the Oct22 but offered at \$11.95.

No colour on the spreads as of yet.

High sulphur barges crack trading down at -\$26.50/bbl.

	Rott GOFO	Sing GOFO	R FoGo	S FoGO	Rott Hi5
Oct22	631.28	625.78	-427.25	-365.25	204
Nov22	589.93	581.80	-395.75	-331.75	194
Dec22	560.78	536.83	-375.75	-297.75	185
Jan23	537.15	510.23	-359.75	-281.25	177
Feb23	513.83	486.11	-343.25	-266.75	171
Mar23	490.55	463.85	-326.50	-253.00	164
Q4-22	594.00	581.41	-399.50	-331.50	194
Q1-23	513.84	486.73	-343.00	-267.00	171
Q2-23	442.80	422.40	-292.75	-235.00	150
Q3-23	422.76	402.38	-280.75	-226.75	142
CAL23	455.87	425.32	-305.50	-237.00	150

EMISSIONS | OIL | FERROUS | FREIGHT | AGRI | METALS | ENERGY | PHYSICAL FREIGHT |

FIS

Fuel Oil Daily Morning Report

London +44 20 7090 1134 - info@freightinvestor.com | Singapore +65 6535 5189 - info@freightinvestor.asia | Shanghai +86 21 63012568

12 September 2022

TIME SPREADS FUEL

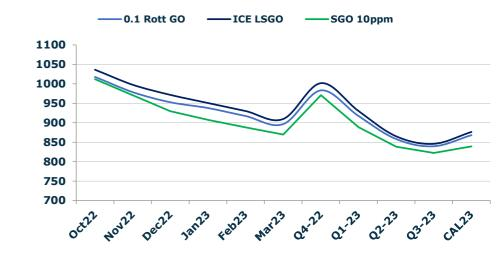
	Barges 3.5	S 380	Rott 0.5%	Sing 0.5%
Oct22/Nov22	-2.75	-3.00	7.25	7.50
Nov22/Dec22	-3.00	-4.00	6.00	7.00
Dec22/Jan23	-2.75	-4.25	5.00	6.00
Jan23/Feb23	-2.75	-4.75	4.00	4.75
Feb23/Mar23	-2.50	-4.00	4.00	4.50
Q4-22/Q1-23	-8.32	-12.40	15.40	17.82
Q1-23/Q2-23	-6.00	-14.42	14.75	17.75
Q2-23/Q3-23	-1.17	-4.00	6.92	7.92
CAL23/CAL24	7.25	-3.50	32.6	34.91

GASOIL CURVES

	Rott 0.1	SGO 10ppm	ICE GO
Oct22	1017.9	1011.4	1035.9
Nov22	978.8	970.4	997.3
Dec22	952.6	929.4	971.1
Jan23	937.8	907.1	950.3
Feb23	917.2	887.7	929.7
Mar23	896.4	869.5	908.9
Q4-22	983.1	970.4	1001.5
Q1-23	917.1	888.1	929.6
Q2-23	857.9	838.2	864.6
Q3-23	839.4	822.1	845.7
CAL23	868.1	839.1	875.9

EW SPREAD

	EW380	EW0.5%
Oct22	-19.00	37.45
Nov22	-18.75	37.20
Dec22	-17.75	36.20
Jan23	-16.25	35.20
Feb23	-14.25	34.45
Mar23	-12.75	33.95
Q4-22	-18.50	36.95
Q1-23	-14.42	34.53
Q2-23	-6.00	31.53
Q3-23	-3.17	30.53
CAL23	-6.25	31.76



Contact US:

Luke Longhurst

Email: lukel@freightinvestor.com Mobile: (+44) 7966 968761

Jessie Deng

Email: jessied@freightinvestor.com

Mobile: (+86) 13524516743

Ricky Forman

Email: rickyf@freightinvestor.com

Mobile: (+44) 7868 708719

Jarryd Smith

Email: jarryds@freightinvestor.com

Mobile: (+65) 8798 4987

Sam Twyford

 $\textbf{Email:} \ samt@freightinvestor.com$

Mobile: (+44) 7729 118643

The information provided in this communication is not intended for retail clients. It is general in nature only and does not constitute advice or an offer to sell, or the solicitation of an offer to purchase any swap or other financial instruments, nor constitute any recommendation on our part. The information has been prepared without considering your investment objectives, financial situation, or knowledge and experience. This material is not a research report and is not intended as such. FIS is not responsible for any trading decisions taken based on this communication. Trading swaps and over-the-counter derivatives, exchange-traded derivatives, and options involve substantial risk and are not suitable for all investors. You are advised to perform an independent investigation to determine whether a transaction is suitable for you. No part of this material may be copied or duplicated in any form by any means or redistributed without our prior written consent. Freight Investor Services Ltd (FIS) is authorised and regulated by the Financial Conduct Authority (FRN: 211452) and is a member of the National Futures Association ("NFA"). Freight Investor Services PTE Ltd ('FIS PTE') is a private limited company, incorporated and registered in Singapore with company number 200603922G, and has subsidiary offices in India and Shanghai. Freight Investor Solutions DMCC ('FIS DMCC') is a private limited company, incorporated and registered in Dubai with company number DMCC1225. Further information about FIS including the location of its offices can be found on our website at freightinvestorservices.com