EMISSIONS | OIL | FERROUS | FREIGHT | AGRI | METALS | ENERGY | PHYSICAL FREIGHT |

# FIS Fuel Oil Daily Morning Report

London +44 20 7090 1134 - info@freightinvestor.com | Singapore +65 6535 5189 - info@freightinvestor.asia | Shanghai +86 21 63012568

### **16 September 2022**

### Oil and Energy Market News

Russia have said that their exports of natural gas to the EU will drop by 33% this year.

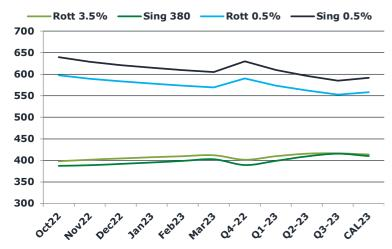
Brazil is in talks to boost diesel deliveries from Russia – joining the list of non-Western countries that seem to be capitalising on discounted Russian oil products.

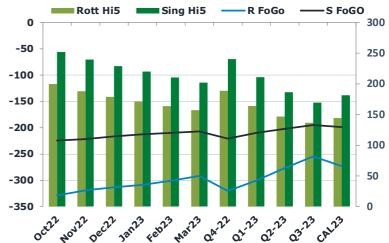
Germany warns of severe gas shortages in an upcoming cold winter. Whilst the EU has achieved its 80% gas storage use target two months ahead of November 1, the gas in storage covers only 20%-25% of annual consumption in the bloc.

Brent crude futures in the front month is trading just short of 50 cents up from settlement at \$91.30/bbl

### **Brent**

91.34	Barges 3.5 %	Sing 380cst	Rott 0.5%	Sing 0.5%	Sing Hi5
Oct22	398.10	387.35	597.50	639.10	252
Nov22	401.60	388.85	589.25	628.35	240
Dec22	404.60	391.85	583.25	620.60	229
Jan23	407.35	395.10	578.00	614.85	220
Feb23	409.85	398.85	573.50	609.10	210
Mar23	412.10	402.60	569.25	604.35	202
Q4-22	401.45	389.35	590.00	629.35	240
Q1-23	409.77	398.85	573.58	609.43	211
Q2-23	415.52	409.35	562.08	595.68	186
Q3-23	416.43	415.52	552.75	584.68	169
CAL23	413.83	410.06	558.17	591.18	181





### Fuel Oil Market News

Volume being traded in the 380cst Sing spreads this morning with the Nov22/Jan23 last printing -\$6.00/mt in 30kt OTC.

The Oct22/Nov22 Sing 0.5% spread has come off 50 cents from settlement, trading \$10.75/mt.

The rise in demand in the HSFO market might be down to the increase in the use of scrubbers on freight ships. However, this has been met with a surge in the off-spec claims with 38% of claims seen by Crockett so far this year being to do with sulphur content.

,					
	Rott GOFO	Sing GOFO	R FoGo	S FoGO	Rott Hi5
Oct22	528.13	475.88	-328.75	-224.25	199
Nov22	506.40	460.97	-318.75	-221.50	188
Dec22	491.89	444.93	-313.25	-216.25	179
Jan23	479.19	432.37	-308.50	-212.50	171
Feb23	464.40	420.05	-300.75	-209.75	164
Mar23	448.76	408.85	-291.50	-207.00	157
Q4-22	508.80	460.70	-320.25	-220.75	189
Q1-23	464.12	420.42	-300.25	-209.75	164
Q2-23	423.44	388.69	-276.75	-202.25	147
Q3-23	390.92	364.02	-254.50	-194.75	136
CAL23	417.23	379.82	-273.00	-198.75	144

EMISSIONS | OIL | FERROUS | FREIGHT | AGRI | METALS | ENERGY | PHYSICAL FREIGHT |

# FIS

## **Fuel Oil Daily Morning Report**

London +44 20 7090 1134 - info@freightinvestor.com | Singapore +65 6535 5189 - info@freightinvestor.asia | Shanghai +86 21 63012568

## 16 September 2022

### **TIME SPREADS FUEL**

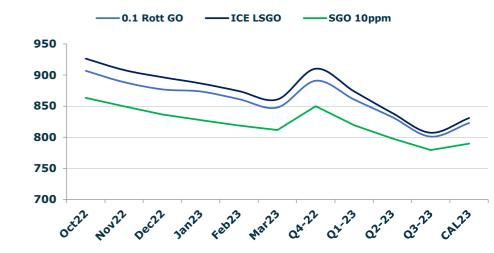
	Barges 3.5	S 380	Rott 0.5%	Sing 0.5%
Oct22/Nov22	-3.50	-1.50	8.25	10.75
Nov22/Dec22	-3.00	-3.00	6.00	7.75
Dec22/Jan23	-2.75	-3.25	5.25	5.75
Jan23/Feb23	-2.50	-3.75	4.50	5.75
Feb23/Mar23	-2.25	-3.75	4.25	4.75
Q4-22/Q1-23	-8.32	-9.50	16.42	19.92
Q1-23/Q2-23	-5.75	-10.50	11.50	13.75
Q2-23/Q3-23	-0.92	-6.17	9.33	11.00
CAL23/CAL24	7.75	-2.50	27.1	28.63
EW CDDE AD	<u> </u>			

### **GASOIL CURVES**

	Rott 0.1	SGO 10ppm	ICE GO
Oct22	906.7	863.2	926.2
Nov22	888.5	849.8	908.0
Dec22	877.0	836.8	896.5
Jan23	873.5	827.5	886.5
Feb23	861.3	818.9	874.3
Mar23	847.9	811.4	860.9
Q4-22	890.8	850.0	910.3
Q1-23	860.9	819.3	873.9
Q2-23	832.1	798.0	839.0
Q3-23	801.0	779.5	807.3
CAL23	823.1	789.9	831.1

#### **EW SPREAD**

	EW380	EW0.5%
Oct22	-10.75	41.60
Nov22	-12.75	39.10
Dec22	-12.75	37.35
Jan23	-12.25	36.85
Feb23	-11.00	35.60
Mar23	-9.50	35.10
Q4-22	-12.10	39.35
Q1-23	-10.92	35.85
Q2-23	-6.17	33.60
Q3-23	-0.92	31.93
CAL23	-5.25	33.02



### **Contact US:**

Luke Longhurst

Email: lukel@freightinvestor.com Mobile: (+44) 7966 968761

Jessie Deng

Email: jessied@freightinvestor.com Mobile: (+86) 13524516743 **Ricky Forman** 

Email: rickyf@freightinvestor.com

Mobile: (+44) 7868 708719

**Jarryd Smith** 

Email: jarryds@freightinvestor.com

Mobile: (+65) 8798 4987

Sam Twyford

Email: samt@freightinvestor.com

Mobile: (+44) 7729 118643

The information provided in this communication is not intended for retail clients. It is general in nature only and does not constitute advice or an offer to sell, or the solicitation of an offer to purchase any swap or other financial instruments, nor constitute any recommendation on our part. The information has been prepared without considering your investment objectives, financial situation, or knowledge and experience. This material is not a research report and is not intended as such. FIS is not responsible for any trading decisions taken based on this communication. Trading swaps and over-the-counter derivatives, exchange-traded derivatives, and options involve substantial risk and are not suitable for all investors. You are advised to perform an independent investigation to determine whether a transaction is suitable for you. No part of this material may be copied or duplicated in any form by any means or redistributed without our prior written consent. Freight Investor Services Ltd (FIS) is authorised and regulated by the Financial Conduct Authority (FRN: 211452) and is a member of the National Futures Association ("NFA"). Freight Investor Services PTE Ltd ('FIS PTE') is a private limited company, incorporated and registered in Singapore with company number 200603922G, and has subsidiary offices in India and Shanghai. Freight Investor Solutions DMCC ('FIS DMCC') is a private limited company, incorporated and registered in Dubai with company number DMCC1225. Further information about FIS including the location of its offices can be found on our website at freightinvestorservices.com