| EMISSIONS | <mark>OIL</mark> | FERROUS | FREIGHT | AGRI | METALS | ENERGY | PHYSICAL FREIGHT |

IS Fuel Oil Daily Morning Report

London +44 20 7090 1134 - info@freightinvestor.com | Singapore +65 6535 5189 - info@freightinvestor.asia | Shanghai +86 21 63012568

22 September 2022

Brent

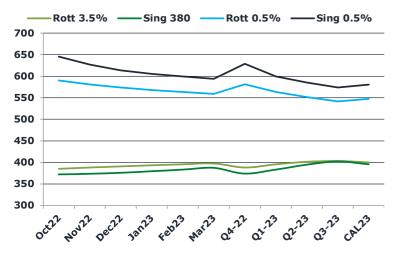
Oil and Energy Market News

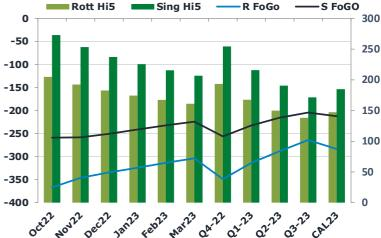
Crude oil reserves in China are falling at a rate of 1 million bpd over the last three weeks, signalling that the country is gearing up for mass exportations of fuel. Furthermore, the nation has set quotas for its refineries in a bid to fix the recent poor economic outlook.

UAE's ADNOC has undergone early stage talks to acquire the commodities trading house, Gunvor.

Imports of Russian crude oil to China exploded in August, jumping just shy of 30% on the year. China is Russia's largest oil buyer.

Bront					
89.76	Barges 3.5 %	Sing 380cst	Rott 0.5%	Sing 0.5%	Sing Hi5
Oct22	385.30	372.30	590.10	645.30	273
Nov22	388.05	373.55	580.60	626.80	253
Dec22	390.80	376.05	573.60	613.30	237
Jan23	393.30	379.55	567.85	605.05	226
Feb23	395.55	383.30	563.10	599.05	216
Mar23	397.55	387.30	558.85	594.05	207
Q4-22	388.05	373.95	581.45	628.45	255
Q1-23	395.47	383.38	563.27	599.38	216
Q2-23	401.38	394.80	551.35	585.38	191
Q3-23	403.30	402.22	541.60	573.88	172
CAL23	400.01	395.74	547.20	580.51	185





Fuel Oil Market News

A slow start to the UK fuel oil session. Sing 0.5% crack is trading in volume at 50 cents higher than yesterday's settlement – last printing \$13.00/bbl in the front month.

The 380cst Oct22/Nov22 has been trading fairly actively this morning at -\$1.00/mt.

The very low sulfur fuel oil market remains well supplied across Northwest Europe amid collapsing gasoil cracks, implying more vacuum gasoil and low sulfur straight run fuel oil are available for 0.5% sulphur blending.

	Rott GOFO	Sing GOFO	R FoGo	S FoGO	Rott Hi5
Oct22	571.76	531.76	-367.00	-258.75	205
Nov22	538.87	511.14	-346.25	-258.00	193
Dec22	516.69	487.78	-334.00	-250.50	183
Jan23	498.91	466.40	-324.25	-241.00	175
Feb23	480.83	447.75	-313.25	-232.00	168
Mar23	464.72	430.71	-303.50	-224.00	161
Q4-22	542.45	510.37	-349.00	-255.75	193
Q1-23	481.48	448.28	-313.75	-232.25	168
Q2-23	437.97	405.95	-288.00	-215.25	150
Q3-23	402.28	375.94	-264.00	-204.25	138
CAL23	430.59	397.07	-283.50	-212.25	147

| EMISSIONS | <mark>OIL</mark> | FERROUS | FREIGHT | AGRI | METALS | ENERGY | PHYSICAL FREIGHT |

IS Fuel Oil Daily Morning Report

London +44 20 7090 1134 - info@freightinvestor.com | Singapore +65 6535 5189 - info@freightinvestor.asia | Shanghai +86 21 63012568

22 September 2022

TIME SPREADS FUEL

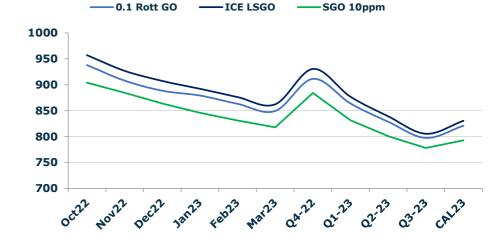
	Barges 3.5	S 380	Rott 0.5%	Sing 0.5%
Oct22/Nov22	-2.75	-1.25	9.50	18.50
Nov22/Dec22	-2.75	-2.50	7.00	13.50
Dec22/Jan23	-2.50	-3.50	5.75	8.25
Jan23/Feb23	-2.25	-3.75	4.75	6.00
Feb23/Mar23	-2.00	-4.00	4.25	5.00
Q4-22/Q1-23	-7.42	-9.43	18.18	29.07
Q1-23/Q2-23	-5.92	-11.42	11.92	14.00
Q2-23/Q3-23	-1.92	-7.42	9.75	11.50
CAL23/CAL24	7.75	-3.00	29.9	31.77

GASOIL CURVES

	Rott 0.1	SGO 10ppm	ICE GO
Oct22	938.1	904.1	957.1
Nov22	907.9	884.7	926.9
Dec22	888.5	863.8	907.5
Jan23	879.2	845.9	892.2
Feb23	863.4	831.0	876.4
Mar23	849.3	818.0	862.3
Q4-22	911.5	884.3	930.5
Q1-23	864.0	831.7	877.0
Q2-23	828.9	800.8	839.4
Q3-23	797.6	778.2	805.6
CAL23	821.0	792.8	830.6

EW SPREAD

	EW380	EW0.5%
Oct22	-13.00	55.20
Nov22	-14.50	46.20
Dec22	-14.75	39.70
Jan23	-13.75	37.20
Feb23	-12.25	35.95
Mar23	-10.25	35.20
Q4-22	-14.10	47.00
Q1-23	-12.08	36.12
Q2-23	-6.58	34.03
Q3-23	-1.08	32.28
CAL23	-7.25	33.30



Contact US:

Luke Longhurst

Email: lukel@freightinvestor.com Mobile: (+44) 7966 968761

Jessie Deng

Email: jessied@freightinvestor.com Mobile: (+86) 13524516743

Ricky Forman Email: rickyf@freightinvestor.com

Mobile: (+44) 7868 708719

Jarryd Smith

Email: jarryds@freightinvestor.com Mobile: (+65) 8798 4987

Sam Twyford Email: samt@freightinvestor.com Mobile: (+44) 7729 118643

The information provided in this communication is not intended for retail clients. It is general in nature only and does not constitute advice or an offer to sell, or the solicitation of an offer to purchase any swap or other financial instruments, nor constitute any recommendation on our part. The information has been prepared without considering your investment objectives, financial situation, or knowledge and experience. This material is not a research report and is not intended as such. FIS is not responsible for any trading decisions taken based on this communication. Trading swaps and over-the-counter derivatives, exchange-traded derivatives, and options involve substantial risk and are not suitable for all investors. You are advised to perform an independent investigation to determine whether a transaction is suitable for you. No part of this material may be copied or duplicated in any form by any means or redistributed without our prior written consent. Freight Investor Services Ltd (FIS) is authorised and regulated by the Financial Conduct Authority (FRN: 211452) and is a member of the National Futures Association ("NFA"). Freight Investor Services PTE Ltd ('FIS PTE') is a private limited company, incorporated and registered in Singapore with company number 200603922G, and has subsidiary offices in India and Shanghai. Freight Investor Solutions DMCC ('FIS DMCC') is a private limited company, incorporated and registered in Dubai with company number DMCC1225. Further information about FIS including the location of its offices can be found on our website at freightinvestorservices.com