EMISSIONS | OIL | FERROUS | FREIGHT | AGRI | METALS | ENERGY | PHYSICAL FREIGHT |

# FIS Fuel Oil Daily Evening Report

London +44 20 7090 1134 - info@freightinvestor.com | Singapore +65 6535 5189 - info@freightinvestor.asia | Shanghai +86 21 63012568

### **04 October 2022**

### Oil and Energy Market News

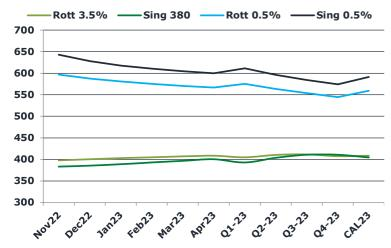
The world's biggest oil company, ARAMCO, warns that spare capacity for oil is running very low and have said that once China ends its Covid Zero strategy, there won't be any spare capacity left.

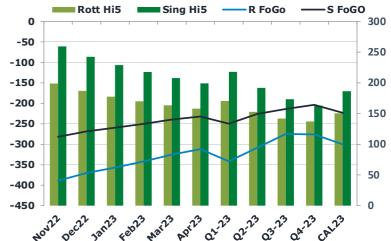
News of OPEC considering a cut to the production quota of a whopping 2 million barrels per day came this afternoon just before the crude trading window and instantly threw the Brent crude futures price up over \$2/bbl as the market saw a massive buy up.

The CEO of power giant Shell calls on the government for smart taxing on oil firms and the wealthy to protect vulnerable consumers.

### **Brent**

91.98	Barges 3.5 %	Sing 380cst	Rott 0.5%	Sing 0.5%	Sing Hi5
Nov22	397.70	383.45	596.75	642.80	259
Dec22	400.45	385.45	587.50	627.80	242
Jan23	402.95	388.95	580.75	617.80	229
Feb23	404.95	392.95	575.00	610.55	218
Mar23	406.95	396.70	570.50	604.55	208
Apr23	408.70	400.45	566.75	599.80	199
Q1-23	404.95	392.85	575.40	610.95	218
Q2-23	410.37	403.87	563.33	595.80	192
Q3-23	411.70	410.87	553.58	584.13	173
Q4-23	407.45	410.78	544.50	573.97	163
CAL23	408.62	404.60	559.21	591.22	187





### Fuel Oil Market News

The High sulphur EW climbed a dramatic \$8.50 in the front month in today's trading, dropping slightly before close to finish at -\$14.00/mt.

Higher crude prices saw the 3.5% Rotterdam barges crack fall almost \$1 from yesterday's settlement to close at - \$27.35/bbl for Nov22.

After some steady trading in the low sulphur spreads yesterday, the Nov22/Dec22 climbed this afternoon with the Sing 0.5% pegged at \$15.00/mt, up \$1.50 from settlement.

	Rott GOFO	Sing GOFO	R FoGo	S FoGO	Rott Hi5
N. 00		, in the second			
Nov22	587.88	541.13	-388.75	-281.75	199
Dec22	557.09	510.82	-370.00	-268.50	187
Jan23	534.63	488.32	-356.75	-259.50	178
Feb23	512.28	467.56	-342.25	-250.00	170
Mar23	488.75	447.42	-325.25	-239.50	164
Apr23	469.73	431.38	-311.75	-232.00	158
Q1-23	511.90	467.63	-341.50	-249.50	170
Q2-23	461.11	417.78	-308.25	-225.75	153
Q3-23	416.72	386.94	-274.75	-213.75	142
Q4-23	413.11	367.03	-276.00	-203.75	137
CAL23	450.71	409.88	-300.00	-223.25	151

EMISSIONS | OIL | FERROUS | FREIGHT | AGRI | METALS | ENERGY | PHYSICAL FREIGHT |

## **Fuel Oil Daily Evening Report**

London +44 20 7090 1134 - info@freightinvestor.com | Singapore +65 6535 5189 - info@freightinvestor.asia | Shanghai +86 21 63012568

### **04 October 2022**

### **TIME SPREADS FUEL**

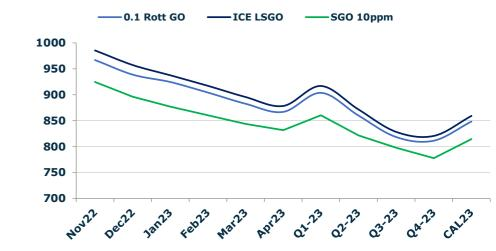
	Barges 3.5	S 380	Rott 0.5%	Sing 0.5%
Nov22/Dec22	-2.75	-2.00	9.25	15.00
Dec22/Jan23	-2.50	-3.50	6.75	10.00
Jan23/Feb23	-2.00	-4.00	5.75	7.25
Feb23/Mar23	-2.00	-3.75	4.50	6.00
Mar23/Apr23	-1.75	-3.75	3.75	4.75
Q1-23/Q2-23	-5.42	-11.02	12.07	15.15
Q2-23/Q3-23	-1.33	-7.00	9.75	11.67
Q3-23/Q4-23	4.25	0.08	9.08	10.17
CAL23/CAL24	10.75	-3.25	33.8	35.87

### **GASOIL CURVES**

	Rott 0.1	SGO 10ppm	ICE GO
Nov22	967.1	924.6	985.6
Dec22	939.0	896.3	957.5
Jan23	924.6	877.3	937.6
Feb23	904.2	860.5	917.2
Mar23	882.7	844.1	895.7
Apr23	866.9	831.8	878.4
Q1-23	903.9	860.5	916.9
Q2-23	860.0	821.6	871.5
Q3-23	818.4	797.8	828.4
Q4-23	811.6	777.8	820.6
CAL23	848.4	814.5	859.3

### **EW SPREAD**

	EW380	EW0.5%
Nov22	-14.25	46.05
Dec22	-15.00	40.30
Jan23	-14.00	37.05
Feb23	-12.00	35.55
Mar23	-10.25	34.05
Apr23	-8.25	33.05
Q1-23	-12.10	35.55
Q2-23	-6.50	32.47
Q3-23	-0.83	30.55
Q4-23	3.33	29.47
CAL23	-7.25	32.01



### **Contact US:**

**Luke Longhurst** 

Email: lukel@freightinvestor.com Mobile: (+44) 7966 968761

Jessie Deng

Email: jessied@freightinvestor.com Mobile: (+86) 13524516743

**Ricky Forman** 

Email: rickyf@freightinvestor.com

Mobile: (+44) 7868 708719

**Jarryd Smith** 

Email: jarryds@freightinvestor.com

Mobile: (+65) 8798 4987

Sam Twyford

Email: samt@freightinvestor.com

Mobile: (+44) 7729 118643

The information provided in this communication is not intended for retail clients. It is general in nature only and does not constitute advice or an offer to sell, or the solicitation of an offer to purchase any swap or other financial instruments, nor constitute any recommendation on our part. The information has been prepared without considering your investment objectives, financial situation, or knowledge and experience. This material is not a research report and is not intended as such. FIS is not responsible for any trading decisions taken based on this communication. Trading swaps and over-the-counter derivatives, exchange-traded derivatives, and options involve substantial risk and are not suitable for all investors. You are advised to perform an independent investigation to determine whether a transaction is suitable for you. No part of this material may be copied or duplicated in any form by any means or redistributed without our prior written consent. Freight Investor Services Ltd (FIS) is authorised and regulated by the Financial Conduct Authority (FRN: 211452) and is a member of the National Futures Association ("NFA"). Freight Investor Services PTE Ltd ('FIS PTE') is a private limited company, incorporated and registered in Singapore with company number 200603922G, and has subsidiary offices in India and Shanghai. Freight Investor Solutions DMCC ('FIS DMCC') is a private limited company, incorporated and registered in Dubai with company number DMCC1225. Further information about FIS including the location of its offices can be found on our website at freightinvestorservices.com