EMISSIONS | OIL | FERROUS | FREIGHT | AGRI | METALS | ENERGY | PHYSICAL FREIGHT |

# FIS Fuel Oil Daily Morning Report

London +44 20 7090 1134 - info@freightinvestor.com | Singapore +65 6535 5189 - info@freightinvestor.asia | Shanghai +86 21 63012568

# 17 October 2022

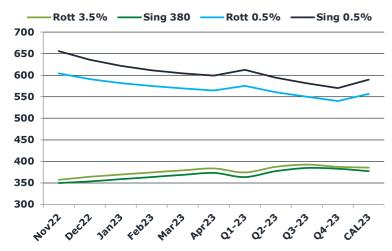
## **Oil and Energy Market News**

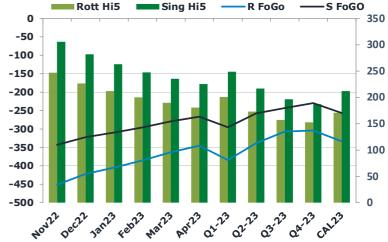
Iran has started refining some of its crude oil at the El Palito refinery in Venezuela at a rate of 100,000 barrels per day. An Iranian news agency cited that Tehran would pursue more overseas refinery projects in other countries as well.

Another drone sighting over a gas processing plant in southwestern Norway has been reported to Norwegian police. An expert on drones told sources that "the drone was too large for hobby use". After multiple recent drone sightings and the explosions in the Nord Stream pipelines, security of energy facilities in northwest Europe is of worry.

### **Brent**

92.40	Barges 3.5 %	Sing 380cst	Rott 0.5%	Sing 0.5%	Sing Hi5
Nov22	357.30	349.80	604.30	655.75	306
Dec22	364.30	353.80	590.80	635.75	282
Jan23	369.55	358.80	581.80	621.75	263
Feb23	374.55	363.80	574.80	611.50	248
Mar23	379.30	368.80	569.30	604.25	235
Apr23	383.80	373.30	564.55	598.75	225
Q1-23	374.45	363.80	575.30	612.50	249
Q2-23	387.55	377.38	560.63	594.08	217
Q3-23	392.55	384.72	549.88	581.33	197
Q4-23	387.47	383.05	540.13	570.08	187
CAL23	385.51	377.24	556.49	589.50	212





## Fuel Oil Market News

We've seen a quiet start to the fuel oil markets this morning. 380cst Sing spreads are trading actively in the Nov22/Dec22 and Dec22/Jan23 contracts, both down 50 cents from settlement at -\$4.00/mt and

- -\$5.00/mt, respectively. The 380 spreads remain in contango.
- 3.5% Rotterdam barges crack trading down 35 cents from Friday's settlement, last printing
- -\$34.60/bbl for Nov22.

	Rott GOFO	Sing GOFO	R FoGo	S FoGO	Rott Hi5
Nov22	698.16	648.91	-451.25	-343.00	247
Dec22	648.49	604.31	-422.00	-322.25	227
Jan23	617.20	572.49	-405.00	-309.50	212
Feb23	585.16	543.65	-385.00	-296.00	200
Mar23	553.33	514.81	-363.25	-279.25	190
Apr23	525.98	492.05	-345.25	-266.50	181
Q1-23	585.25	543.61	-384.50	-295.00	201
Q2-23	511.61	474.44	-338.50	-257.75	173
Q3-23	464.38	439.79	-307.00	-243.25	157
Q4-23	456.38	416.62	-303.75	-229.50	153
CAL23	504.40	468.62	-333.50	-256.25	171
	·				

EMISSIONS | OIL | FERROUS | FREIGHT | AGRI | METALS | ENERGY | PHYSICAL FREIGHT |

# FIS

# **Fuel Oil Daily Morning Report**

London +44 20 7090 1134 - info@freightinvestor.com | Singapore +65 6535 5189 - info@freightinvestor.asia | Shanghai +86 21 63012568

## 17 October 2022

#### **TIME SPREADS FUEL**

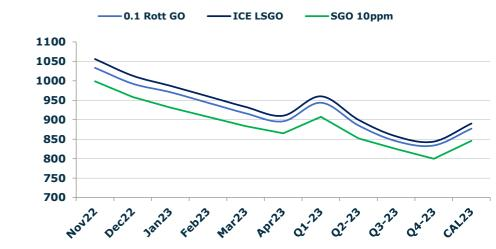
	Barges 3.5	S 380	Rott 0.5%	Sing 0.5%
Nov22/Dec22	-7.00	-4.00	13.50	20.00
Dec22/Jan23	-5.25	-5.00	9.00	14.00
Jan23/Feb23	-5.00	-5.00	7.00	10.25
Feb23/Mar23	-4.75	-5.00	5.50	7.25
Mar23/Apr23	-4.50	-4.50	4.75	5.50
Q1-23/Q2-23	-13.10	-13.58	14.67	18.42
Q2-23/Q3-23	-5.00	-7.33	10.75	12.75
Q3-23/Q4-23	5.08	1.67	9.75	11.25
CAL23/CAL24	2.50	-3.25	38.5	39.51

### **GASOIL CURVES**

	Rott 0.1	SGO 10ppm	ICE GO
Nov22	1033.5	998.7	1055.5
Dec22	992.8	958.1	1012.8
Jan23	970.8	931.3	986.8
Feb23	943.7	907.4	959.7
Mar23	916.6	883.6	932.6
Apr23	895.8	865.4	909.8
Q1-23	943.7	907.4	959.7
Q2-23	885.2	851.8	899.2
Q3-23	844.9	824.5	856.9
Q4-23	833.9	799.7	843.9
CAL23	876.9	845.9	889.9

### **EW SPREAD**

	EW380	EW0.5%
Nov22	-7.50	51.45
Dec22	-10.50	44.95
Jan23	-10.75	39.95
Feb23	-10.75	36.70
Mar23	-10.50	34.95
Apr23	-10.50	34.20
Q1-23	-10.65	37.20
Q2-23	-10.17	33.45
Q3-23	-7.83	31.45
Q4-23	-4.42	29.95
CAL23	-8.00	33.01



### **Contact US:**

Luke Longhurst

Email: lukel@freightinvestor.com Mobile: (+44) 7966 968761

Jessie Deng

**Email:** jessied@freightinvestor.com **Mobile:** (+86) 13524516743

**Ricky Forman** 

Email: rickyf@freightinvestor.com

Mobile: (+44) 7868 708719

**Jarryd Smith** 

Email: jarryds@freightinvestor.com

Mobile: (+65) 8798 4987

Sam Twyford

Email: samt@freightinvestor.com

Mobile: (+44) 7729 118643

The information provided in this communication is not intended for retail clients. It is general in nature only and does not constitute advice or an offer to sell, or the solicitation of an offer to purchase any swap or other financial instruments, nor constitute any recommendation on our part. The information has been prepared without considering your investment objectives, financial situation, or knowledge and experience. This material is not a research report and is not intended as such. FIS is not responsible for any trading decisions taken based on this communication. Trading swaps and over-the-counter derivatives, exchange-traded derivatives, and options involve substantial risk and are not suitable for all investors. You are advised to perform an independent investigation to determine whether a transaction is suitable for you. No part of this material may be copied or duplicated in any form by any means or redistributed without our prior written consent. Freight Investor Services Ltd (FIS) is authorised and regulated by the Financial Conduct Authority (FRN: 211452) and is a member of the National Futures Association ("NFA"). Freight Investor Services PTE Ltd ('FIS PTE') is a private limited company, incorporated and registered in Singapore with company number 200603922G, and has subsidiary offices in India and Shanghai. Freight Investor Solutions DMCC ('FIS DMCC') is a private limited company, incorporated and registered in Dubai with company number DMCC1225. Further information about FIS including the location of its offices can be found on our website at freightinvestorservices.com