# IS Fuel Oil Daily Morning Report

London +44 20 7090 1134 - info@freightinvestor.com | Singapore +65 6535 5189 - info@freightinvestor.asia | Shanghai +86 21 63012568

### 20 October 2022

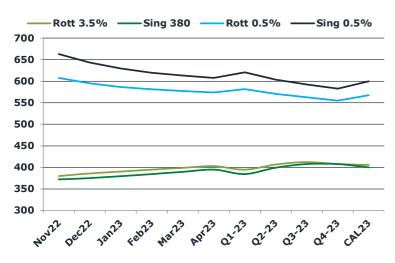
**Brent** 

#### **Oil and Energy Market News**

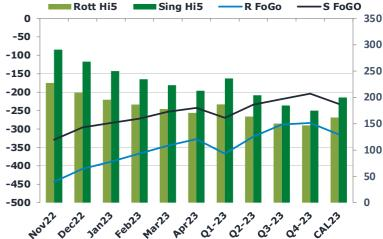
Joe Biden has officially announced the release of 15 million barrels of crude oil from the US Strategic Petroleum Reserve in a bid to counter OPEC+ production cuts and prevent prices at the pump becoming too high for consumers ahead of next month's midterm elections.

With energy infrastructure security alerts already at a high in Europe, even more drones have been spotted over Norwegian Oil facilities. Authorities suspect Russian involvement.

Brent crude futures strengthened yesterday evening and continue to climb in this morning's trading, printing around the \$93.50/bbl in the front month – up over \$1 cents from last night's settlement.



93.39	Barges 3.5 %	Sing 380cst	Rott 0.5%	Sing 0.5%	Sing Hi5
Nov22	380.05	372.05	607.70	662.95	291
Dec22	386.05	375.30	594.95	643.20	268
Jan23	390.55	379.55	586.20	629.70	250
Feb23	394.80	384.55	581.20	619.20	235
Mar23	399.05	389.80	577.20	612.95	223
Apr23	403.05	394.80	573.70	607.45	213
Q1-23	394.80	384.65	581.55	620.60	236
Q2-23	406.80	399.38	570.53	603.45	204
Q3-23	412.30	407.72	562.45	592.28	185
Q4-23	407.88	407.80	554.95	582.70	175
CAL23	405.45	399.88	567.37	599.76	200



#### **Fuel Oil Market News**

Sing 0.5% crack trading up 50 cents on the day already at \$13.20/bbl for Nov22. There's been no colour yet on the Euro 0.5% crack but I peg rough value at \$4.30/bbl in the Nov22 to line up the Dec22 low sulphur EW that traded on screen at \$48/mt.

High sulphur Euro crack trading down 65 cents from Wednesday's close. Last printing on screen at -\$31.50/bbl in the front month.

	Rott GOFO	Sing GOFO	R FoGo	S FoGO	Rott Hi5
Nov22	670.87	619.87	-443.25	-329.00	228
Dec22	617.09	563.72	-408.25	-295.75	209
Jan23	584.33	533.77	-388.75	-283.50	196
Feb23	553.24	506.42	-366.75	-271.75	186
Mar23	523.50	476.58	-345.25	-253.50	178
Apr23	498.31	455.57	-327.75	-243.00	171
Q1-23	553.70	505.63	-367.00	-269.75	187
Q2-23	484.69	437.95	-321.00	-234.00	164
Q3-23	437.81	403.29	-287.75	-218.75	150
Q4-23	430.65	379.24	-283.50	-204.25	147
CAL23	476.71	431.52	-314.75	-231.75	162

| EMISSIONS | <mark>OIL</mark> | FERROUS | FREIGHT | AGRI | METALS | ENERGY | PHYSICAL FREIGHT |

## S Fuel Oil Daily Morning Report

London +44 20 7090 1134 - info@freightinvestor.com | Singapore +65 6535 5189 - info@freightinvestor.asia | Shanghai +86 21 63012568

### 20 October 2022

#### TIME SPREADS FUEL

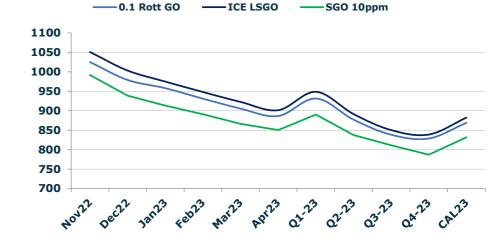
	Barges 3.5	S 380	Rott 0.5%	Sing 0.5%
Nov22/Dec22	-6.00	-3.25	12.75	19.75
Dec22/Jan23	-4.50	-4.25	8.75	13.50
Jan23/Feb23	-4.25	-5.00	5.00	10.50
Feb23/Mar23	-4.25	-5.25	4.00	6.25
Mar23/Apr23	-4.00	-5.00	3.50	5.50
Q1-23/Q2-23	-12.00	-14.73	11.02	17.15
Q2-23/Q3-23	-5.50	-8.33	8.08	11.17
Q3-23/Q4-23	4.42	-0.08	7.50	9.58
CAL23/CAL24	5.00	-3.00	26.9	47.38

#### **GASOIL CURVES**

	Rott 0.1	SGO 10ppm	ICE GO
Nov22	1024.9	991.9	1050.9
Dec22	979.1	939.0	1003.1
Jan23	957.9	913.3	974.9
Feb23	931.0	891.0	948.0
Mar23	905.6	866.4	922.6
Apr23	886.4	850.4	901.4
Q1-23	931.5	890.3	948.5
Q2-23	877.2	837.3	891.5
Q3-23	838.1	811.0	850.1
Q4-23	828.5	787.0	838.5
CAL23	868.8	831.4	882.2

#### **EW SPREAD**

	EW380	EW0.5%
Nov22	-8.00	55.25
Dec22	-10.75	48.25
Jan23	-11.00	43.50
Feb23	-10.25	38.00
Mar23	-9.25	35.75
Apr23	-8.25	33.75
Q1-23	-10.15	39.05
Q2-23	-7.42	32.92
Q3-23	-4.58	29.83
Q4-23	-0.08	27.75
CAL23	-6.00	32.40



#### **Contact US:**

Luke Longhurst

Email: lukel@freightinvestor.com Mobile: (+44) 7966 968761

Jessie Deng

Email: jessied@freightinvestor.com Mobile: (+86) 13524516743

#### Email: rickyf@freightinvestor.com Mobile: (+44) 7868 708719

**Jarryd Smith** 

**Ricky Forman** 

Email: jarryds@freightinvestor.com Mobile: (+65) 8798 4987 Sam Twyford Email: samt@freightinvestor.com Mobile: (+44) 7729 118643

The information provided in this communication is not intended for retail clients. It is general in nature only and does not constitute advice or an offer to sell, or the solicitation of an offer to purchase any swap or other financial instruments, nor constitute any recommendation on our part. The information has been prepared without considering your investment objectives, financial situation, or knowledge and experience. This material is not a research report and is not intended as such. FIS is not responsible for any trading decisions taken based on this communication. Trading swaps and over-the-counter derivatives, exchange-traded derivatives, and options involve substantial risk and are not suitable for all investors. You are advised to perform an independent investigation to determine whether a transaction is suitable for you. No part of this material may be copied or duplicated in any form by any means or redistributed without our prior written consent. Freight Investor Services Ltd (FIS) is authorised and regulated by the Financial Conduct Authority (FRN: 211452) and is a member of the National Futures Association ("NFA"). Freight Investor Services PTE Ltd ('FIS PTE') is a private limited company, incorporated and registered in Singapore with company number 200603922G, and has subsidiary offices in India and Shanghai. Freight Investor Solutions DMCC ('FIS DMCC') is a private limited company, incorporated and registered in Dubai with company number DMCC1225. Further information about FIS including the location of its offices can be found on our website at freightinvestorservices.com