EMISSIONS | OIL | FERROUS | FREIGHT | AGRI | METALS | ENERGY | PHYSICAL FREIGHT |

# FIS

# **Fuel Oil Daily Morning Report**

London +44 20 7090 1134 - info@freightinvestor.com | Singapore +65 6535 5189 - info@freightinvestor.asia | Shanghai +86 21 63012568

## **04 November 2022**

# **Oil and Energy Market News**

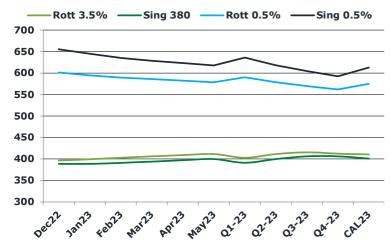
G7 members have agreed to set a fixed price on Russian oil exports opposed to a price set as a discount to a benchmark such as Brent crude. According to the G7, "This will increase market stability and simplify compliance to minimize the burden on market participants." The price is yet to be decided.

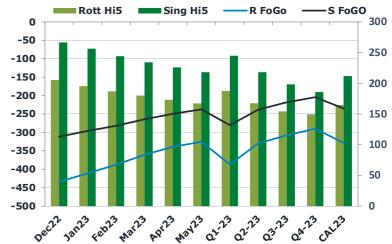
New legislation was introduced yesterday by the UK government that will prevent countries from using the UK's services to transport Russian oil such as UK ships.

Brent crude futures have rallied a whopping \$2 this morning, after settling lower on the day, yesterday.

### **Brent**

96.26	Barges 3.5 %	Sing 380cst	Rott 0.5%	Sing 0.5%	Sing Hi5
Dec22	396.30	388.80	601.40	655.40	267
Jan23	399.55	388.55	594.65	644.90	256
Feb23	402.80	391.05	589.40	635.15	244
Mar23	406.05	394.05	585.90	628.40	234
Apr23	409.05	397.05	582.15	622.90	226
May23	411.55	399.80	578.65	617.90	218
Q1-23	402.80	391.20	590.00	636.15	245
Q2-23	411.55	399.80	578.73	617.98	218
Q3-23	415.63	406.05	569.65	604.40	198
Q4-23	412.38	406.30	561.90	592.15	186
CAL23	410.59	400.84	575.07	612.67	212





# Fuel Oil Market News

Low sulphur cracks are jumping this morning which is unusual given that higher crude normally results in lower cracks. Euro 0.5% crack last traded \$0.25/bbl, a notable 45 cents above settlement. Sing 0.5% crack is up by a drastic 70 cents in this morning's trading, printing \$8.80/bbl for Dec22.

Fuel oil traders in both Singapore and Europe told Platts that the current high freight rates are going to inflict downward pressure on the bunker markets. This pressure is weighed further by ample supply and monthly highs of residual fuel inventories at the Fujairah hub.

	Rott GOFO	Sing GOFO	R FoGo	S FoGO	Rott Hi5
D222		·			
Dec22	638.99	577.99	-434.00	-311.50	205
Jan23	606.20	552.17	-411.00	-295.75	195
Feb23	574.03	525.83	-387.50	-281.75	187
Mar23	540.62	498.61	-360.75	-264.25	180
Apr23	512.16	475.13	-339.00	-249.25	173
May23	492.70	455.61	-325.50	-237.50	167
Q1-23	573.60	525.52	-386.50	-280.50	187
Q2-23	497.16	456.48	-330.00	-238.25	167
Q3-23	461.19	416.71	-307.25	-218.25	154
Q4-23	439.44	390.01	-290.00	-204.25	150
CAL23	492.85	447.18	-328.50	-235.25	164

# FIS

# **Fuel Oil Daily Morning Report**

London +44 20 7090 1134 - info@freightinvestor.com | Singapore +65 6535 5189 - info@freightinvestor.asia | Shanghai +86 21 63012568

# **04 November 2022**

#### **TIME SPREADS FUEL**

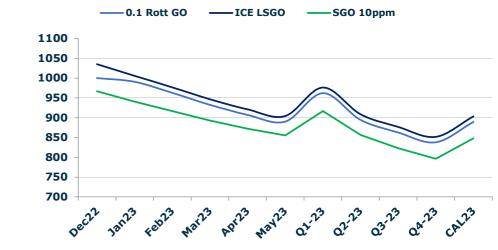
	Barges 3.5	S 380	Rott 0.5%	Sing 0.5%
Dec22/Jan23	-3.25	0.25	6.75	10.50
Jan23/Feb23	-3.25	-2.50	5.25	9.75
Feb23/Mar23	-3.25	-3.00	3.50	6.75
Mar23/Apr23	-3.00	-3.00	3.75	5.50
Apr23/May23	-2.50	-2.75	3.50	5.00
Q1-23/Q2-23	-8.60	-14.75	11.27	18.17
Q2-23/Q3-23	-4.08	-15.33	9.08	13.58
Q3-23/Q4-23	3.25	-3.17	7.75	12.25
CAL23/CAL24	4.50	-4.00	37.5	46.83

#### **GASOIL CURVES**

	Rott 0.1	SGO 10ppm	ICE GO
Dec22	1000.3	966.8	1035.3
Jan23	990.8	940.7	1005.8
Feb23	962.8	916.9	976.8
Mar23	932.7	892.7	946.7
Apr23	907.2	872.2	921.2
May23	890.3	855.4	904.3
Q1-23	962.1	916.7	976.4
Q2-23	894.7	856.3	908.7
Q3-23	862.8	822.8	876.8
Q4-23	837.8	796.3	851.8
CAL23	889.4	848.0	903.4

# **EW SPREAD**

	EW380	EW0.5%
Dec22	-7.50	54.00
Jan23	-11.00	50.25
Feb23	-11.75	45.75
Mar23	-12.00	42.50
Apr23	-12.00	40.75
May23	-11.75	39.25
Q1-23	-11.60	46.15
Q2-23	-11.75	39.25
Q3-23	-9.58	34.75
Q4-23	-6.08	30.25
CAL23	-7.75	37.60



# **Contact US:**

## **Luke Longhurst**

**Email:** lukel@freightinvestor.com **Mobile:** (+44) 7966 968761

#### **Jessie Deng**

Email: jessied@freightinvestor.com

Mobile: (+86) 13524516743

### **Ricky Forman**

Email: rickyf@freightinvestor.com

Mobile: (+44) 7868 708719

#### **Jarryd Smith**

Email: jarryds@freightinvestor.com

Mobile: (+65) 8798 4987

#### Sam Twyford

Email: samt@freightinvestor.com Mobile: (+44) 7729 118643 The information provided in this communication is not intended for retail clients. It is general in nature only and does not constitute advice or an offer to sell, or the solicitation of an offer to purchase any swap or other financial instruments, nor constitute any recommendation on our part. The information has been prepared without considering your investment objectives, financial situation, or knowledge and experience. This material is not a research report and is not intended as such. FIS is not responsible for any trading decisions taken based on this communication. Trading swaps and over-the-counter derivatives, exchange-traded derivatives, and options involve substantial risk and are not suitable for all investors. You are advised to perform an independent investigation to determine whether a transaction is suitable for you. No part of this material may be copied or duplicated in any form by any means or redistributed without our prior written consent. Freight Investor Services Ltd (FIS) is authorised and regulated by the Financial Conduct Authority (FRN: 211452) and is a member of the National Futures Association ("NFA"). Freight Investor Services PTE Ltd ('FIS PTE') is a private limited company, incorporated and registered in Singapore with company number 200603922G, and has subsidiary offices in India and Shanghai. Freight Investor Solutions DMCC ('FIS DMCC') is a private limited company, incorporated and registered in Dubai with company number DMCC1225. Further information about FIS including the location of its offices can be found on our website at freightinvestorservices.com