EMISSIONS | OIL | FERROUS | FREIGHT | AGRI | METALS | ENERGY | PHYSICAL FREIGHT |

# FIS

# **Fuel Oil Daily Morning Report**

London +44 20 7090 1134 - info@freightinvestor.com | Singapore +65 6535 5189 - info@freightinvestor.asia | Shanghai +86 21 63012568

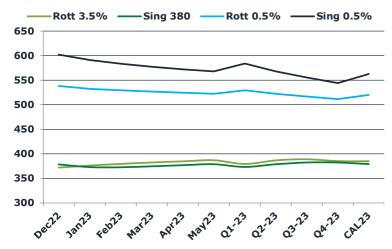
# **22 November 2022**

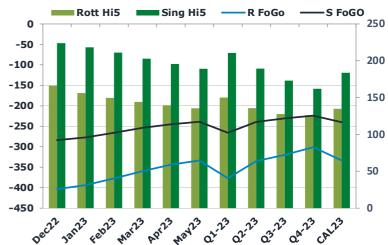
### Oil and Energy Market News

In classic oil market fashion, minutes after I sent out yesterday evening's oil report where I spoke about the intraday \$5 price crash - Saudi Arabia strongly denied all reports of production increase talks thus causing a huge buy up of roughly 15 million barrels of Brent crude futures in a 3-minute period and so almost completely recovering the price with a sharp \$4 push. The contract ended up settling at a steady \$87.45 after the somwhat comical swings of the afternoon.

#### **Brent**

88.45	Barges 3.5 %	Sing 380cst	Rott 0.5%	Sing 0.5%	Sing Hi5
Dec22	372.15	378.40	538.20	602.05	224
Jan23	376.15	372.90	532.20	591.05	218
Feb23	379.65	372.65	529.20	583.55	211
Mar23	382.40	374.65	526.70	577.30	203
Apr23	384.90	376.90	524.45	572.30	195
May23	386.90	378.90	522.45	567.80	189
Q1-23	379.40	373.40	529.35	583.95	211
Q2-23	386.82	378.82	522.45	567.80	189
Q3-23	389.07	382.40	516.70	555.30	173
Q4-23	385.23	382.32	511.45	544.05	162
CAL23	385.13	379.23	519.99	562.78	184





#### Fuel Oil Market News

The trend continues of the low sulphur cracks strengthening against the high sulphur crack. Below are the last traded levels vs the closing price:

- Sing 0.5% crack: \$7.20/bbl (+75c)
- Euro 0.5% crack: -\$3.05/bbl (+40c)
- Rotterdam 3.5% Barges crack: -\$29.25/bbl (-£1.05)

Low sulphur Sing spreads are really pushing this morning, with the Dec22/Jan23 contract already up \$2.50 to print last at \$11.00/mt.

	Rott GOFO	Sing GOFO	R FoGo	S FoGO	Rott Hi5
Dec22	569.59	507.34	-403.50	-283.75	166
Jan23	549.73	495.34	-393.75	-277.25	156
Feb23	526.77	476.96	-377.25	-266.00	150
Mar23	504.03	456.34	-359.75	-253.75	144
Apr23	483.57	440.68	-344.00	-245.25	140
May23	468.99	427.87	-333.50	-239.00	136
Q1-23	526.85	476.27	-377.00	-265.75	150
Q2-23	470.53	428.45	-335.00	-239.50	136
Q3-23	447.49	403.64	-319.75	-230.75	128
Q4-23	427.15	385.72	-301.00	-224.00	126
CAL23	468.00	423.51	-333.25	-240.00	135

# FIS

# **Fuel Oil Daily Morning Report**

London +44 20 7090 1134 - info@freightinvestor.com | Singapore +65 6535 5189 - info@freightinvestor.asia | Shanghai +86 21 63012568

## **22 November 2022**

#### **TIME SPREADS FUEL**

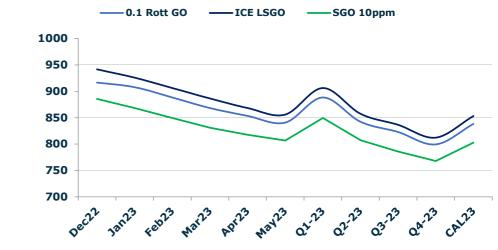
	Barges 3.5	S 380	Rott 0.5%	Sing 0.5%
Dec22/Jan23	-4.00	5.50	6.00	11.00
Jan23/Feb23	-3.50	0.25	3.00	7.50
Feb23/Mar23	-2.75	-2.00	2.50	6.25
Mar23/Apr23	-2.50	-2.25	2.25	5.00
Apr23/May23	-2.00	-2.00	2.00	4.50
				-
Q1-23/Q2-23	-5.42	-14.75	6.90	16.15
Q2-23/Q3-23	-2.25	-15.33	5.75	12.50
Q3-23/Q4-23	3.83	-3.17	5.25	11.25
CAL23/CAL24	-1.25	-6.25	30.4	43.30
EW CDDE VD	•			•

#### **GASOIL CURVES**

	Rott 0.1	SGO 10ppm	ICE GO
Dec22	916.7	885.7	941.7
Jan23	907.9	868.2	925.9
Feb23	888.4	849.6	906.4
Mar23	868.4	831.0	886.4
Apr23	853.5	817.6	868.5
May23	840.9	806.8	855.9
Q1-23	888.3	849.7	906.3
Q2-23	842.3	807.3	857.3
Q3-23	822.9	786.0	836.6
Q4-23	799.4	768.0	812.4
CAL23	838.2	802.7	853.1

#### **EW SPREAD**

	EW380	EW0.5%
Dec22	6.25	63.85
Jan23	-3.25	58.85
Feb23	-7.00	54.35
Mar23	-7.75	50.60
Apr23	-8.00	47.85
May23	-8.00	45.35
Q1-23	-6.00	54.60
Q2-23	-8.00	45.35
Q3-23	-6.67	38.60
Q4-23	-2.92	32.60
CAL23	-3.00	42.79



### **Contact US:**

#### **Luke Longhurst**

**Email:** lukel@freightinvestor.com **Mobile:** (+44) 7966 968761

#### **Jessie Deng**

Email: jessied@freightinvestor.com

Mobile: (+86) 13524516743

#### **Ricky Forman**

Email: rickyf@freightinvestor.com

Mobile: (+44) 7868 708719

## Jarryd Smith

Email: jarryds@freightinvestor.com

Mobile: (+65) 8798 4987

#### Sam Twyford

Email: samt@freightinvestor.com Mobile: (+44) 7729 118643 The information provided in this communication is not intended for retail clients. It is general in nature only and does not constitute advice or an offer to sell, or the solicitation of an offer to purchase any swap or other financial instruments, nor constitute any recommendation on our part. The information has been prepared without considering your investment objectives, financial situation, or knowledge and experience. This material is not a research report and is not intended as such. FIS is not responsible for any trading decisions taken based on this communication. Trading swaps and over-the-counter derivatives, exchange-traded derivatives, and options involve substantial risk and are not suitable for all investors. You are advised to perform an independent investigation to determine whether a transaction is suitable for you. No part of this material may be copied or duplicated in any form by any means or redistributed without our prior written consent. Freight Investor Services Ltd (FIS) is authorised and regulated by the Financial Conduct Authority (FRN: 211452) and is a member of the National Futures Association ("NFA"). Freight Investor Services PTE Ltd ('FIS PTE') is a private limited company, incorporated and registered in Singapore with company number 200603922G, and has subsidiary offices in India and Shanghai. Freight Investor Solutions DMCC ('FIS DMCC') is a private limited company, incorporated and registered in Dubai with company number DMCC1225. Further information about FIS including the location of its offices can be found on our website at freightinvestorservices.com