EMISSIONS | OIL | FERROUS | FREIGHT | AGRI | METALS | ENERGY | PHYSICAL FREIGHT |

FIS

Fuel Oil Daily Morning Report

London +44 20 7090 1134 - info@freightinvestor.com | Singapore +65 6535 5189 - info@freightinvestor.asia | Shanghai +86 21 63012568

28 November 2022

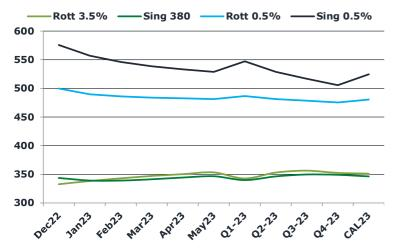
Oil and Energy Market News

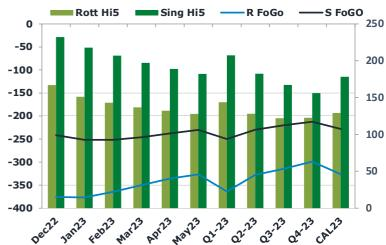
Brent crude futures are down dramatically from last week's closing price of \$83.63/bbl and WTI futures hit an 11-month low, as protests in China over the strict and persistent COVID restrictions feed demand worries. Both Brent and WTI benchmarks have posted declines for three consecutive weeks.

If Germany's gas storage levels fall below 40% this Winter, then the German Federal Network Agency will enact rationing measures. Germany's gas storage is currently at 98.95% capacity but gas drawdowns are now set to accelerate as winter progresses.

Brent

81.12	Barges 3.5 %	Sing 380cst	Rott 0.5%	Sing 0.5%	Sing Hi5
Dec22	332.60	343.60	499.60	575.80	232
Jan23	338.35	339.10	489.60	557.05	218
Feb23	343.10	339.10	486.10	546.05	207
Mar23	347.10	341.35	483.85	538.55	197
Apr23	350.35	344.35	482.60	533.30	189
May23	353.35	346.60	481.35	528.80	182
Q1-23	342.85	339.85	486.50	547.20	207
Q2-23	353.18	346.43	481.43	528.80	182
Q3-23	356.35	349.60	478.35	516.80	167
Q4-23	352.52	349.27	475.35	505.55	156
CAL23	351.23	346.29	480.41	524.59	178





3.5% Rotterdam barges are up 75 cents from Friday's settlement price, printing last at -\$28.55/bbl with a weaker crude.

Fuel Oil Market News

According to a fuel oil trader speaking to Platts, marine fuel demand in Singapore's largest bunkering hub has held firm and, at some points, been better than average, down to a drop in flat price led by a weaker crude.

	Rott GOFO	Sing GOFO	R FoGo	S FoGO	Rott Hi5
Dec22	543.10	473.60	-376.00	-241.50	167
Jan23	527.90	469.54	-376.75	-251.50	151
Feb23	507.82	458.36	-364.75	-251.50	143
Mar23	486.49	443.45	-349.75	-246.25	137
Apr23	468.20	426.66	-336.00	-237.75	132
May23	454.70	412.49	-326.75	-230.25	128
Q1-23	507.40	457.30	-363.75	-250.00	144
Q2-23	456.17	412.41	-328.00	-230.00	128
Q3-23	436.86	387.27	-314.75	-220.00	122
Q4-23	421.85	368.48	-299.00	-212.25	123
CAL23	455.57	406.32	-326.50	-228.00	129

Fuel Oil Daily Morning Report

London +44 20 7090 1134 - info@freightinvestor.com | Singapore +65 6535 5189 - info@freightinvestor.asia | Shanghai +86 21 63012568

28 November 2022

TIME SPREADS FUEL

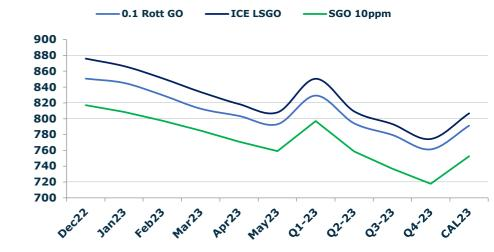
	Barges 3.5	S 380	Rott 0.5%	Sing 0.5%
Dec22/Jan23	-5.75	4.50	10.00	18.75
Jan23/Feb23	-4.75	0.00	3.50	11.00
Feb23/Mar23	-4.00	-2.25	2.25	7.50
Mar23/Apr23	-3.25	-3.00	1.25	5.25
Apr23/May23	-3.00	-2.25	1.25	4.50
				-
Q1-23/Q2-23	-6.58	-14.75	5.07	18.40
Q2-23/Q3-23	-3.17	-15.33	3.08	12.00
Q3-23/Q4-23	3.83	-3.17	3.00	11.25
CAL23/CAL24	-9.75	-18.25	20.2	31.05
FW SPRFAD				

GASOIL CURVES

	Rott 0.1	SGO 10ppm	ICE GO
Dec22	850.7	817.2	875.7
Jan23	845.3	808.6	866.3
Feb23	829.9	797.5	850.9
Mar23	812.6	784.8	833.6
Apr23	803.6	771.0	818.6
May23	793.1	759.1	808.1
Q1-23	829.3	797.2	850.3
Q2-23	794.4	758.8	809.4
Q3-23	779.5	736.9	793.2
Q4-23	761.4	717.7	774.4
CAL23	791.1	752.6	806.8

W SPREAD

	EW380	EW0.5%
Dec22	11.00	76.20
Jan23	0.75	67.45
Feb23	-4.00	59.95
Mar23	-5.75	54.70
Apr23	-6.00	50.70
May23	-6.75	47.45
Q1-23	-3.00	60.70
Q2-23	-6.75	47.37
Q3-23	-6.75	38.45
Q4-23	-3.25	30.20
CAL23	-6.25	44.18



Contact US:

Luke Longhurst

Email: lukel@freightinvestor.com Mobile: (+44) 7966 968761

Jessie Deng

Email: jessied@freightinvestor.com

Mobile: (+86) 13524516743

Ricky Forman

Jarryd Smith

Email: rickyf@freightinvestor.com Mobile: (+44) 7868 708719

Email: jarryds@freightinvestor.com

Mobile: (+65) 8798 4987

Sam Twyford

Email: samt@freightinvestor.com Mobile: (+44) 7729 118643

The information provided in this communication is not intended for retail clients. It is general in nature only and does not constitute advice or an offer to sell, or the solicitation of an offer to purchase any swap or other financial instruments, nor constitute any recommendation on our part. The information has been prepared without considering your investment objectives, financial situation, or knowledge and experience. This material is not a research report and is not intended as such. FIS is not responsible for any trading decisions taken based on this communication. Trading swaps and over-the-counter derivatives, exchange-traded derivatives, and options involve substantial risk and are not suitable for all investors. You are advised to perform an independent investigation to determine whether a transaction is suitable for you. No part of this material may be copied or duplicated in any form by any means or redistributed without our prior written consent. Freight Investor Services Ltd (FIS) is authorised and regulated by the Financial Conduct Authority (FRN: 211452) and is a member of the National Futures Association ("NFA"). Freight Investor Services PTE Ltd ('FIS PTE') is a private limited company, incorporated and registered in Singapore with company number 200603922G, and has subsidiary offices in India and Shanghai. Freight Investor Solutions DMCC ('FIS DMCC') is a private limited company, incorporated and registered in Dubai with company number DMCC1225. Further information about FIS including the location of its offices can be found on our website at freightinvestorservices.com