EMISSIONS | OIL | FERROUS | FREIGHT | AGRI | METALS | ENERGY | PHYSICAL FREIGHT |

FIS

Fuel Oil Daily Morning Report

London +44 20 7090 1134 - info@freightinvestor.com | Singapore +65 6535 5189 - info@freightinvestor.asia | Shanghai +86 21 63012568

30 November 2022

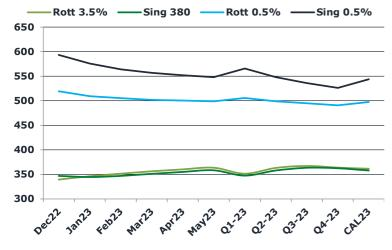
Oil and Energy Market News

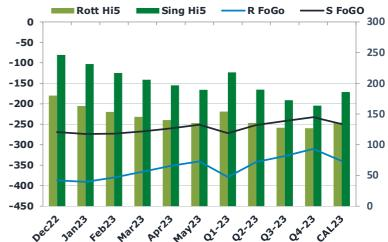
Uncertainty is rife in the oil markets as we approach a very important week that will determine the price trend for the rest of this year and into 2023. The OPCE+ meeting on 4th Dec is expected to result in the group implementing further cuts to production to curb the recent bearish trends in crude oil. The next day, The EU embargo on Russian seaborne crude commences as well as the implementation of the still undecided price cap. The uncertainty of the result of next week's events is likely to stoke further volatility for crude oil prices.

Feb23 Brent crude futures settled yesterday evening at \$84.25/bbl.

Brent

85.00	Barges 3.5 %	Sing 380cst	Rott 0.5%	Sing 0.5%	Sing Hi5
Dec22	339.35	347.10	519.40	593.35	246
Jan23	346.35	344.60	509.40	575.85	231
Feb23	351.60	347.10	505.15	563.85	217
Mar23	356.35	351.10	501.90	556.85	206
Apr23	360.35	355.10	500.40	551.85	197
May23	363.60	358.35	498.90	547.85	190
Q1-23	351.45	347.60	505.50	565.50	218
Q2-23	363.35	358.10	498.90	547.77	190
Q3-23	367.27	363.43	494.90	535.93	173
Q4-23	363.85	362.60	490.65	526.27	164
CAL23	361.48	357.93	497.48	543.87	186





Sir	ng 0.5% crack has been hit massively so far this
mo	orning, trading down \$1.40 from a previous settlement
of	\$9.40/bbl. Nothing trades as of yet in the Euro 0.5%
cra	ack, on a b/o spread of over \$1 on screen.

Fuel Oil Market News

3.5% Rotterdam barges crack is printing last here at -\$31.50/bbl, 35c down from last night.

	Rott GOFO	Sing GOFO	R FoGo	S FoGO	Rott Hi5
Dec22	567.00	515.75	-387.00	-269.50	180
Jan23	553.57	505.59	-390.50	-274.25	163
Feb23	533.53	490.05	-380.00	-273.25	154
Mar23	511.83	473.76	-366.25	-268.00	146
Apr23	491.44	457.09	-351.50	-260.25	140
May23	476.10	441.18	-340.75	-251.75	135
Q1-23	532.95	489.78	-379.00	-272.00	154
Q2-23	477.85	441.80	-342.25	-252.25	136
Q3-23	455.32	415.11	-327.75	-242.50	128
Q4-23	436.92	396.70	-310.00	-233.00	127
CAL23	475.77	435.85	-339.75	-250.00	136

FIS

Fuel Oil Daily Morning Report

London +44 20 7090 1134 - info@freightinvestor.com | Singapore +65 6535 5189 - info@freightinvestor.asia | Shanghai +86 21 63012568

30 November 2022

TIME SPREADS FUEL

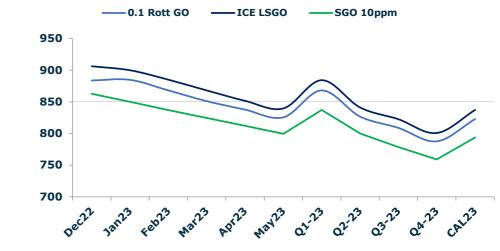
	Barges 3.5	S 380	Rott 0.5%	Sing 0.5%
Dec22/Jan23	-7.00	2.50	10.00	17.50
Jan23/Feb23	-5.25	-2.50	4.25	12.00
Feb23/Mar23	-4.75	-4.00	3.25	7.00
Mar23/Apr23	-4.00	-4.00	1.50	5.00
Apr23/May23	-3.25	-3.25	1.50	4.00
				-
Q1-23/Q2-23	-10.50	-14.75	6.60	17.73
Q2-23/Q3-23	-3.92	-15.33	4.00	11.83
Q3-23/Q4-23	3.42	-3.17	4.25	9.67
CAL23/CAL24	-1.75	-10.50	20.5	35.44

GASOIL CURVES

	Rott 0.1	SGO 10ppm	ICE GO
Dec22	883.9	862.9	906.4
Jan23	884.9	850.2	899.9
Feb23	868.1	837.1	885.1
Mar23	851.2	824.9	868.2
Apr23	837.8	812.2	851.8
May23	825.7	799.5	839.7
Q1-23	868.1	837.4	884.4
Q2-23	826.9	799.9	841.2
Q3-23	808.9	778.5	822.6
Q4-23	787.8	759.3	800.8
CAL23	822.9	793.8	837.2

EW SPREAD

	EW380	EW0.5%
Dec22	7.75	73.95
Jan23	-1.75	66.45
Feb23	-4.50	58.70
Mar23	-5.25	54.95
Apr23	-5.25	51.45
May23	-5.25	48.95
Q1-23	-3.85	60.00
Q2-23	-5.25	48.87
Q3-23	-3.83	41.03
Q4-23	-1.25	35.62
CAL23	-4.25	46.39



Contact US:

Luke Longhurst

Email: lukel@freightinvestor.com **Mobile:** (+44) 7966 968761

Jessie Deng

Email: jessied@freightinvestor.com

Mobile: (+86) 13524516743

Ricky Forman

Email: rickyf@freightinvestor.com

Mobile: (+44) 7868 708719

Jarryd Smith

Email: jarryds@freightinvestor.com

Mobile: (+65) 8798 4987

Sam Twyford

Email: samt@freightinvestor.com Mobile: (+44) 7729 118643 The information provided in this communication is not intended for retail clients. It is general in nature only and does not constitute advice or an offer to sell, or the solicitation of an offer to purchase any swap or other financial instruments, nor constitute any recommendation on our part. The information has been prepared without considering your investment objectives, financial situation, or knowledge and experience. This material is not a research report and is not intended as such. FIS is not responsible for any trading decisions taken based on this communication. Trading swaps and over-the-counter derivatives, exchange-traded derivatives, and options involve substantial risk and are not suitable for all investors. You are advised to perform an independent investigation to determine whether a transaction is suitable for you. No part of this material may be copied or duplicated in any form by any means or redistributed without our prior written consent. Freight Investor Services Ltd (FIS) is authorised and regulated by the Financial Conduct Authority (FRN: 211452) and is a member of the National Futures Association ("NFA"). Freight Investor Services PTE Ltd ('FIS PTE') is a private limited company, incorporated and registered in Singapore with company number 200603922G, and has subsidiary offices in India and Shanghai. Freight Investor Solutions DMCC ('FIS DMCC') is a private limited company, incorporated and registered in Dubai with company number DMCC1225. Further information about FIS including the location of its offices can be found on our website at freightinvestorservices.com