EMISSIONS | OIL | FERROUS | FREIGHT | AGRI | METALS | ENERGY | PHYSICAL FREIGHT |

FIS

Fuel Oil Daily Morning Report

London +44 20 7090 1134 - info@freightinvestor.com | Singapore +65 6535 5189 - info@freightinvestor.asia | Shanghai +86 21 63012568

01 December 2022

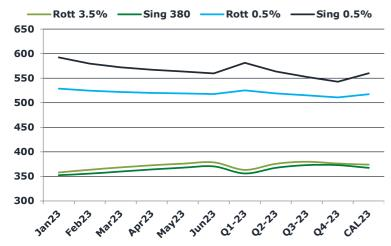
Oil and Energy Market News

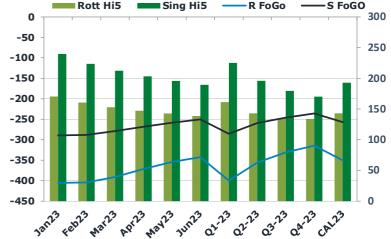
The US are warning the EU to not set the price cap on Russian crude oil too low. They say that the lower market prices that have been cited recently (URALS \$52/bbl) might be misleading and not a reflection of the overall level at which the Russian grade has been trading at this year.

As the month rolls into Dec22, the front month Brent crude contract is Feb23. This settled last night at \$86.97/bbl after an afternoon of bullish trading as market focus shifted to worries of supply tightness, ahead of OPEC+ meeting and EU embargo on Russian oil next week.

Brent

87.17	Barges 3.5 %	Sing 380cst	Rott 0.5%	Sing 0.5%	Sing Hi5
Jan23	358.15	352.40	528.35	592.15	240
Feb23	363.65	355.65	524.10	579.40	224
Mar23	368.40	359.90	521.35	572.15	212
Apr23	372.65	364.15	519.85	567.40	203
May23	375.90	367.65	518.60	563.40	196
Jun23	378.65	370.40	517.35	559.65	189
Q1-23	363.40	356.00	524.60	581.25	225
Q2-23	375.73	367.40	518.60	563.48	196
Q3-23	379.82	373.07	514.77	552.65	180
Q4-23	376.40	372.90	510.35	542.90	170
CAL23	373.84	367.34	517.08	560.07	193





Fuel Oil Market News

Front month fuel oil cracks have rolled to Jan23 today. Low sulphur cracks are stronger this morning, up 55c and 70c from \$5.70/bbl and -\$4.70/bbl, in the Sing and Euro, respectively.

3.5% Rotterdam barges crack printed last at -\$30.90/bbl for Jan23, from a settlement of -\$30.65/bbl.

Spreads are squeezing this morning, with the front months Sing 0.5% spread of Jan23/Feb23 trading \$13.00/mt, a \$1.50 increase from settlement.

i					
	Rott GOFO	Sing GOFO	R FoGo	S FoGO	Rott Hi5
Jan23	575.60	529.35	-405.50	-289.50	170
Feb23	564.93	511.95	-404.50	-288.25	160
Mar23	543.91	490.93	-391.00	-278.75	153
Apr23	518.53	471.78	-371.25	-268.50	147
May23	496.89	454.50	-354.25	-258.75	143
Jun23	481.10	439.46	-342.50	-250.25	139
Q1-23	561.50	510.81	-400.25	-285.50	161
Q2-23	498.84	455.25	-356.00	-259.25	143
Q3-23	465.96	425.62	-331.00	-246.00	135
Q4-23	448.26	406.04	-314.25	-236.00	134
CAL23	493.63	449.41	-350.50	-256.75	143

EMISSIONS | OIL | FERROUS | FREIGHT | AGRI | METALS | ENERGY | PHYSICAL FREIGHT |

FIS

Fuel Oil Daily Morning Report

London +44 20 7090 1134 - info@freightinvestor.com | Singapore +65 6535 5189 - info@freightinvestor.asia | Shanghai +86 21 63012568

01 December 2022

TIME SPREADS FUEL

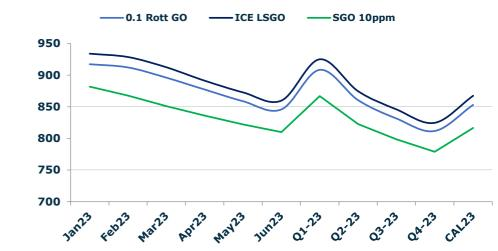
	Barges 3.5	S 380	Rott 0.5%	Sing 0.5%
Jan23/Feb23	-5.50	-3.25	4.25	12.75
Feb23/Mar23	-4.75	-4.25	2.75	7.25
Mar23/Apr23	-4.25	-4.25	1.50	4.75
Apr23/May23	-3.25	-3.50	1.25	4.00
May23/Jun23	-2.75	-2.75	1.25	3.75
Q1-23/Q2-23	-11.40	-14.75	6.00	17.77
Q2-23/Q3-23	-4.08	-15.33	3.83	10.83
Q3-23/Q4-23	3.42	-3.17	4.42	9.75
CAL23/CAL24	-3.75	-12.75	22.7	32.23

GASOIL CURVES

	Rott 0.1	SGO 10ppm	ICE GO
Jan23	917.3	881.8	933.8
Feb23	912.1	867.6	928.6
Mar23	895.8	850.8	912.3
Apr23	877.2	835.9	891.2
May23	858.8	822.2	872.8
Jun23	845.8	809.9	859.8
Q1-23	908.4	866.8	924.9
Q2-23	860.6	822.6	874.6
Q3-23	831.4	798.7	845.8
Q4-23	811.7	778.9	824.7
CAL23	853.0	816.7	867.5

EW SPREAD

	EW380	EW0.5%
Jan23	-5.75	63.80
Feb23	-8.00	55.30
Mar23	-8.50	50.80
Apr23	-8.50	47.55
May23	-8.25	44.80
Jun23	-8.25	42.30
Q1-23	-7.40	56.65
Q2-23	-8.33	44.88
Q3-23	-6.75	37.88
Q4-23	-3.50	32.55
CAL23	-6.00	42.99



Contact US:

Luke Longhurst

Email: lukel@freightinvestor.com Mobile: (+44) 7966 968761

Jessie Deng

Email: jessied@freightinvestor.com

Mobile: (+86) 13524516743

Ricky Forman

Email: rickyf@freightinvestor.com Mobile: (+44) 7868 708719

Jarryd Smith

Email: jarryds@freightinvestor.com

Mobile: (+65) 8798 4987

Sam Twyford

Email: samt@freightinvestor.com Mobile: (+44) 7729 118643

The information provided in this communication is not intended for retail clients. It is general in nature only and does not constitute advice or an offer to sell, or the solicitation of an offer to purchase any swap or other financial instruments, nor constitute any recommendation on our part. The information has been prepared without considering your investment objectives, financial situation, or knowledge and experience. This material is not a research report and is not intended as such. FIS is not responsible for any trading decisions taken based on this communication. Trading swaps and over-the-counter derivatives, exchange-traded derivatives, and options involve substantial risk and are not suitable for all investors. You are advised to perform an independent investigation to determine whether a transaction is suitable for you. No part of this material may be copied or duplicated in any form by any means or redistributed without our prior written consent. Freight Investor Services Ltd (FIS) is authorised and regulated by the Financial Conduct Authority (FRN: 211452) and is a member of the National Futures Association ("NFA"). Freight Investor Services PTE Ltd ('FIS PTE') is a private limited company, incorporated and registered in Singapore with company number 200603922G, and has subsidiary offices in India and Shanghai. Freight Investor Solutions DMCC ('FIS DMCC') is a private limited company, incorporated and registered in Dubai with company number DMCC1225. Further information about FIS including the location of its offices can be found on our website at freightinvestorservices.com