| EMISSIONS | OIL | FERROUS | FREIGHT | AGRI | METALS | ENERGY | PHYSICAL FREIGHT |

## **Fuel Oil Daily Evening Report**

London +44 20 7090 1134 - info@freightinvestor.com | Singapore +65 6535 5189 - info@freightinvestor.asia | Shanghai +86 21 63012568

## 02 December 2022

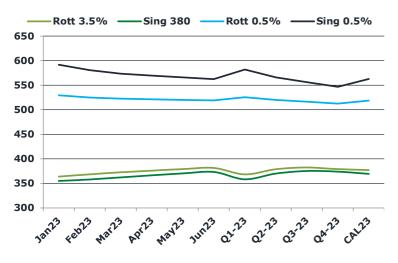
**Brent** 

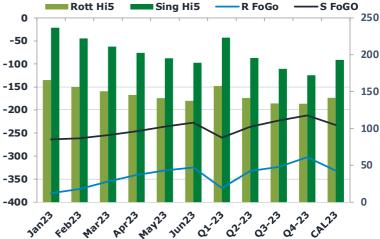
## **Oil and Energy Market News**

Brent crude futures have been mixed today, with the market clouded in uncertainty ahead of the OPEC+ meeting on 4<sup>th</sup> Dec, followed by the EU embargo on Russian crude on 5<sup>th</sup> Dec. The front month contract has traded an intraday spread of \$86.01/bbl to \$87.91/bbl, low to high and is currently printing roughly flat with settlement.

Aker BP has approved plans to invest \$19 billion into offshore oil and gas developments in Norway. This is 20% over the firm's initial level of investment due to major inflation. Oil and gas projects in and offshore Norway have ramped up massively in recent months as they look to supply void left by Russia.

86.92	Barges 3.5 %	Sing 380cst	Rott 0.5%	Sing 0.5%	Sing Hi5
Jan23	363.80	355.05	529.25	591.45	236
Feb23	368.55	358.05	524.75	579.95	222
Mar23	372.55	362.30	522.75	573.20	211
Apr23	376.05	366.55	521.25	568.95	202
May23	379.05	370.30	520.00	565.45	195
Jun23	381.55	373.30	518.75	562.20	189
Q1-23	368.30	358.45	525.60	581.55	223
Q2-23	378.88	370.05	520.00	565.53	195
Q3-23	382.47	375.22	516.25	555.70	180
Q4-23	379.05	374.05	512.50	546.20	172
CAL23	377.18	369.45	518.58	562.24	193





#### **Fuel Oil Market News**

All cracks are printing stronger on the day as we approach UK market close:

- Sing 0.5% crack: \$6.20/bbl (+80c)
- Euro 0.5% crack: -\$3.60/bbl (+70c)
- Rotterdam 3.5% barges crack: -\$29.60/bbl (+25c)

Little changed in the spreads on thin volume as traders are dubious of taking on large risk ahead of the Sunday OPEC+ meeting.

	Rott GOFO	Sing GOFO	R FoGo	S FoGO	Rott Hi5
Jan23	546.24	500.49	-380.75	-264.00	165
Feb23	527.71	483.34	-371.50	-261.50	156
Mar23	505.42	465.68	-355.25	-254.75	150
Apr23	486.06	448.76	-340.75	-246.25	145
May23	472.28	431.23	-331.25	-236.00	141
Jun23	462.02	416.31	-324.75	-227.50	137
Q1-23	526.45	483.03	-369.25	-260.00	157
Q2-23	473.45	432.10	-332.25	-236.50	141
Q3-23	457.28	403.22	-323.50	-222.75	134
Q4-23	435.90	384.02	-302.50	-211.75	133
CAL23	473.27	425.63	-331.75	-232.75	141

| EMISSIONS | <mark>OIL</mark> | FERROUS | FREIGHT | AGRI | METALS | ENERGY | PHYSICAL FREIGHT |

# **FIS** Fuel Oil Daily Evening Report

London +44 20 7090 1134 - info@freightinvestor.com | Singapore +65 6535 5189 - info@freightinvestor.asia | Shanghai +86 21 63012568

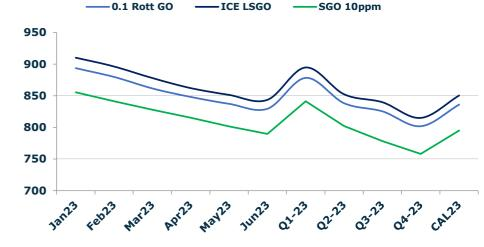
## 02 December 2022

	Barges 3.5	S 380	Rott 0.5%	Sing 0.5%
Jan23/Feb23	-4.75	-3.00	4.50	11.50
Feb23/Mar23	-4.00	-4.25	2.00	6.75
Mar23/Apr23	-3.50	-4.25	1.50	4.25
Apr23/May23	-3.00	-3.75	1.25	3.50
May23/Jun23	-2.50	-3.00	1.25	3.25
Q1-23/Q2-23	-11.60	-14.75	5.60	16.02
Q2-23/Q3-23	-3.58	-15.33	3.75	9.83
Q3-23/Q4-23	3.42	-3.17	3.75	9.50
CAL23/CAL24	-1.25	-10.75	22.9	34.05
EW SPREAD				

## **GASOIL CURVES**

	Rott 0.1	SGO 10ppm	ICE GO
Jan23	893.5	855.5	910.0
Feb23	879.8	841.4	896.3
Mar23	861.5	828.0	878.0
Apr23	848.1	815.3	862.1
May23	837.3	801.5	851.3
Jun23	829.6	789.6	843.6
Q1-23	878.3	841.5	894.8
Q2-23	838.3	802.2	852.3
Q3-23	825.4	778.4	839.7
Q4-23	801.9	758.1	814.9
CAL23	836.0	795.1	850.4

	EW380	EW0.5%
Jan23	-8.75	62.20
Feb23	-10.50	55.20
Mar23	-10.25	50.45
Apr23	-9.50	47.70
May23	-8.75	45.45
Jun23	-8.25	43.45
Q1-23	-9.85	55.95
Q2-23	-8.83	45.53
Q3-23	-7.25	39.45
Q4-23	-5.00	33.70
CAL23	-9.75	43.66



Sam Twyford

Email: samt@freightinvestor.com

Mobile: (+44) 7729 118643

#### **Contact US:**

Luke Longhurst Email: lukel@freightinvestor.com Mobile: (+44) 7966 968761

TIME SPREADS FUEL

Jessie Deng

Email: jessied@freightinvestor.com

Mobile: (+86) 13524516743

## Ricky Forman

Email: rickyf@freightinvestor.com Mobile: (+44) 7868 708719

#### **Jarryd Smith**

Email: jarryds@freightinvestor.com

Mobile: (+65) 8798 4987

The information provided in this communication is not intended for retail clients. It is general in nature only and does not constitute advice or an offer to sell, or the solicitation of an offer to purchase any swap or other financial instruments, nor constitute any recommendation on our part. The information has been prepared without considering your investment objectives, financial situation, or knowledge and experience. This material is not a research report and is not intended as such. FIS is not responsible for any trading decisions taken based on this communication. Trading swaps and over-the-counter derivatives, exchange-traded derivatives, and options involve substantial risk and are not suitable for all investors. You are advised to perform an independent investigation to determine whether a transaction is suitable for you. No part of this material may be copied or duplicated in any form by any means or redistributed without our prior written consent. Freight Investor Services Ltd (FIS) is authorised and regulated by the Financial Conduct Authority (FRN: 211452) and is a member of the National Futures Association ("NFA"). Freight Investor Services PTE Ltd ('FIS PTE') is a private limited company, incorporated and registered in Singapore with company number 200603922G, and has subsidiary offices in India and Shanghai. Freight Investor Solutions DMCC ('FIS DMCC') is a private limited company, incorporated and registered in Dubai with company number DMCC1225. Further information about FIS including the location of its offices can be found on our website at freightinvestorservices.com