| EMISSIONS | OIL | FERROUS | FREIGHT | AGRI | METALS | ENERGY | PHYSICAL FREIGHT |

Fuel Oil Daily Evening Report

London +44 20 7090 1134 - info@freightinvestor.com | Singapore +65 6535 5189 - info@freightinvestor.asia | Shanghai +86 21 63012568

07 December 2022

Brent

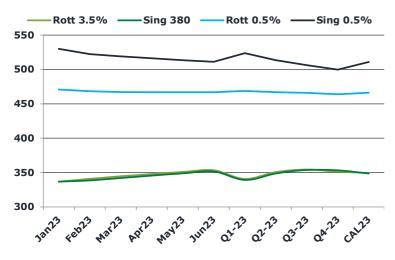
Oil and Energy Market News

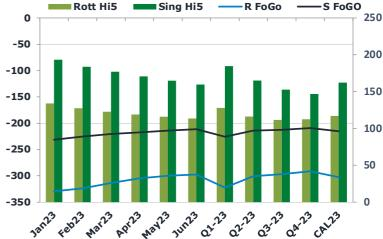
Brent crude futures have traded with volatility in today's session across a \$3 range, as investors are in limbo between concerns of tight supply after the implementation of an embargo on Russian seaborne crude and falling demand as the global economy sinks into a recession.

The growing traffic jam of oil tankers in Turkey is playing some part in raising supply fears off the back of the ban on Russian oil.

The US and UK have announced a new partnership plan in which the two G7 nations will work together in a bid to stabilise energy markets and reduce global dependence on Russian energy sources.

78.16	Barges 3.5 %	Sing 380cst	Rott 0.5%	Sing 0.5%	Sing Hi5
Jan23	336.90	336.90	470.90	529.95	193
Feb23	340.90	338.65	468.40	522.20	184
Mar23	344.65	342.15	467.15	518.95	177
Apr23	347.90	345.65	466.90	516.20	171
May23	350.90	348.90	466.90	513.45	165
Jun23	353.40	351.65	466.90	510.95	159
Q1-23	340.80	339.25	468.80	523.70	184
Q2-23	350.73	348.73	466.90	513.53	165
Q3-23	354.40	353.73	465.90	506.20	152
Q4-23	351.40	353.23	463.90	499.78	147
CAL23	349.34	348.73	466.38	510.80	162





Fuel Oil Market News

US Oil Inventories (W/W) 02-Dec:

- Crude: -5.186M (est -3.418M; prev -12.581M)
- Distillate: +6.159M (est +2.350M; prev +3.547M)
- Cushing: -373K (prev -415K)
- Gasoline: +5.319M (est +2.474M; prev +2.770M)

In an otherwise bearish fuel oil market, Rotterdam 3.5% barges crack strengthened by \$1.55 from Tuesday's settlement of -\$27.00/bbl.

	Rott GOFO	Sing GOFO	R FoGo	S FoGO	Rott Hi5
Jan23	463.60	424.60	-329.50	-231.50	134
Feb23	451.43	409.07	-324.00	-225.50	128
Mar23	436.18	397.37	-313.75	-220.50	123
Apr23	423.81	387.91	-304.75	-217.25	119
May23	416.02	378.70	-300.00	-214.25	116
Jun23	411.03	370.74	-297.50	-211.50	114
Q1-23	450.40	410.22	-322.50	-225.75	128
Q2-23	416.95	379.12	-300.75	-214.25	116
Q3-23	408.45	365.30	-297.00	-212.75	112
Q4-23	403.64	355.74	-291.25	-209.25	113
CAL23	419.86	377.63	-302.75	-215.50	117

| EMISSIONS | <mark>OIL</mark> | FERROUS | FREIGHT | AGRI | METALS | ENERGY | PHYSICAL FREIGHT |

FIS Fuel Oil Daily Evening Report

London +44 20 7090 1134 - info@freightinvestor.com | Singapore +65 6535 5189 - info@freightinvestor.asia | Shanghai +86 21 63012568

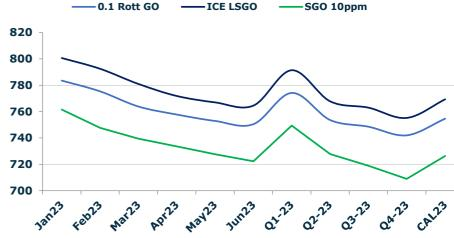
07 December 2022

	Barges 3.5	S 380	Rott 0.5%	Sing 0.5%
Jan23/Feb23	-4.00	-1.75	2.50	7.75
Feb23/Mar23	-3.75	-3.50	1.25	3.25
Mar23/Apr23	-3.25	-3.50	0.25	2.75
Apr23/May23	-3.00	-3.25	0.00	2.75
May23/Jun23	-2.50	-2.75	0.00	2.50
Q1-23/Q2-23	-9.48	-14.75	1.90	10.17
Q2-23/Q3-23	-3.67	-15.33	1.00	7.33
Q3-23/Q4-23	3.00	-3.17	2.00	6.42
CAL23/CAL24	-6.25	-12.25	3.3	15.32
EW SPREAD				
			_	0.1 R

GASOIL CURVES

	Rott 0.1	SGO 10ppm	ICE GO
Jan23	783.5	761.5	800.5
Feb23	775.3	747.7	792.3
Mar23	763.8	739.5	780.8
Apr23	757.7	733.6	771.7
May23	752.9	727.6	766.9
Jun23	750.4	722.4	764.4
Q1-23	774.2	749.5	791.2
Q2-23	753.7	727.9	767.7
Q3-23	748.5	719.0	762.8
Q4-23	742.0	709.0	755.0
CAL23	754.6	726.4	769.2

	EW380	EW0.5%
Jan23	0.00	59.05
Feb23	-2.25	53.80
Mar23	-2.50	51.80
Apr23	-2.25	49.30
May23	-2.00	46.55
Jun23	-1.75	44.05
Q1-23	-1.55	54.90
Q2-23	-2.00	46.63
Q3-23	-0.67	40.30
Q4-23	1.83	35.88
CAL23	-2.50	44.43



Sam Twyford

Email: samt@freightinvestor.com

Mobile: (+44) 7729 118643

Contact US:

Luke Longhurst Email: lukel@freightinvestor.com Mobile: (+44) 7966 968761

TIME SPREADS FUEL

Jessie Deng

Email: jessied@freightinvestor.com

Mobile: (+86) 13524516743

Ricky Forman

Email: rickyf@freightinvestor.com Mobile: (+44) 7868 708719

Jarryd Smith

Email: jarryds@freightinvestor.com

Mobile: (+65) 8798 4987

The information provided in this communication is not intended for retail clients. It is general in nature only and does not constitute advice or an offer to sell, or the solicitation of an offer to purchase any swap or other financial instruments, nor constitute any recommendation on our part. The information has been prepared without considering your investment objectives, financial situation, or knowledge and experience. This material is not a research report and is not intended as such. FIS is not responsible for any trading decisions taken based on this communication. Trading swaps and over-the-counter derivatives, exchange-traded derivatives, and options involve substantial risk and are not suitable for all investors. You are advised to perform an independent investigation to determine whether a transaction is suitable for you. No part of this material may be copied or duplicated in any form by any means or redistributed without our prior written consent. Freight Investor Services Ltd (FIS) is authorised and regulated by the Financial Conduct Authority (FRN: 211452) and is a member of the National Futures Association ("NFA"). Freight Investor Services PTE Ltd ('FIS PTE') is a private limited company, incorporated and registered in Singapore with company number 200603922G, and has subsidiary offices in India and Shanghai. Freight Investor Solutions DMCC ('FIS DMCC') is a private limited company, incorporated and registered in Dubai with company number DMCC1225. Further information about FIS including the location of its offices can be found on our website at freightinvestorservices.com