EMISSIONS | OIL | FERROUS | FREIGHT | AGRI | METALS | ENERGY | PHYSICAL FREIGHT |

FIS

Fuel Oil Daily Morning Report

London +44 20 7090 1134 - info@freightinvestor.com | Singapore +65 6535 5189 - info@freightinvestor.asia | Shanghai +86 21 63012568

08 December 2022

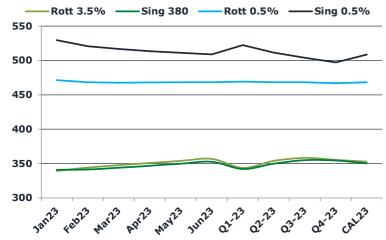
Oil and Energy Market News

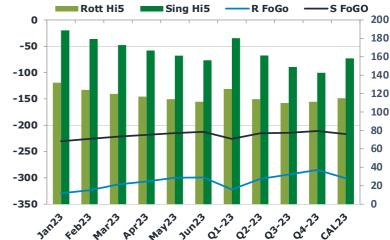
Commodity analytics firm Kpler have provided data on Russian oil showing that seaborne exports fell by almost 500,000 barrels per day on Tuesday – a 16% decline from the average level from Nov22. Furthermore, a sea vessel tracking site TankerTrackers reported a fall in Russian crude exports by nearly 50%.

Brent crude futures settled last night at \$77.17/bbl. We're currently trading up from this level as supply tightness fears creep back into the market.

Brent

77.66	Barges 3.5 %	Sing 380cst	Rott 0.5%	Sing 0.5%	Sing Hi5
Jan23	339.40	340.90	471.15	529.60	189
Feb23	344.15	341.40	468.15	520.60	179
Mar23	347.65	343.90	467.40	516.60	173
Apr23	350.90	346.90	467.65	513.60	167
May23	353.90	349.90	467.90	511.10	161
Jun23	356.90	352.65	468.15	508.85	156
Q1-23	343.75	342.05	468.90	522.25	180
Q2-23	353.90	349.82	467.90	511.18	161
Q3-23	358.32	354.98	468.07	503.85	149
Q4-23	355.40	354.48	466.57	497.10	143
CAL23	352.84	350.34	467.86	508.60	158





Fuel Oil Market News

The front months of the low sulphur Euro spreads remain in backwardation however from Mar23/Apr23 they're seeping into contango.

Rotterdam 3.5% barges crack continues its strengthening run into this morning, printing last in the market at - \$24.70/bbl from a -\$25.10/bbl previous settlement.

High sulphur EW returns to positive territory this morning, up \$2.50 from a -\$1.25/mt settlement.

	D # 0050	0: 0050	D.E. 0	0.5.00	B I !!
	Rott GOFO	Sing GOFO	R FoGo	S FoGO	Rott Hi5
Jan23	461.35	419.10	-329.50	-230.50	132
Feb23	447.69	405.19	-323.75	-226.00	124
Mar23	432.34	394.50	-312.50	-221.75	120
Apr23	423.78	385.16	-307.00	-218.50	117
May23	413.93	376.20	-300.00	-215.00	114
Jun23	410.58	368.98	-299.25	-212.75	111
Q1-23	447.10	406.30	-322.00	-226.00	125
Q2-23	416.10	376.78	-302.00	-215.50	114
Q3-23	403.44	363.30	-293.75	-214.50	110
Q4-23	396.22	353.74	-285.00	-211.00	111
CAL23	415.72	375.02	-300.75	-216.75	115

EMISSIONS | OIL | FERROUS | FREIGHT | AGRI | METALS | ENERGY | PHYSICAL FREIGHT |

FIS

Fuel Oil Daily Morning Report

London +44 20 7090 1134 - info@freightinvestor.com | Singapore +65 6535 5189 - info@freightinvestor.asia | Shanghai +86 21 63012568

08 December 2022

TIME SPREADS FUEL

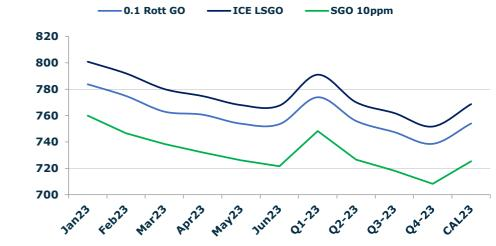
	Barges 3.5	S 380	Rott 0.5%	Sing 0.5%
Jan23/Feb23	-4.75	-0.50	3.00	9.00
Feb23/Mar23	-3.50	-2.50	0.75	4.00
Mar23/Apr23	-3.25	-3.00	-0.25	3.00
Apr23/May23	-3.00	-3.00	-0.25	2.50
May23/Jun23	-3.00	-2.75	-0.25	2.25
Q1-23/Q2-23	-7.77	-14.75	1.00	11.07
Q2-23/Q3-23	-4.42	-15.33	-0.17	7.33
Q3-23/Q4-23	2.92	-3.17	1.50	6.75
CAL23/CAL24	-6.00	-12.00	4.0	15.76

GASOIL CURVES

	Rott 0.1	SGO 10ppm	ICE GO
Jan23	783.8	760.0	800.8
Feb23	774.8	746.6	791.8
Mar23	763.0	738.4	780.0
Apr23	760.7	732.1	774.7
May23	753.8	726.1	767.8
Jun23	753.5	721.6	767.5
Q1-23	773.9	748.4	790.9
Q2-23	756.0	726.6	770.0
Q3-23	747.4	718.3	761.8
Q4-23	738.6	708.2	751.6
CAL23	754.0	725.4	768.6

EW SPREAD

	EW380	EW0.5%
Jan23	1.50	58.45
Feb23	-2.75	52.45
Mar23	-3.75	49.20
Apr23	-4.00	45.95
May23	-4.00	43.20
Jun23	-4.25	40.70
Q1-23	-1.70	53.35
Q2-23	-4.08	43.28
Q3-23	-3.33	35.78
Q4-23	-0.92	30.53
CAL23	-2.25	40.74



Contact US:

Luke Longhurst

Email: lukel@freightinvestor.com Mobile: (+44) 7966 968761

Jessie Deng

Email: jessied@freightinvestor.com

Mobile: (+86) 13524516743

Ricky Forman

Email: rickyf@freightinvestor.com **Mobile:** (+44) 7868 708719

Jarryd Smith

Email: jarryds@freightinvestor.com

Mobile: (+65) 8798 4987

Sam Twyford

Email: samt@freightinvestor.com Mobile: (+44) 7729 118643

The information provided in this communication is not intended for retail clients. It is general in nature only and does not constitute advice or an offer to sell, or the solicitation of an offer to purchase any swap or other financial instruments, nor constitute any recommendation on our part. The information has been prepared without considering your investment objectives, financial situation, or knowledge and experience. This material is not a research report and is not intended as such. FIS is not responsible for any trading decisions taken based on this communication. Trading swaps and over-the-counter derivatives, exchange-traded derivatives, and options involve substantial risk and are not suitable for all investors. You are advised to perform an independent investigation to determine whether a transaction is suitable for you. No part of this material may be copied or duplicated in any form by any means or redistributed without our prior written consent. Freight Investor Services Ltd (FIS) is authorised and regulated by the Financial Conduct Authority (FRN: 211452) and is a member of the National Futures Association ("NFA"). Freight Investor Services PTE Ltd ('FIS PTE') is a private limited company, incorporated and registered in Singapore with company number 200603922G, and has subsidiary offices in India and Shanghai. Freight Investor Solutions DMCC ('FIS DMCC') is a private limited company, incorporated and registered in Dubai with company number DMCC1225. Further information about FIS including the location of its offices can be found on our website at freightinvestorservices.com