# FIS

# **Fuel Oil Daily Evening Report**

London +44 20 7090 1134 - info@freightinvestor.com | Singapore +65 6535 5189 - info@freightinvestor.asia | Shanghai +86 21 63012568

# **13 December 2022**

### Oil and Energy Market News

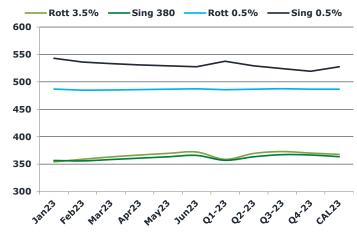
Brent crude futures shot up today to break back above the \$80/bbl mark. Chinese COVID regulations are starting to ease and fears of supply tightness creep into the market. Lower than expected US CPI data that released today, as well as a weaker dollar have also pushed the price up aggressively.

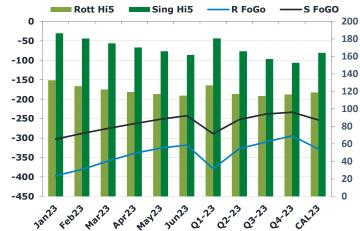
Brent crude futures settled last night at \$77.99/bbl.

In contrast to today's bullish news, investment bank Goldman Sachs has lowered its Q123 Brent crude oil forecast to \$90 per barrel.

#### **Brent**

81.20	Barges 3.5 %	Sing 380cst	Rott 0.5%	Sing 0.5%	Sing Hi5
Jan23	354.10	356.60	486.80	543.00	186
Feb23	358.85	355.85	484.80	536.25	180
Mar23	363.10	358.35	485.30	533.25	175
Apr23	366.60	360.85	485.80	531.00	170
May23	369.60	363.35	486.55	529.25	166
Jun23	372.10	365.85	487.30	527.50	162
Q1-23	358.70	356.95	485.65	537.50	181
Q2-23	369.43	363.35	486.55	529.25	166
Q3-23	372.85	367.27	487.55	524.25	157
Q4-23	370.10	366.60	486.72	519.33	153
CAL23	367.77	363.54	486.61	527.58	164





#### Fuel Oil Market News

Rotterdam 3.5% barges crack dropped \$1.20 on the day to print here at -\$25.50/bbl, as we approach UK market close.

Surprisingly little volatility in the low sulphur cracks, given the spike in crude - with the Euro 0.5% crack trading only a 25c range today and closing out at just 5c lover than settlement. Sing 0.5% crack is printing 15c higher than settlement, at \$4.20/bbl, as we approach the close.

For comments on the EW and Hi5, please see my review on the FIS "Ahead of the Curve" oil and proucts weekly report.

	Rott GOFO	Sing GOFO	R FoGo	S FoGO	Rott Hi5
Jan23	529.57	489.07	-396.75	-302.75	133
Feb23	506.78	468.58	-380.75	-288.25	126
Mar23	481.15	450.07	-359.00	-275.25	122
Apr23	458.47	433.04	-339.25	-263.00	119
May23	442.58	417.50	-325.75	-251.50	117
Jun23	432.90	403.83	-317.75	-242.25	115
Q1-23	505.80	469.26	-378.75	-288.75	127
Q2-23	444.65	418.12	-327.50	-252.25	117
Q3-23	424.82	395.33	-310.00	-238.25	115
Q4-23	410.97	386.31	-294.25	-233.50	117
CAL23	446.57	417.25	-327.75	-253.25	119

# FIS

# **Fuel Oil Daily Evening Report**

London +44 20 7090 1134 - info@freightinvestor.com | Singapore +65 6535 5189 - info@freightinvestor.asia | Shanghai +86 21 63012568

# **13 December 2022**

0.1 Rott GO

#### **TIME SPREADS FUEL**

	Barges 3.5	S 380	Rott 0.5%	Sing 0.5%
Jan23/Feb23	-4.75	0.75	2.00	6.75
Feb23/Mar23	-4.25	-2.50	-0.50	3.00
Mar23/Apr23	-3.50	-2.50	-0.50	2.25
Apr23/May23	-3.00	-2.50	-0.75	1.75
May23/Jun23	-2.50	-2.50	-0.75	1.75
Q1-23/Q2-23	-6.40	-14.75	-0.90	8.25
Q2-23/Q3-23	-3.42	-15.33	-1.00	5.00
Q3-23/Q4-23	2.75	-3.17	0.83	4.92
CAL23/CAL24	-6.75	-9.00	7.6	19.80
EW CDDEAD				

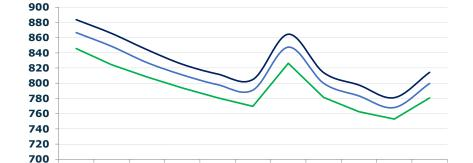
#### **GASOIL CURVES**

.=			
	Rott 0.1	SGO 10ppm	ICE GO
Jan23	866.7	845.7	883.7
Feb23	848.6	824.4	865.6
Mar23	827.3	808.4	844.3
Apr23	811.1	793.9	825.1
May23	798.2	780.9	812.2
Jun23	791.0	769.7	805.0
Q1-23	847.5	826.2	864.5
Q2-23	800.1	781.5	814.1
Q3-23	783.3	762.6	797.7
Q4-23	768.1	752.9	781.1
CAL23	799.8	780.8	814.3

SGO 10ppm

#### **EW SPREAD**

	EW380	EW0.5%
Jan23	2.50	56.20
Feb23	-3.00	51.45
Mar23	-4.75	47.95
Apr23	-5.75	45.20
May23	-6.25	42.70
Jun23	-6.25	40.20
Q1-23	-1.75	51.85
Q2-23	-6.08	42.70
Q3-23	-5.58	36.70
Q4-23	-3.50	32.62
CAL23	-2.75	40.97



-ICE LSGO

#### **Contact US:**

## **Luke Longhurst**

Email: lukel@freightinvestor.com Mobile: (+44) 7966 968761

#### Jessie Deng

Email: jessied@freightinvestor.com

Mobile: (+86) 13524516743

#### **Ricky Forman**

Email: rickyf@freightinvestor.com Mobile: (+44) 7868 708719

#### **Jarryd Smith**

Email: jarryds@freightinvestor.com

Mobile: (+65) 8798 4987

## Sam Twyford

Email: samt@freightinvestor.com Mobile: (+44) 7729 118643 The information provided in this communication is not intended for retail clients. It is general in nature only and does not constitute advice or an offer to sell, or the solicitation of an offer to purchase any swap or other financial instruments, nor constitute any recommendation on our part. The information has been prepared without considering your investment objectives, financial situation, or knowledge and experience. This material is not a research report and is not intended as such. FIS is not responsible for any trading decisions taken based on this communication. Trading swaps and over-the-counter derivatives, exchange-traded derivatives, and options involve substantial risk and are not suitable for all investors. You are advised to perform an independent investigation to determine whether a transaction is suitable for you. No part of this material may be copied or duplicated in any form by any means or redistributed without our prior written consent. Freight Investor Services Ltd (FIS) is authorised and regulated by the Financial Conduct Authority (FRN: 211452) and is a member of the National Futures Association ("NFA"). Freight Investor Services PTE Ltd ("FIS PTE") is a private limited company, incorporated and registered in Singapore with company number 200603922G, and has subsidiary offices in India and Shanghai. Freight Investor Solutions DMCC ("FIS DMCC") is a private limited company, incorporated and registered in Dubai with company number DMCC1225. Further information about FIS including the location of its offices can be found on our website at freightinvestorservices.com