FIS

Fuel Oil Daily Evening Report

London +44 20 7090 1134 - info@freightinvestor.com | Singapore +65 6535 5189 - info@freightinvestor.asia | Shanghai +86 21 63012568

05 January 2023

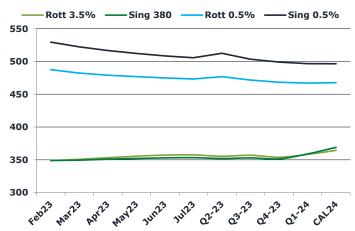
Oil and Energy Market News

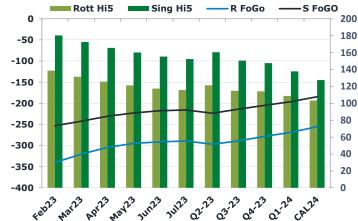
Brent crude futures steadied today, after yesterday's trading saw a 5% drop in price. The shutting down of a large fuel pipeline in the US provided support to prices from the supply side and capped losses that have stemmed from worries about global economic demand growth.

Russia's Arctic crude grades that used to be sold in European markets prior to the EU embargo, are now being heavily bought up at a discount by India and China - the two biggest buyers of Russian oil since the invasion of Ukraine.

Brent

79.13	Barges 3.5 %	Sing 380cst	Rott 0.5%	Sing 0.5%	Sing Hi5
Feb23	348.80	349.05	487.55	529.45	180
Mar23	350.80	349.55	482.30	522.20	173
Apr23	353.30	351.05	479.05	516.70	166
May23	355.55	352.05	476.80	512.20	160
Jun23	357.30	353.05	474.80	508.45	155
Jul23	357.55	353.30	473.30	505.70	152
Q2-23	355.50	352.05	476.90	512.45	160
Q3-23	357.00	353.00	471.75	503.50	151
Q4-23	354.00	351.50	468.25	499.00	148
Q1-24	358.25	359.00	467.00	496.75	138
CAL24	364.50	369.00	467.75	496.50	128





Fuel Oil Market News

US DoE Oil Inventories (W/W) 30-Dec were released as follows (bbls):

- Crude: +1.694M (est +1.500M; prev +718K)
- Distillate: -1.427M (est -1.173M; prev +283K)
- Cushing: +244K (prev -195K)
- Gasoline: -346K (est -1.000M; prev -3.105M)

Rotterdam 3.5% barges crack continued to strengthen through the day, trading in the market last at -\$24.30/bbl, the high of the day.

	Rott GOFO	Sing GOFO	R FoGo	S FoGO	Rott Hi5
Feb23	478.73	433.48	-340.00	-253.00	139
Mar23	452.12	415.10	-320.50	-242.50	132
Apr23	429.88	396.47	-304.25	-230.75	126
May23	416.37	382.80	-295.00	-222.75	121
Jun23	408.72	372.86	-291.25	-217.50	118
Jul23	405.12	368.14	-289.25	-215.75	116
Q2-23	418.20	384.01	-296.75	-223.50	121
Q3-23	403.75	364.59	-289.00	-214.00	115
Q4-23	392.50	352.19	-278.25	-204.75	114
Q1-24	377.50	333.76	-268.75	-196.00	109
CAL24	358.50	312.03	-255.25	-184.50	103

| EMISSIONS | OIL | FERROUS | FREIGHT | AGRI | METALS | ENERGY | PHYSICAL FREIGHT |

FIS

Fuel Oil Daily Evening Report

London +44 20 7090 1134 - info@freightinvestor.com | Singapore +65 6535 5189 - info@freightinvestor.asia | Shanghai +86 21 63012568

05 January 2023

TIME SPREADS FUEL

	Barges 3.5	S 380	Rott 0.5%	Sing 0.5%
Feb23/Mar23	-2.00	-0.50	5.25	7.25
Mar23/Apr23	-2.50	-1.50	3.25	5.50
Apr23/May23	-2.25	-1.00	2.25	4.50
May23/Jun23	-1.75	-1.00	2.00	3.75
Jun23/Jul23	-0.25	-0.25	1.50	2.75
Q2-23/Q3-23	-0.95	-14.75	5.15	8.95
Q3-23/Q4-23	3.00	-15.33	3.50	4.50
Q4-23/Q1-24	-4.25	-3.17	1.25	2.25
CAL24/CAL25	-8.75	-8.50	-15.5	-21.00

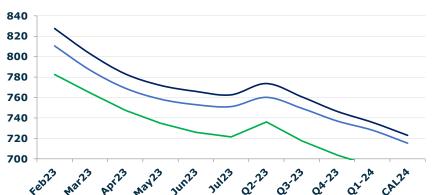
GASOIL CURVES

	Rott 0.1	SGO 10ppm	ICE GO
Feb23	810.5	782.5	827.5
Mar23	786.9	764.7	802.9
Apr23	769.2	747.5	783.2
May23	758.4	734.9	771.9
Jun23	753.0	725.9	766.0
Jul23	751.2	721.4	762.7
Q2-23	760.2	736.1	773.7
Q3-23	749.5	717.6	760.8
Q4-23	737.1	703.7	746.5
Q1-24	728.1	692.8	735.8
CAL24	715.3	681.0	723.0

EW SPREAD

	EW380	EW0.5%
Feb23	0.25	41.90
Mar23	-1.25	39.90
Apr23	-2.25	37.65
May23	-3.50	35.40
Jun23	-4.25	33.65
Jul23	-4.25	32.40
Q2-23	-3.45	35.55
Q3-23	-4.00	31.75
Q4-23	-2.50	30.75
Q1-24	0.75	29.75
CAL24	4.50	28.75





Contact US:

Luke Longhurst

Email: lukel@freightinvestor.com Mobile: (+44) 7966 968761

Jessie Deng

Email: j essied@freight investor.com

Mobile: (+86) 13524516743

Ricky Forman

Email: rickyf@freightinvestor.com Mobile: (+44) 7868 708719

Jarryd Smith

Email: jarryds@freightinvestor.com

Mobile: (+65) 8798 4987

Sam Twyford

Email: samt@freightinvestor.com Mobile: (+44) 7729 118643

The information provided in this communication is not intended for retail clients. It is general in nature only and does not constitute advice or an offer to sell, or the solicitation of an offer to purchase any swap or other financial instruments, nor constitute any recommendation on our part. The information has been prepared without considering your investment objectives, financial situation, or knowledge and experience. This material is not a research report and is not intended as such. FIS is not responsible for any trading decisions taken based on this communication. Trading swaps and over-the-counter derivatives, exchange-traded derivatives, and options involve substantial risk and are not suitable for all investors. You are advised to perform an independent investigation to determine whether a transaction is suitable for you. No part of this material may be copied or duplicated in any form by any means or redistributed without our prior written consent. Freight Investor Services Ltd (FIS) is authorised and regulated by the Financial Conduct Authority (FRN: 211452) and is a member of the National Futures Association ("NFA"). Freight Investor Services PTE Ltd ("FIS PTE") is a private limited company, incorporated and registered in Singapore with company number 200603922G, and has subsidiary offices in India and Shanghai. Freight Investor Solutions DMCC ("FIS DMCC") is a private limited company, incorporated and registered in Dubai with company number DMCC1225. Further information about FIS including the location of its offices can be