| EMISSIONS | OIL | FERROUS | FREIGHT | AGRI | METALS | ENERGY | PHYSICAL FREIGHT |

# **Fuel Oil Daily Evening Report**

London +44 20 7090 1134 - info@freightinvestor.com | Singapore +65 6535 5189 - info@freightinvestor.asia | Shanghai +86 21 63012568

## 10 January 2023

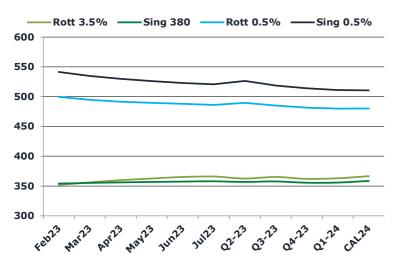
**Brent** 

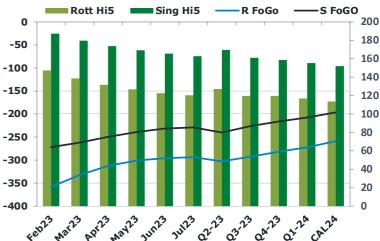
### **Oil and Energy Market News**

The Russian Government are carefully watching their crude prices as their flagship crude grade (Urals) is currently trading at around half the price of the international benchmark. On Friday, the Urals was selling at \$37.80/bbl at Primorsk. The extremely low price paired with the limited pool of buyers is likely to be hurting the Kremlin's budget.

Brent crude futures have traded across a \$1.80 range so far today, hitting an intraday high of \$80.58/bbl at 1405 GMT after a sharp 50 cent spike.

80.36	Barges 3.5 %	Sing 380cst	Rott 0.5%	Sing 0.5%	Sing Hi5
Feb23	352.15	354.15	499.50	541.40	187
Mar23	356.15	355.15	494.75	534.65	180
Apr23	359.90	356.15	491.50	529.90	174
May23	362.65	356.90	489.50	526.15	169
Jun23	365.15	357.40	487.75	522.90	166
Jul23	365.90	357.90	486.25	520.65	163
Q2-23	362.50	356.80	489.60	526.30	170
Q3-23	365.25	357.75	485.00	518.75	161
Q4-23	362.00	355.50	481.75	514.00	159
Q1-24	363.00	355.75	480.00	511.00	155
CAL24	366.50	358.50	480.25	510.50	152





#### **Fuel Oil Market News**

As we approach the UK market close, the cracks are trading as follows (vs Monday settlement):

- Rotterdam 3.5% barge crack: -\$25.15/bbl (-5c)
- Euro 0.5% crack: -\$2.00/bbl (+30c)
- Sing 0.5% crack: \$4.60/bbl (+15c)

Sing spreads for high and low sulphur grades remain fairly unchanged on the day. Feb23/Mar23 contract for Euro 0.5% is up 50 cents, trading last at \$5.00/mt.

	Rott GOFO	Sing GOFO	R FoGo	S FoGO	Rott Hi5
Feb23	505.44	458.94	-358.00	-271.75	147
Mar23	471.20	441.55	-332.50	-262.00	139
Apr23	444.01	423.41	-312.50	-249.75	132
May23	427.81	408.14	-301.00	-239.00	127
Jun23	418.24	396.83	-295.75	-231.25	123
Jul23	413.73	391.86	-293.50	-229.00	120
Q2-23	430.10	409.43	-303.00	-240.00	127
Q3-23	412.25	387.54	-292.50	-226.50	120
Q4-23	401.50	374.77	-281.75	-216.25	120
Q1-24	389.25	362.72	-272.25	-207.50	117
CAL24	372.75	348.24	-259.00	-196.25	114

| EMISSIONS | <mark>OIL</mark> | FERROUS | FREIGHT | AGRI | METALS | ENERGY | PHYSICAL FREIGHT |

# $\mathbf{S} = \mathbf{S}$ Fuel Oil Daily Evening Report

London +44 20 7090 1134 - info@freightinvestor.com | Singapore +65 6535 5189 - info@freightinvestor.asia | Shanghai +86 21 63012568

# 10 January 2023

## TIME SPREADS FUEL

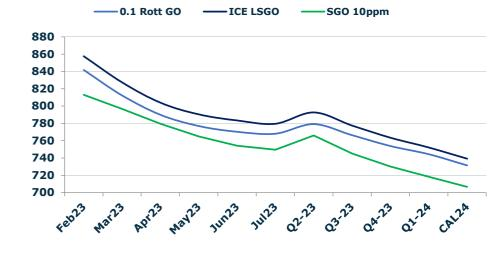
	Barges 3.5	S 380	Rott 0.5%	Sing 0.5%
Feb23/Mar23	-4.00	-1.00	4.75	6.75
Mar23/Apr23	-3.75	-1.00	3.25	4.75
Apr23/May23	-2.75	-0.75	2.00	3.75
May23/Jun23	-2.50	-0.50	1.75	3.25
Jun23/Jul23	-0.75	-0.50	1.50	2.25
Q2-23/Q3-23	-0.95	-14.75	4.60	7.55
Q3-23/Q4-23	3.25	-15.33	3.25	4.75
Q4-23/Q1-24	-1.00	-3.17	1.75	3.00
CAL24/CAL25	-9.25	-9.00	-8.5	5.00

#### **GASOIL CURVES**

	Rott 0.1	SGO 10ppm	ICE GO
Feb23	841.6	813.1	857.6
Mar23	812.4	796.7	827.4
Apr23	789.9	779.6	803.9
May23	777.0	765.0	790.5
Jun23	770.4	754.2	783.4
Jul23	768.1	749.8	779.6
Q2-23	779.1	766.2	792.6
Q3-23	766.4	745.3	777.5
Q4-23	753.9	730.3	763.5
Q1-24	744.5	718.5	752.3
CAL24	731.5	706.7	739.3
			-

### EW SPREAD

	EW380	EW0.5%
Feb23	2.00	41.90
Mar23	-1.00	39.90
Apr23	-3.75	38.40
May23	-5.75	36.65
Jun23	-7.75	35.15
Jul23	-8.00	34.40
Q2-23	-5.70	36.70
Q3-23	-7.50	33.75
Q4-23	-6.50	32.25
Q1-24	-7.25	31.00
CAL24	-7.00	30.25



### Contact US:

Luke Longhurst Email: lukel@freightinvestor.com Mobile: (+44) 7966 968761

#### Jessie Deng

Email: jessied@freightinvestor.com Mobile: (+86) 13524516743

#### Ricky Forman Email: rickyf@freightinvestor.com

Mobile: (+44) 7868 708719

#### Jarryd Smith

Email: jarryds@freightinvestor.com Mobile: (+65) 8798 4987 Sam Twyford Email: samt@freightinvestor.com Mobile: (+44) 7729 118643

The information provided in this communication is not intended for retail clients. It is general in nature only and does not constitute advice or an offer to sell, or the solicitation of an offer to purchase any swap or other financial instruments, nor constitute any recommendation on our part. The information has been prepared without considering your investment objectives, financial situation, or knowledge and experience. This material is not a research report and is not intended as such. FIS is not responsible for any trading decisions taken based on this communication. Trading swaps and over-the-counter derivatives, exchange-traded derivatives, and options involve substantial risk and are not suitable for all investors. You are advised to perform an independent investigation to determine whether a transaction is suitable for you. No part of this material may be copied or duplicated in any form by any means or redistributed without our prior written consent. Freight Investor Services Ltd (FIS) is authorised and regulated by the Financial Conduct Authority (FRN: 211452) and is a member of the National Futures Association ("NFA"). Freight Investor Services PTE Ltd ('FIS PTE') is a private limited company, incorporated and registered in Singapore with company number 200603922G, and has subsidiary offices in India and Shanghai. Freight Investor Solutions DMCC ('FIS DMCC') is a private limited company, incorporated and registered in Dubai with company number DMCC1225. Further information about FIS including the location of its offices can be