EMISSIONS | OIL | FERROUS | FREIGHT | AGRI | METALS | ENERGY | PHYSICAL FREIGHT |

FIS

Fuel Oil Daily Evening Report

London +44 20 7090 1134 - info@freightinvestor.com | Singapore +65 6535 5189 - info@freightinvestor.asia | Shanghai +86 21 63012568

20 January 2023

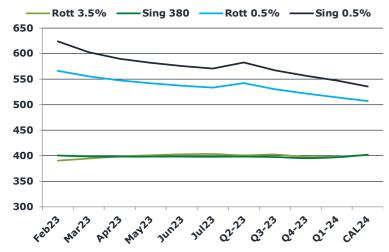
Oil and Energy Market News

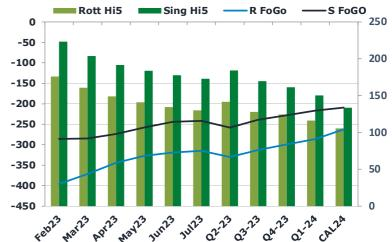
Despite inventory builds, higher crude has dragged gasoline pump prices up for US consumers. Gasoline prices rose to \$3.392 per gallon on average today. That's up from \$3.379 per gallon yesterday and \$3.285 a week ago.

Unipec, the largest trader of oil in China has purchased 9 million barrels of Abu Dhabi's crude for Mar23 delivery - a sign of a resurgence in Chinese demand for Q223.

Brent

86.99	Barges 3.5 %	Sing 380cst	Rott 0.5%	Sing 0.5%	Sing Hi5
Feb23	390.45	400.45	566.35	623.80	223
Mar23	394.70	398.70	555.35	602.55	204
Apr23	398.45	398.20	547.60	589.80	192
May23	400.95	398.20	541.85	581.80	184
Jun23	402.70	398.20	537.10	575.80	178
Jul23	403.20	397.95	533.35	570.80	173
Q2-23	400.75	398.20	542.20	582.45	184
Q3-23	402.25	397.50	530.25	567.00	170
Q4-23	397.75	395.25	522.00	556.50	161
Q1-24	398.25	397.00	514.50	547.25	150
CAL24	401.50	402.00	507.00	535.50	134





Fuel Oil Market News

The Euro 0.5% crack had the most notable push in the market today, up to an intraday high of \$2.30/bbl after the US market opened – up \$1.30 on the day.

The high sulphur EW widened dramatically today, trading last in the market at \$10.00/mt – up \$5.00 from settlement, making arbitrage from Europe to Asia more attractive, although freight rates remain high.

	Rott GOFO	Sing GOFO	R FoGo	S FoGO	Rott Hi5
Feb23	571.68	509.18	-395.75	-285.75	176
Mar23	531.84	488.58	-371.25	-284.75	161
Apr23	493.35	465.24	-344.25	-273.75	149
May23	467.69	441.02	-326.75	-257.50	141
Jun23	453.63	421.65	-319.25	-244.00	134
Jul23	444.69	414.45	-314.50	-241.50	130
Q2-23	471.50	442.53	-330.00	-258.25	141
Q3-23	441.00	408.69	-313.00	-239.25	128
Q4-23	423.50	389.22	-299.25	-228.00	124
Q1-24	402.25	367.35	-286.00	-217.00	116
CAL24	367.75	342.73	-262.25	-209.25	106

EMISSIONS | OIL | FERROUS | FREIGHT | AGRI | METALS | ENERGY | PHYSICAL FREIGHT |

FIS

Fuel Oil Daily Evening Report

London +44 20 7090 1134 - info@freightinvestor.com | Singapore +65 6535 5189 - info@freightinvestor.asia | Shanghai +86 21 63012568

20 January 2023

TIME SPREADS FUEL

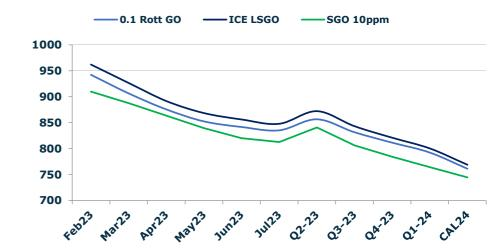
	Barges 3.5	S 380	Rott 0.5%	Sing 0.5%
Feb23/Mar23	-4.25	1.75	11.00	21.25
Mar23/Apr23	-3.75	0.50	7.75	12.75
Apr23/May23	-2.50	0.00	5.75	8.00
May23/Jun23	-1.75	0.00	4.75	6.00
Jun23/Jul23	-0.50	0.25	3.75	5.00
Q2-23/Q3-23	0.70	-14.75	11.95	15.45
Q3-23/Q4-23	4.50	-15.33	8.25	10.50
Q4-23/Q1-24	-0.50	-3.17	7.50	9.25
CAL24/CAL25	-2.75	-7.25	12.8	20.25

GASOIL CURVES

	Rott 0.1	SGO 10ppm	ICE GO
Feb23	942.1	909.6	962.1
Mar23	906.5	887.3	926.5
Apr23	875.8	863.4	891.8
May23	852.6	839.2	868.6
Jun23	841.8	819.9	856.3
Jul23	835.4	812.4	847.9
Q2-23	856.8	840.7	872.3
Q3-23	831.6	806.2	843.3
Q4-23	811.7	784.5	821.3
Q1-24	792.7	764.4	800.5
CAL24	761.6	744.7	769.3

EW SPREAD

_		
	EW380	EW0.5%
Feb23	10.00	57.45
Mar23	4.00	47.20
Apr23	-0.25	42.20
May23	-2.75	39.95
Jun23	-4.50	38.70
Jul23	-5.25	37.45
Q2-23	-2.55	40.25
Q3-23	-4.75	36.75
Q4-23	-2.50	34.50
Q1-24	-1.25	32.75
CAL24	0.00	28.50



Contact US:

Luke Longhurst

Email: lukel@freightinvestor.com Mobile: (+44) 7966 968761

Jessie Deng

Email: jessied@freightinvestor.com

Mobile: (+86) 13524516743

Ricky Forman

Email: rickyf@freightinvestor.com

Mobile: (+44) 7868 708719

Jarryd Smith

Email: jarryds@freightinvestor.com

Mobile: (+65) 8798 4987

Sam Twyford

Email: samt@freightinvestor.com

Mobile: (+44) 7729 118643

The information provided in this communication is not intended for retail clients. It is general in nature only and does not constitute advice or an offer to sell, or the solicitation of an offer to purchase any swap or other financial instruments, nor constitute any recommendation on our part. The information has been prepared without considering your investment objectives, financial situation, or knowledge and experience. This material is not a research report and is not intended as such. FIS is not responsible for any trading decisions taken based on this communication. Trading swaps and over-the-counter derivatives, exchange-traded derivatives, and options involve substantial risk and are not suitable for all investors. You are advised to perform an independent investigation to determine whether a transaction is suitable for you. No part of this material may be copied or duplicated in any form by any means or redistributed without our prior written consent. Freight Investor Services Ltd (FIS) is authorised and regulated by the Financial Conduct Authority (FRN: 211452) and is a member of the National Futures Association ("NFA"). Freight Investor Services PTE Ltd ('FIS PTE') is a private limited company, incorporated and registered in Singapore with company number 200603922G, and has subsidiary offices in India and Shanghai. Freight Investor Solutions DMCC ('FIS DMCC') is a private limited company, incorporated and registered in Dubai with company number DMCC1225. Further information about FIS including the location of its offices can be