| EMISSIONS | OIL | FERROUS | FREIGHT | AGRI | METALS | ENERGY | PHYSICAL FREIGHT |

Fuel Oil Daily Evening Report

London +44 20 7090 1134 - info@freightinvestor.com | Singapore +65 6535 5189 - info@freightinvestor.asia | Shanghai +86 21 63012568

26 January 2023

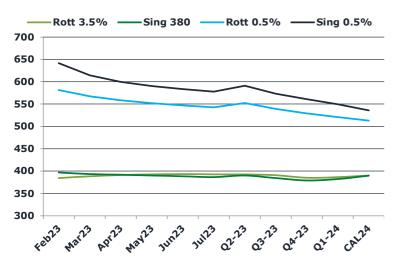
Bront

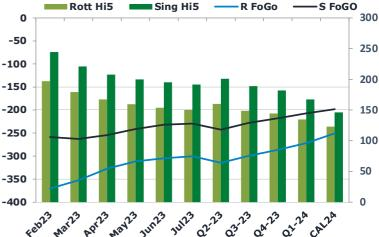
Oil and Energy Market News

Brent crude futures rose after very choppy trading as optimism over China's fuel demand outweighed countering factors, with Beijing opening its borders for the first time in three years. As well as this, positive US data showed a solid pace of spending for the nation in Q422.

Japanese and South Korean buyers have renewed long term contracts in Russian LNG project Sakhalin-2. The project could see double the revenue in 2023 compared to before Russia's invasion of Ukraine.

Dient					
87.42	Barges 3.5 %	Sing 380cst	Rott 0.5%	Sing 0.5%	Sing Hi5
Feb23	384.55	396.80	581.40	641.40	245
Mar23	388.30	393.55	567.40	614.40	221
Apr23	391.30	391.80	558.40	599.40	208
May23	392.80	390.30	551.90	590.15	200
Jun23	393.30	388.55	546.90	583.65	195
Jul23	392.80	386.55	542.90	577.90	191
Q2-23	392.50	390.20	552.40	591.05	201
Q3-23	390.75	384.50	539.25	573.25	189
Q4-23	385.25	379.00	529.25	561.00	182
Q1-24	386.50	382.25	520.75	549.50	167
CAL24	390.25	389.75	513.00	536.00	146





Fuel Oil Market News

Low sulphur cracks are stronger into UK close, with the Sing 0.5% crack up 50 cents at \$13.60/bbl and the Euro 0.5% crack trading \$4.00/bbl, up a humble 5 cents.

Conversely, Rotterdam 3.5% barges crack has weakened by 20 cents, printing in the market at -\$26.70/bbl.

Low sulphur front month spreads saw a squeeze today, with the Sing 0.5% Feb23/Mar23 spread up over 2 bucks from this this morning, making it a more inviting time to roll contracts.

	Rott GOFO	Sing GOFO	R FoGo	S FoGO	Rott Hi5
Feb23	567.28	503.03	-370.50	-258.50	197
Mar23	531.41	483.56	-352.25	-262.75	179
Apr23	494.85	462.22	-327.75	-254.50	167
May23	470.61	440.99	-311.50	-241.25	159
Jun23	458.24	427.10	-304.75	-232.00	154
Jul23	450.72	420.90	-300.50	-229.50	150
Q2-23	474.55	443.46	-314.75	-242.50	160
Q3-23	448.00	416.62	-299.50	-227.75	149
Q4-23	430.50	399.90	-286.50	-218.00	144
Q1-24	406.25	374.54	-272.00	-207.25	134
CAL24	373.25	344.35	-250.50	-198.00	123

| EMISSIONS | <mark>OIL</mark> | FERROUS | FREIGHT | AGRI | METALS | ENERGY | PHYSICAL FREIGHT |

$\mathbf{S} = \mathbf{S}$ Fuel Oil Daily Evening Report

London +44 20 7090 1134 - info@freightinvestor.com | Singapore +65 6535 5189 - info@freightinvestor.asia | Shanghai +86 21 63012568

26 January 2023

TIME SPREADS FUEL

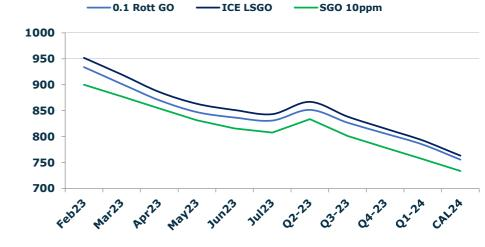
	Barges 3.5	S 380	Rott 0.5%	Sing 0.5%
Feb23/Mar23	-3.75	3.25	14.00	27.00
Mar23/Apr23	-3.00	1.75	9.00	15.00
Apr23/May23	-1.50	1.50	6.50	9.25
May23/Jun23	-0.50	1.75	5.00	6.50
Jun23/Jul23	0.50	2.00	4.00	5.75
Q2-23/Q3-23	5.70	-14.75	13.15	17.80
Q3-23/Q4-23	5.50	-15.33	10.00	12.25
Q4-23/Q1-24	-1.25	-3.17	8.50	11.50
CAL24/CAL25	-4.00	-10.25	28.8	21.75

GASOIL CURVES

	Rott 0.1	SGO 10ppm	ICE GO
Feb23	933.8	899.8	951.8
Mar23	901.7	877.1	919.7
Apr23	870.2	854.0	886.2
May23	847.4	831.3	863.4
Jun23	837.0	815.6	851.5
Jul23	831.0	807.5	843.5
Q2-23	851.6	833.7	867.1
Q3-23	827.2	801.1	838.8
Q4-23	806.2	778.9	815.8
Q1-24	785.0	756.8	792.8
CAL24	755.8	734.1	763.5

EW SPREAD

	EW380	EW0.5%
Feb23	12.25	60.00
Mar23	5.25	47.00
Apr23	0.50	41.00
May23	-2.50	38.25
Jun23	-4.75	36.75
Jul23	-6.25	35.00
Q2-23	-2.30	38.65
Q3-23	-6.25	34.00
Q4-23	-6.25	31.75
Q1-24	-4.25	28.75
CAL24	-2.50	23.00



Contact US:

Luke Longhurst Email: lukel@freightinvestor.com Mobile: (+44) 7966 968761

Jessie Deng

Email: jessied@freightinvestor.com Mobile: (+86) 13524516743

Ricky Forman

Email: rickyf@freightinvestor.com Mobile: (+44) 7868 708719

Jarryd Smith

Email: jarryds@freightinvestor.com Mobile: (+65) 8798 4987 Sam Twyford Email: samt@freightinvestor.com Mobile: (+44) 7729 118643

The information provided in this communication is not intended for retail clients. It is general in nature only and does not constitute advice or an offer to sell, or the solicitation of an offer to purchase any swap or other financial instruments, nor constitute any recommendation on our part. The information has been prepared without considering your investment objectives, financial situation, or knowledge and experience. This material is not a research report and is not intended as such. FIS is not responsible for any trading decisions taken based on this communication. Trading swaps and over-the-counter derivatives, exchange-traded derivatives, and options involve substantial risk and are not suitable for all investors. You are advised to perform an independent investigation to determine whether a transaction is suitable for you. No part of this material may be copied or duplicated in any form by any means or redistributed without our prior written consent. Freight Investor Services Ltd (FIS) is authorised and regulated by the Financial Conduct Authority (FRN: 211452) and is a member of the National Futures Association ("NFA"). Freight Investor Services PTE Ltd ('FIS PTE') is a private limited company, incorporated and registered in Singapore with company number 200603922G, and has subsidiary offices in India and Shanghai. Freight Investor Solutions DMCC ('FIS DMCC') is a private limited company, incorporated and registered in Dubai with company number DMCC1225. Further information about FIS including the location of its offices can be