| EMISSIONS | OIL | FERROUS | FREIGHT | AGRI | METALS | ENERGY | PHYSICAL FREIGHT |

Fuel Oil Daily Morning Report

London +44 20 7090 1134 - info@freightinvestor.com | Singapore +65 6535 5189 - info@freightinvestor.asia | Shanghai +86 21 63012568

08 February 2023

Bront

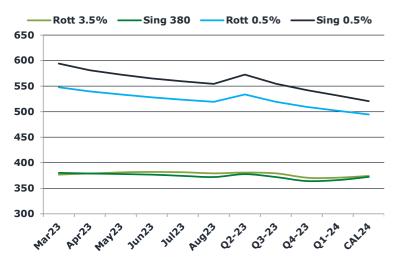
Oil and Energy Market News

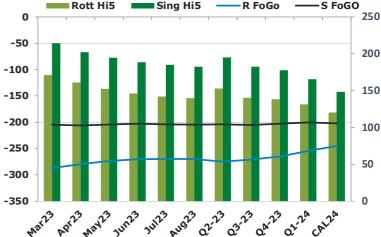
The latest numbers from the API show that US crude oil inventories fell by 2.2MMbbls last week. The numbers were more bearish for refined products, with gasoline and distillate fuel oil inventories increasing by 5.3MMbbls and 1.1MMbbls respectively. The EIA will release its weekly inventory numbers later today at 1530 GMT.

Loadings of Russia's flagship Urals crude using ship-toship (STS) transfers in the Mediterranean surged eight times in January from December.

Brent crude settled almost \$3 higher on the day last night at \$83.69/bbl.

Dient					
83.92	Barges 3.5 %	Sing 380cst	Rott 0.5%	Sing 0.5%	Sing Hi5
Mar23	376.85	380.10	547.95	594.30	214
Apr23	378.85	378.85	539.70	581.05	202
May23	381.10	377.85	533.70	572.30	194
Jun23	382.10	376.60	528.20	565.05	188
Jul23	381.35	374.35	523.45	559.30	185
Aug23	379.35	371.85	519.20	554.30	182
Q2-23	380.75	377.75	533.75	572.75	195
Q3-23	379.25	372.00	519.50	554.50	183
Q4-23	370.75	364.25	509.00	542.00	178
Q1-24	370.75	366.00	502.00	531.50	166
CAL24	374.25	372.25	494.50	520.50	148





Fuel Oil Market News

Some back-end Rotterdam 3.5% spreads are trading in the market on screen as far back as Jul24/Aug24 from Dec23/Jan24.

Low sulphur cracks are soaring again this morning, with Sing up 80 cents to \$10.00/bbl and Euro up 45 cents at \$2.70/bbl.

Traders told Platts that firm gasoline demand would continue to pull some blend stocks away from the LSFO pool, supporting the marine fuel market to an extent.

	Rott GOFO	Sing GOFO	R FoGo	S FoGO	Rott Hi5
Mar23	458.09	418.84	-287.00	-204.75	171
Apr23	440.88	408.54	-280.00	-206.25	161
May23	426.28	398.74	-273.75	-204.25	153
Jun23	416.71	391.42	-270.50	-203.00	146
Jul23	412.19	388.83	-270.00	-204.00	142
Aug23	410.13	387.23	-270.25	-204.75	140
Q2-23	428.00	398.91	-275.00	-204.00	153
Q3-23	411.25	387.90	-271.00	-205.50	140
Q4-23	403.50	380.75	-265.25	-203.00	138
Q1-24	385.75	365.96	-254.50	-200.50	131
CAL24	365.25	350.40	-245.00	-202.25	120

| EMISSIONS | <mark>OIL</mark> | FERROUS | FREIGHT | AGRI | METALS | ENERGY | PHYSICAL FREIGHT |

\mathbf{SIS} Fuel Oil Daily Morning Report

London +44 20 7090 1134 - info@freightinvestor.com | Singapore +65 6535 5189 - info@freightinvestor.asia | Shanghai +86 21 63012568

08 February 2023

TIME SPREADS FUEL

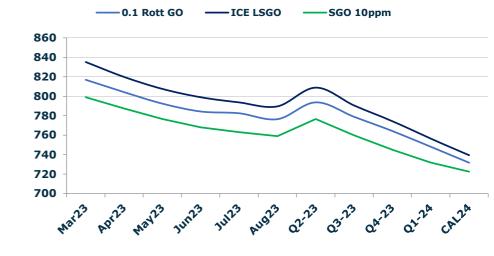
	Barges 3.5	S 380	Rott 0.5%	Sing 0.5%
Mar23/Apr23	-2.00	1.25	8.25	13.25
Apr23/May23	-2.25	1.00	6.00	8.75
May23/Jun23	-1.00	1.25	5.50	7.25
Jun23/Jul23	0.75	2.25	4.75	5.75
Jul23/Aug23	2.00	2.50	4.25	5.00
Q2-23/Q3-23	5.75	-14.75	14.25	18.25
Q3-23/Q4-23	8.50	-15.33	10.50	12.50
Q4-23/Q1-24	0.00	-3.17	7.00	10.50
CAL24/CAL25	-1.25	-3.75	14.0	21.00

GASOIL CURVES

	Rott 0.1	SGO 10ppm	ICE GO
Mar23	816.9	798.9	834.9
Apr23	804.2	787.4	819.7
May23	792.4	776.6	807.4
Jun23	784.3	768.0	798.8
Jul23	782.5	763.2	793.5
Aug23	776.5	759.1	789.5
Q2-23	793.8	776.7	808.8
Q3-23	779.0	759.9	790.5
Q4-23	764.3	745.0	774.3
Q1-24	748.3	732.0	756.5
CAL24	731.8	722.7	739.5
			-

EW SPREAD

	EW380	EW0.5%
Mar23	3.25	46.35
Apr23	0.00	41.35
May23	-3.25	38.60
Jun23	-5.50	36.85
Jul23	-7.00	35.85
Aug23	-7.50	35.10
Q2-23	-3.00	39.00
Q3-23	-7.25	35.00
Q4-23	-6.50	33.00
Q1-24	-4.75	29.50
CAL24	-2.50	26.00



Contact US:

Luke Longhurst Email: lukel@freightinvestor.com Mobile: (+44) 7966 968761

Jessie Deng

Email: jessied@freightinvestor.com Mobile: (+86) 13524516743

Ricky Forman Email: rickyf@freightinvestor.com

Mobile: (+44) 7868 708719

Jarryd Smith

Email: jarryds@freightinvestor.com Mobile: (+65) 8798 4987 Sam Twyford Email: samt@freightinvestor.com Mobile: (+44) 7729 118643

The information provided in this communication is not intended for retail clients. It is general in nature only and does not constitute advice or an offer to sell, or the solicitation of an offer to purchase any swap or other financial instruments, nor constitute any recommendation on our part. The information has been prepared without considering your investment objectives, financial situation, or knowledge and experience. This material is not a research report and is not intended as such. FIS is not responsible for any trading decisions taken based on this communication. Trading swaps and over-the-counter derivatives, exchange-traded derivatives, and options involve substantial risk and are not suitable for all investors. You are advised to perform an independent investigation to determine whether a transaction is suitable for you. No part of this material may be copied or duplicated in any form by any means or redistributed without our prior written consent. Freight Investor Services Ltd (FIS) is authorised and regulated by the Financial Conduct Authority (FRN: 211452) and is a member of the National Futures Association ("NFA"). Freight Investor Services PTE Ltd ('FIS PTE') is a private limited company, incorporated and registered in Singapore with company number 200603922G, and has subsidiary offices in India and Shanghai. Freight Investor Solutions DMCC ('FIS DMCC') is a private limited company, incorporated and registered in Dubai with company number DMCC1225. Further information about FIS including the location of its offices can be