EMISSIONS | OIL | FERROUS | FREIGHT | AGRI | METALS | ENERGY | PHYSICAL FREIGHT |

# FIS

## **Fuel Oil Daily Evening Report**

London +44 20 7090 1134 - info@freightinvestor.com | Singapore +65 6535 5189 - info@freightinvestor.asia | Shanghai +86 21 63012568

### **09 February 2023**

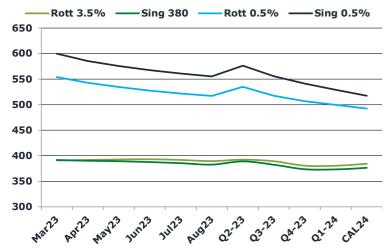
### Oil and Energy Market News

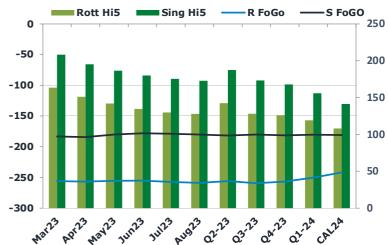
Kazakhstan is banning exports of fuels across all modes of transport for four months to ensure stable domestic supply. The ban commences 18<sup>th</sup> February and will hurt European importers in a time when the EU bloc has turned to alternate suppliers of fuels after embargos on Russia.

Brent crude futures were choppy today, trading across a range of \$2.50/bbl and touching a high of \$85.50/bbl in the prompt Apr23 contract. Upon US opening, the market saw a steep drop to \$83.05/bbl after the countries oil inventories hit their highest levels in months.

### **Brent**

84.27	Barges 3.5 %	Sing 380cst	Rott 0.5%	Sing 0.5%	Sing Hi5
Mar23	390.65	391.65	554.15	599.90	208
Apr23	391.65	390.15	542.90	585.40	195
May23	392.65	389.15	534.65	575.65	187
Jun23	393.15	387.65	527.65	567.65	180
Jul23	391.65	385.40	521.65	560.90	176
Aug23	389.40	382.65	517.15	555.40	173
Q2-23	392.50	389.00	535.00	576.25	187
Q3-23	389.25	382.50	517.50	555.75	173
Q4-23	380.50	373.50	506.75	541.25	168
Q1-24	380.50	373.25	499.75	529.00	156
CAL24	384.25	376.25	492.25	517.50	141





### Fuel Oil Market News

The Rotterdam 3.5% barges crack persistently strengthened today, despite spells of roofing crude. Its printing a dollar stronger here at -\$22.30/bbl as Russian HSFO supplies have been diverted East.

Low sulphur cracks remained relatively unchanged from this morning's spike. \$10.70/bbl and \$3.45/bbl in the Sing and Euro into the close, respectively.

	Rott GOFO	Sing GOFO	R FoGo	S FoGO	Rott Hi5
Mar23	419.53	391.53	-256.00	-183.25	164
Apr23	407.98	379.62	-256.75	-184.25	151
May23	397.48	366.84	-255.50	-180.25	142
Jun23	389.84	357.91	-255.25	-178.00	135
Jul23	387.31	354.57	-257.25	-179.00	130
Aug23	386.74	352.85	-259.00	-180.00	128
Q2-23	398.50	369.04	-256.00	-181.75	143
Q3-23	387.75	353.19	-259.50	-180.00	128
Q4-23	383.00	349.15	-256.75	-181.50	126
Q1-24	369.50	336.36	-250.25	-180.50	119
CAL24	350.00	322.19	-242.00	-181.00	108

EMISSIONS | OIL | FERROUS | FREIGHT | AGRI | METALS | ENERGY | PHYSICAL FREIGHT |

# FIS

## **Fuel Oil Daily Evening Report**

London +44 20 7090 1134 - info@freightinvestor.com | Singapore +65 6535 5189 - info@freightinvestor.asia | Shanghai +86 21 63012568

### **09 February 2023**

#### **TIME SPREADS FUEL**

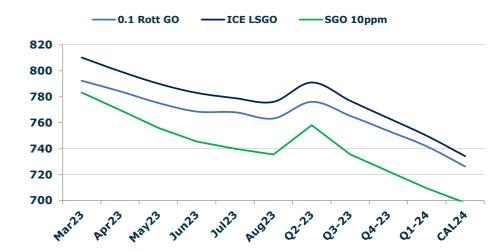
	Barges 3.5	S 380	Rott 0.5%	Sing 0.5%
Mar23/Apr23	-1.00	1.50	11.25	14.50
Apr23/May23	-1.00	1.00	8.25	9.75
May23/Jun23	-0.50	1.50	7.00	8.00
Jun23/Jul23	1.50	2.25	6.00	6.75
Jul23/Aug23	2.25	2.75	4.50	5.50
Q2-23/Q3-23	6.50	-14.75	17.50	20.50
Q3-23/Q4-23	8.75	-15.33	10.75	14.50
Q4-23/Q1-24	0.00	-3.17	7.00	12.25
CAL24/CAL25	0.25	-2.25	3.3	20.00
EW CDDEAD				

#### **GASOIL CURVES**

	Rott 0.1	SGO 10ppm	ICE GO
Mar23	792.2	783.2	810.2
Apr23	784.1	769.8	799.6
May23	775.1	756.0	790.1
Jun23	768.5	745.6	783.0
Jul23	768.0	740.0	779.0
Aug23	763.1	735.5	776.1
Q2-23	776.0	758.0	791.0
Q3-23	765.3	735.7	777.0
Q4-23	753.5	722.7	763.5
Q1-24	741.8	709.6	750.0
CAL24	726.3	698.4	734.3

### **EW SPREAD**

	EW380	EW0.5%
Mar23	1.00	45.75
Apr23	-1.50	42.50
May23	-3.50	41.00
Jun23	-5.50	40.00
Jul23	-6.25	39.25
Aug23	-6.75	38.25
Q2-23	-3.50	41.25
Q3-23	-6.75	38.25
Q4-23	-7.00	34.50
Q1-24	-7.25	29.25
CAL24	-3.00	25.25



### Contact US:

**Luke Longhurst** 

Email: lukel@freightinvestor.com Mobile: (+44) 7966 968761

Jessie Deng

Email: jessied@freightinvestor.com

Mobile: (+86) 13524516743

**Ricky Forman** 

Email: rickyf@freightinvestor.com

Mobile: (+44) 7868 708719

**Jarryd Smith** 

Email: jarryds@freightinvestor.com

Mobile: (+65) 8798 4987

Sam Twyford

Email: samt@freightinvestor.com

Mobile: (+44) 7729 118643

The information provided in this communication is not intended for retail clients. It is general in nature only and does not constitute advice or an offer to sell, or the solicitation of an offer to purchase any swap or other financial instruments, nor constitute any recommendation on our part. The information has been prepared without considering your investment objectives, financial situation, or knowledge and experience. This material is not a research report and is not intended as such. FIS is not responsible for any trading decisions taken based on this communication. Trading swaps and over-the-counter derivatives, exchange-traded derivatives, and options involve substantial risk and are not suitable for all investors. You are advised to perform an independent investigation to determine whether a transaction is suitable for you. No part of this material may be copied or duplicated in any form by any means or redistributed without our prior written consent. Freight Investor Services Ltd (FIS) is authorised and regulated by the Financial Conduct Authority (FRN: 211452) and is a member of the National Futures Association ("NFA"). Freight Investor Services PTE Ltd ('FIS PTE') is a private limited company, incorporated and registered in Singapore with company number 200603922G, and has subsidiary offices in India and Shanghai. Freight Investor Solutions DMCC ('FIS DMCC') is a private limited company, incorporated and registered in Dubai with company number DMCC1225. Further information about FIS including the location of its offices can be