EMISSIONS | OIL | FERROUS | FREIGHT | AGRI | METALS | ENERGY | PHYSICAL FREIGHT |

FIS

Fuel Oil Daily Morning Report

London +44 20 7090 1134 - info@freightinvestor.com | Singapore +65 6535 5189 - info@freightinvestor.asia | Shanghai +86 21 63012568

10 February 2023

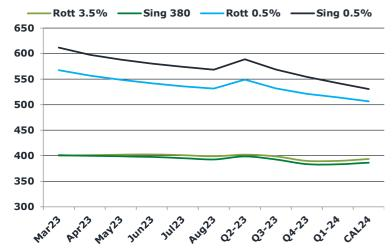
Oil and Energy Market News

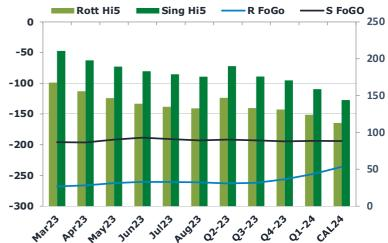
The responsible investment group, ShareAction, has sent letters to Credit Agricole, Barclays, BNP Paribas, Societe Generale and Deutsche Bank in which it urged the major banks to stop funding oil and gas projects. The consensus is that such projects jeopardize the transition to cleaner energy.

Brent crude futures settled last night at \$84.50/bbl and are set for a weekly gain, especially after this morning's announcement from Russian Deputy Prime Minister Novak that they will be cutting production in March by 500,000 barrels per day. The news caused the market to roof to well over the \$86/bbl mark.

Brent

86.62	Barges 3.5 %	Sing 380cst	Rott 0.5%	Sing 0.5%	Sing Hi5
Mar23	400.05	401.05	567.65	611.80	211
Apr23	401.05	399.80	556.90	597.55	198
May23	402.05	398.80	548.65	588.30	190
Jun23	402.55	397.55	541.65	580.55	183
Jul23	401.05	395.30	535.90	574.05	179
Aug23	398.80	392.80	531.40	568.55	176
Q2-23	402.00	398.75	549.00	588.75	190
Q3-23	398.75	392.75	531.75	568.75	176
Q4-23	390.00	383.50	521.00	554.25	171
Q1-24	390.00	383.25	514.00	542.00	159
CAL24	393.50	386.50	506.50	530.50	144





Fuel Oil Market News

Rotterdam 3.5% barges crack is 50 cents weaker this morning at -\$23.25/bbl, on this stronger crude.

Gasoil inventories in the ARA region continue to grow. Last week, stocks increased by 169kt to 2.49 million tonnes. This takes inventories in the region back above the 5-year average and helps to explain why we have seen a lot of weakness in middle distillate cracks recently.

	Rott GOFO	Sing GOFO	R FoGo	S FoGO	Rott Hi5
Mar23	435.50	406.50	-268.00	-195.75	168
Apr23	421.75	393.97	-266.00	-196.25	156
May23	409.16	381.34	-262.50	-191.75	147
Jun23	399.63	371.41	-260.50	-188.50	139
Jul23	395.53	369.57	-260.75	-190.75	135
Aug23	393.77	368.71	-261.25	-193.00	133
Q2-23	410.00	381.64	-263.00	-191.75	147
Q3-23	395.00	369.01	-262.00	-193.00	133
Q4-23	387.25	365.23	-256.25	-194.50	131
Q1-24	371.50	352.44	-247.50	-193.75	124
CAL24	349.00	338.01	-236.00	-194.00	113

EMISSIONS | OIL | FERROUS | FREIGHT | AGRI | METALS | ENERGY | PHYSICAL FREIGHT |

FIS

Fuel Oil Daily Morning Report

London +44 20 7090 1134 - info@freightinvestor.com | Singapore +65 6535 5189 - info@freightinvestor.asia | Shanghai +86 21 63012568

10 February 2023

TIME SPREADS FUEL

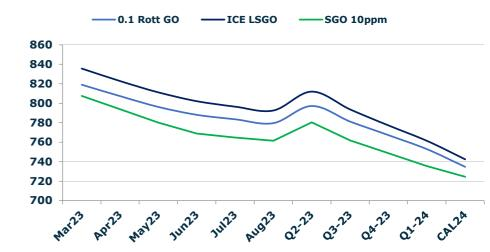
	Barges 3.5	S 380	Rott 0.5%	Sing 0.5%
Mar23/Apr23	-1.00	1.25	10.75	14.25
Apr23/May23	-1.00	1.00	8.25	9.25
May23/Jun23	-0.50	1.25	7.00	7.75
Jun23/Jul23	1.50	2.25	5.75	6.50
Jul23/Aug23	2.25	2.50	4.50	5.50
Q2-23/Q3-23	6.00	-14.75	17.25	20.00
Q3-23/Q4-23	8.75	-15.33	10.75	14.50
Q4-23/Q1-24	0.00	-3.17	7.00	12.25
				_
CAL24/CAL25	0.25	-2.50	8.3	26.50

GASOIL CURVES

	Rott 0.1	SGO 10ppm	ICE GO
Mar23	819.1	807.6	835.6
Apr23	807.3	793.8	822.8
May23	796.2	780.1	811.2
Jun23	788.2	769.0	802.2
Jul23	783.6	764.9	796.6
Aug23	779.6	761.5	792.6
Q2-23	797.3	780.4	812.0
Q3-23	781.3	761.8	793.8
Q4-23	767.3	748.7	777.3
Q1-24	753.0	735.7	761.5
CAL24	734.8	724.5	742.5

EW SPREAD

	EW380	EW0.5%
Mar23	1.00	44.15
Apr23	-1.25	40.65
May23	-3.25	39.65
Jun23	-5.00	38.90
Jul23	-5.75	38.15
Aug23	-6.00	37.15
Q2-23	-3.25	39.75
Q3-23	-6.00	37.00
Q4-23	-6.50	33.25
Q1-24	-6.75	28.00
CAL24	-3.25	24.00



Contact US:

Luke Longhurst

Email: lukel@freightinvestor.com Mobile: (+44) 7966 968761

Jessie Deng

Email: jessied@freightinvestor.com Mobile: (+86) 13524516743 **Ricky Forman**

Email: rickyf@freightinvestor.com **Mobile:** (+44) 7868 708719

Jarryd Smith

Email: jarryds@freightinvestor.com

Mobile: (+65) 8798 4987

Sam Twyford

Email: samt@freightinvestor.com Mobile: (+44) 7729 118643

The information provided in this communication is not intended for retail clients. It is general in nature only and does not constitute advice or an offer to sell, or the solicitation of an offer to purchase any swap or other financial instruments, nor constitute any recommendation on our part. The information has been prepared without considering your investment objectives, financial situation, or knowledge and experience. This material is not a research report and is not intended as such. FIS is not responsible for any trading decisions taken based on this communication. Trading swaps and over-the-counter derivatives, exchange-traded derivatives, and options involve substantial risk and are not suitable for all investors. You are advised to perform an independent investigation to determine whether a transaction is suitable for you. No part of this material may be copied or duplicated in any form by any means or redistributed without our prior written consent. Freight Investor Services Ltd (FIS) is authorised and regulated by the Financial Conduct Authority (FRN: 211452) and is a member of the National Futures Association ("NFA"). Freight Investor Services PTE Ltd ('FIS PTE') is a private limited company, incorporated and registered in Singapore with company number 200603922G, and has subsidiary offices in India and Shanghai. Freight Investor Solutions DMCC ('FIS DMCC') is a private limited company, incorporated and registered in Dubai with company number DMCC1225. Further information about FIS including the location of its offices can be