EMISSIONS | OIL | FERROUS | FREIGHT | AGRI | METALS | ENERGY | PHYSICAL FREIGHT |

FIS

Fuel Oil Daily Evening Report

London +44 20 7090 1134 - info@freightinvestor.com | Singapore +65 6535 5189 - info@freightinvestor.asia | Shanghai +86 21 63012568

10 February 2023

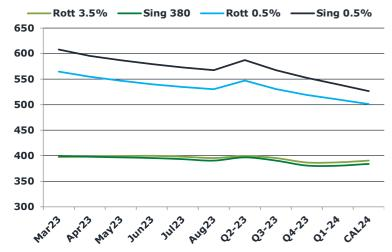
Oil and Energy Market News

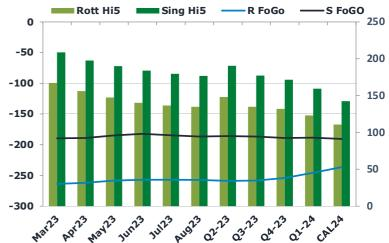
Brent crude futures hit daily highs of \$86.90/bbl on news that Russia is going to cut oil production by 500,000 barrels per day in March (5% of output).

Goldman Sachs is still expecting Brent crude prices to hit \$100/bbl this year, however, they have pushed back their prediction of when this will happen from mid-2023 to December. This change of forecast came in the same note in which the bank cut its average 2023 Brent price prediction from \$98/bbl to \$92/bbl.

Brent

86.42	Barges 3.5 %	Sing 380cst	Rott 0.5%	Sing 0.5%	Sing Hi5
Mar23	397.30	399.55	564.60	608.10	209
Apr23	398.30	398.05	554.60	595.60	198
May23	399.30	396.80	546.85	586.85	190
Jun23	399.80	395.55	540.10	579.35	184
Jul23	398.05	393.30	534.60	572.85	180
Aug23	395.55	390.55	530.35	567.35	177
Q2-23	399.25	396.75	547.25	587.25	191
Q3-23	395.50	390.50	530.50	567.50	177
Q4-23	386.75	380.75	518.75	552.25	172
Q1-24	387.00	380.50	510.25	539.75	159
CAL24	390.50	384.00	501.25	526.50	143





Fuel Oil Market News

The Chinese were sellers of the Sing 380cst grade during their night window, particularly in the Apr23 and Aug23 contracts.

Low sulphur cracks came off today by 70 cents in the Sing and 60 cents in the Euro, printing \$9.80/bbl and \$2.80/bbl into UK close, respectively.

ExxonMobil oil major is reported to be creating a global trading division of business to compete with Shell and BP in the energy derivatives market.

	Rott GOFO	Sing GOFO	R FoGo	S FoGO	Rott Hi5
Mar23	431.06	398.06	-263.75	-189.50	167
Apr23	418.24	386.52	-262.00	-189.00	156
May23	406.12	375.11	-258.50	-185.00	148
Jun23	397.18	365.93	-257.00	-182.25	140
Jul23	393.53	364.08	-257.00	-184.50	137
Aug23	392.02	363.48	-257.25	-186.75	135
Q2-23	407.00	376.19	-259.00	-185.75	148
Q3-23	393.25	363.81	-258.25	-186.75	135
Q4-23	386.00	360.53	-254.00	-189.00	132
Q1-24	369.00	347.74	-245.75	-188.50	123
CAL24	347.25	333.06	-236.50	-190.50	111

EMISSIONS | OIL | FERROUS | FREIGHT | AGRI | METALS | ENERGY | PHYSICAL FREIGHT |

FIS

Fuel Oil Daily Evening Report

London +44 20 7090 1134 - info@freightinvestor.com | Singapore +65 6535 5189 - info@freightinvestor.asia | Shanghai +86 21 63012568

10 February 2023

TIME SPREADS FUEL

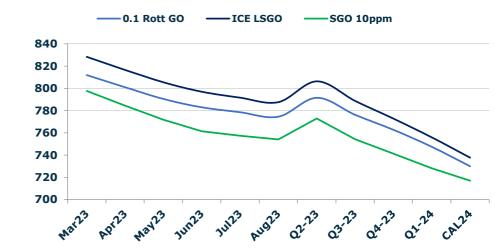
	Barges 3.5	S 380	Rott 0.5%	Sing 0.5%
Mar23/Apr23	-1.00	1.50	10.00	12.50
Apr23/May23	-1.00	1.25	7.75	8.75
May23/Jun23	-0.50	1.25	6.75	7.50
Jun23/Jul23	1.75	2.25	5.50	6.50
Jul23/Aug23	2.50	2.75	4.25	5.50
Q2-23/Q3-23	6.25	-14.75	16.75	19.75
Q3-23/Q4-23	8.75	-15.33	11.75	15.25
Q4-23/Q1-24	-0.25	-3.17	8.50	12.50
CAL24/CAL25	0.25	-2.50	6.0	25.00

GASOIL CURVES

_			
	Rott 0.1	SGO 10ppm	ICE GO
Mar23	811.9	797.6	828.4
Apr23	801.0	784.6	816.5
May23	790.4	771.9	805.4
Jun23	783.0	761.5	797.0
Jul23	778.6	757.4	791.6
Aug23	774.6	754.0	787.6
Q2-23	791.5	772.9	806.3
Q3-23	776.3	754.3	788.8
Q4-23	762.8	741.3	772.8
Q1-24	747.5	728.2	756.0
CAL24	730.0	717.1	737.8

EW SPREAD

	EW380	EW0.5%
Mar23	2.25	43.50
Apr23	-0.25	41.00
May23	-2.50	40.00
Jun23	-4.25	39.25
Jul23	-4.75	38.25
Aug23	-5.00	37.00
Q2-23	-2.50	40.00
Q3-23	-5.00	37.00
Q4-23	-6.00	33.50
Q1-24	-6.50	29.50
CAL24	-3.25	25.25



Contact US:

Luke Longhurst

Email: lukel@freightinvestor.com Mobile: (+44) 7966 968761

Jessie Deng

Email: jessied@freightinvestor.com

Mobile: (+86) 13524516743

Ricky Forman

Email: rickyf@freightinvestor.com

Mobile: (+44) 7868 708719

Jarryd Smith

Email: jarryds@freightinvestor.com

Mobile: (+65) 8798 4987

Sam Twyford

Email: samt@freightinvestor.com

Mobile: (+44) 7729 118643

The information provided in this communication is not intended for retail clients. It is general in nature only and does not constitute advice or an offer to sell, or the solicitation of an offer to purchase any swap or other financial instruments, nor constitute any recommendation on our part. The information has been prepared without considering your investment objectives, financial situation, or knowledge and experience. This material is not a research report and is not intended as such. FIS is not responsible for any trading decisions taken based on this communication. Trading swaps and over-the-counter derivatives, exchange-traded derivatives, and options involve substantial risk and are not suitable for all investors. You are advised to perform an independent investigation to determine whether a transaction is suitable for you. No part of this material may be copied or duplicated in any form by any means or redistributed without our prior written consent. Freight Investor Services Ltd (FIS) is authorised and regulated by the Financial Conduct Authority (FRN: 211452) and is a member of the National Futures Association ("NFA"). Freight Investor Services PTE Ltd ('FIS PTE') is a private limited company, incorporated and registered in Singapore with company number 200603922G, and has subsidiary offices in India and Shanghai. Freight Investor Solutions DMCC ('FIS DMCC') is a private limited company, incorporated and registered in Dubai with company number DMCC1225. Further information about FIS including the location of its offices can be