EMISSIONS | OIL | FERROUS | FREIGHT | AGRI | METALS | ENERGY | PHYSICAL FREIGHT |

FIS

Fuel Oil Daily Morning Report

London +44 20 7090 1134 - info@freightinvestor.com | Singapore +65 6535 5189 - info@freightinvestor.asia | Shanghai +86 21 63012568

15 February 2023

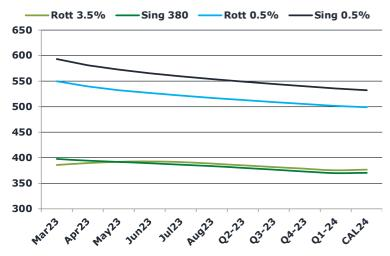
Oil and Energy Market News

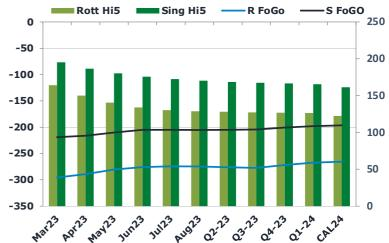
Yesterday, oil and gas company Energean announced that the first ever lifting of an Israeli crude oil cargo had taken place at Energean's Karish offshore field. This marks the first time in history that Israeli oil will be exported to global markets.

Brent crude futures settled lower last night at \$85.58/bbl on news that the US are planning to sell another 26 million barrels from their Strategic Petroleum Reserve. The futures are under further pressure this morning after last night's data release from the American Petroleum Institute showing a build in crude inventories by an impressive 10.5 million barrels.

Brent

84.42	Barges 3.5 %	Sing 380cst	Rott 0.5%	Sing 0.5%	Sing Hi5
Mar23	385.80	397.55	549.65	592.80	195
Apr23	389.55	394.30	539.40	580.80	187
May23	392.05	391.80	532.40	572.05	180
Jun23	392.80	389.30	526.65	565.05	176
Jul23	391.55	386.55	521.65	559.05	173
Aug23	388.55	383.55	517.15	553.80	170
Q2-23	385.05	380.30	512.90	548.80	169
Q3-23	381.80	376.55	508.90	544.05	168
Q4-23	378.55	373.05	505.15	539.55	167
Q1-24	375.30	369.80	501.40	535.30	166
CAL24	376.80	370.55	498.90	531.80	161





Fuel Oil Market News

Rotterdam 3.5% barges crack is strengthening this morning, trading last at -\$23.50/bbl, 30 cents higher than last night's settlement.

Firm gasoline refining margins are pulling blend stocks away from the LFSO complex, thus supporting the market. Traders told Platts that that the Asian low sulphur fuel oil physical market is quite tight for on spec supplies and that higher arbitrage arrivals are only expected in the later part of March.

	Rott GOFO	Sing GOFO	R FoGo	S FoGO	Rott Hi5
Mar23	459.28	414.28	-295.50	-219.00	164
Apr23	439.20	402.63	-289.25	-216.25	150
May23	420.74	390.23	-280.50	-210.00	140
Jun23	409.62	380.81	-275.75	-205.00	134
Jul23	404.42	377.60	-274.25	-205.00	130
Aug23	403.41	375.39	-274.75	-205.25	129
Q2-23	403.79	373.42	-276.00	-205.00	128
Q3-23	404.67	371.96	-277.50	-204.50	127
Q4-23	398.61	367.26	-272.00	-200.75	127
Q1-24	393.54	363.43	-267.50	-198.00	126
CAL24	387.69	357.84	-265.50	-196.50	122

EMISSIONS | OIL | FERROUS | FREIGHT | AGRI | METALS | ENERGY | PHYSICAL FREIGHT |

Fuel Oil Daily Morning Report

London +44 20 7090 1134 - info@freightinvestor.com | Singapore +65 6535 5189 - info@freightinvestor.asia | Shanghai +86 21 63012568

15 February 2023

TIME SPREADS FUEL

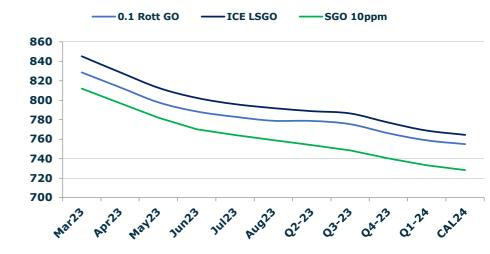
	Barges 3.5	S 380	Rott 0.5%	Sing 0.5%
Mar23/Apr23	-3.75	3.25	10.25	12.00
Apr23/May23	-2.50	2.50	7.00	8.75
May23/Jun23	-0.75	2.50	5.75	7.00
Jun23/Jul23	1.25	2.75	5.00	6.00
Jul23/Aug23	3.00	3.00	4.50	5.25
Q2-23/Q3-23	8.25	7.50	15.50	18.75
Q3-23/Q4-23	10.25	10.25	12.00	14.25
Q4-23/Q1-24	0.50	0.25	8.50	11.00
CAL24/CAL25	1.75	-0.25	14.8	21.75

GASOIL CURVES

	Rott 0.1	SGO 10ppm	ICE GO
Mar23	828.6	811.8	845.1
Apr23	813.3	796.9	828.8
May23	797.8	782.0	812.8
Jun23	788.4	770.1	802.4
Jul23	783.0	764.2	796.0
Aug23	779.0	758.9	792.0
Q2-23	778.8	753.7	788.8
Q3-23	775.5	748.5	786.5
Q4-23	766.2	740.3	777.2
Q1-24	758.8	733.2	768.8
CAL24	755.0	728.4	764.5

EW SPREAD

	EW380	EW0.5%
Mar23	11.75	43.15
Apr23	4.75	41.40
May23	-0.25	39.65
Jun23	-3.50	38.40
Jul23	-5.00	37.40
Aug23	-5.00	36.65
Q2-23	-4.75	35.90
Q3-23	-5.25	35.15
Q4-23	-5.50	34.40
Q1-24	-5.50	33.90
CAL24	-6.25	32.90



Contact US:

Luke Longhurst

Email: lukel@freightinvestor.com Mobile: (+44) 7966 968761

Jessie Deng

Email: jessied@freightinvestor.com

Mobile: (+86) 13524516743

Ricky Forman

Email: rickyf@freightinvestor.com

Mobile: (+44) 7868 708719

Jarryd Smith

Email: jarryds@freightinvestor.com

Mobile: (+65) 8798 4987

Sam Twvford

Email: samt@freightinvestor.com

Mobile: (+44) 7729 118643

The information provided in this communication is not intended for retail clients. It is general in nature only and does not constitute advice or an offer to sell, or the solicitation of an offer to purchase any swap or other financial instruments, nor constitute any recommendation on our part. The information has been prepared without considering your investment objectives, financial situation, or knowledge and experience. This material is not a research report and is not intended as such. FIS is not responsible for any trading decisions taken based on this communication. Trading swaps and over-the-counter derivatives, exchange-traded derivatives, and options involve substantial risk and are not suitable for all investors. You are advised to perform an independent investigation to determine whether a transaction is suitable for you. No part of this material may be copied or duplicated in any form by any means or redistributed without our prior written consent. Freight Investor Services Ltd (FIS) is authorised and regulated by the Financial Conduct Authority (FRN: 211452) and is a member of the National Futures Association ("NFA"). Freight Investor Services PTE Ltd ('FIS PTE') is a private limited company, incorporated and registered in Singapore with company number 200603922G, and has subsidiary offices in India and Shanghai. Freight Investor Solutions DMCC ('FIS DMCC') is a private limited company, incorporated and registered in Dubai with company number DMCC1225. Further information about FIS including the location of its offices can be