Fuel Oil Daily Morning Report

London +44 20 7090 1134 - info@freightinvestor.com | Singapore +65 6535 5189 - info@freightinvestor.asia | Shanghai +86 21 63012568

16 February 2023

Brent

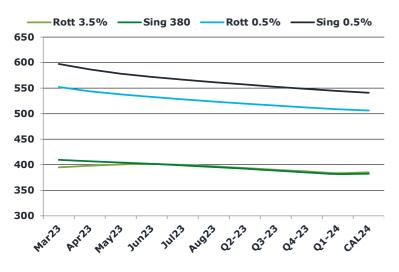
Oil and Energy Market News

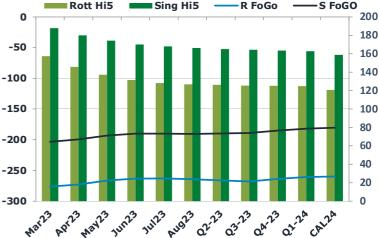
The International Energy Agency said yesterday that global oil demand is set to increase by a massive 2 million barrels per day this year, spearheaded mainly by Chinese resurgence. This would put world oil demand at a record high of 101.9 million barrels per day.

India has cut the levy for crude oil and the export of diesel and jet fuel. The windfall tax was introduced in July last year as Indian refiners took advantage of cheaper Russian oil and the desperate European energy buyers.

Brent crude futures are trading up from a settlement of \$85.38/bbl this morning.

Dieilt					
85.65	Barges 3.5 %	Sing 380cst	Rott 0.5%	Sing 0.5%	Sing Hi5
Mar23	394.75	409.75	552.25	597.30	188
Apr23	398.00	406.75	543.75	586.55	180
May23	400.50	404.25	537.75	578.30	174
Jun23	401.25	401.75	532.75	571.80	170
Jul23	399.75	398.75	528.00	566.55	168
Aug23	397.00	395.50	523.75	561.55	166
Q2-23	393.50	392.25	519.75	557.05	165
Q3-23	390.25	388.50	515.75	552.55	164
Q4-23	387.00	385.00	512.25	548.30	163
Q1-24	383.75	381.75	508.50	544.30	163
CAL24	385.25	382.50	506.00	541.05	159





Fuel Oil Market News

A Maersk Tanker ship was denied entry into a Spanish port after it was found that its oil cargoes were previously held by a Russian flagged vessel. The importing of Russian oil products into the EU bloc is prohibited.

Rotterdam 3.5% barges crack is trading actively this morning, printing last at -\$23.00/bbl, up 60 cents from last night's settlement.

	Rott GOFO	Sing GOFO	R FoGo	S FoGO	Rott Hi5
Mar23	433.75	390.75	-276.25	-203.25	158
Apr23	418.57	379.22	-272.75	-199.50	146
May23	403.61	367.20	-266.25	-193.25	137
Jun23	394.75	360.01	-263.25	-190.00	132
Jul23	391.32	357.80	-263.00	-190.00	128
Aug23	391.04	356.58	-264.25	-190.50	127
Q2-23	392.32	354.61	-266.00	-189.75	126
Q3-23	393.55	353.15	-268.00	-189.00	126
Q4-23	388.89	348.45	-263.75	-185.25	125
Q1-24	385.53	344.62	-260.75	-182.00	125
CAL24	380.68	339.03	-260.00	-180.50	121

| EMISSIONS | <mark>OIL</mark> | FERROUS | FREIGHT | AGRI | METALS | ENERGY | PHYSICAL FREIGHT |

\mathbf{SIS} Fuel Oil Daily Morning Report

London +44 20 7090 1134 - info@freightinvestor.com | Singapore +65 6535 5189 - info@freightinvestor.asia | Shanghai +86 21 63012568

16 February 2023

TIME SPREADS FUEL

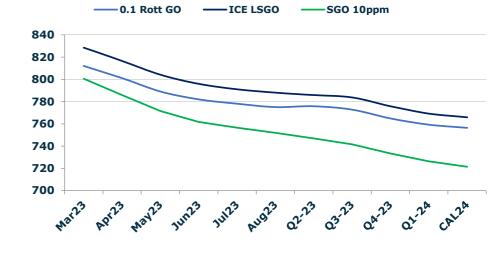
Barges 3.5	S 380	Rott 0.5%	Sing 0.5%
-3.25	3.00	8.50	10.75
-2.50	2.50	6.00	8.25
-0.75	2.50	5.00	6.50
1.50	3.00	4.75	5.25
2.75	3.25	4.25	5.00
8.75	7.50	14.25	17.25
10.50	10.25	11.50	13.25
0.25	0.25	8.50	10.25
1.75	-0.25	13.5	18.75
	-3.25 -2.50 -0.75 1.50 2.75 8.75 10.50 0.25	-3.25 3.00 -2.50 2.50 -0.75 2.50 1.50 3.00 2.75 3.25 8.75 7.50 10.50 10.25 0.25 0.25	-3.25 3.00 8.50 -2.50 2.50 6.00 -0.75 2.50 5.00 1.50 3.00 4.75 2.75 3.25 4.25 8.75 7.50 14.25 10.50 10.25 11.50 0.25 0.25 8.50

GASOIL CURVES

	Rott 0.1	SGO 10ppm	ICE GO
Mar23	812.0	800.5	828.5
Apr23	801.1	786.0	816.6
May23	789.1	771.4	804.1
Jun23	782.0	761.8	796.0
Jul23	778.1	756.5	791.1
Aug23	775.0	752.1	788.0
Q2-23	775.8	746.9	785.8
Q3-23	772.8	741.6	783.8
Q4-23	764.9	733.5	775.9
Q1-24	759.3	726.4	769.3
CAL24	756.4	721.5	765.9
	-		-

EW SPREAD

	EW380	EW0.5%
Mar23	15.00	45.05
Apr23	8.75	42.80
May23	3.75	40.55
Jun23	0.50	39.05
Jul23	-1.00	38.55
Aug23	-1.50	37.80
Q2-23	-1.25	37.30
Q3-23	-1.75	36.80
Q4-23	-2.00	36.05
Q1-24	-2.00	35.80
CAL24	-2.75	35.05



Contact US:

Luke Longhurst Email: lukel@freightinvestor.com Mobile: (+44) 7966 968761

Jessie Deng

Email: jessied@freightinvestor.com Mobile: (+86) 13524516743

Ricky Forman

Email: rickyf@freightinvestor.com Mobile: (+44) 7868 708719

Jarryd Smith

Email: jarryds@freightinvestor.com Mobile: (+65) 8798 4987 Sam Twyford Email: samt@freightinvestor.com Mobile: (+44) 7729 118643

The information provided in this communication is not intended for retail clients. It is general in nature only and does not constitute advice or an offer to sell, or the solicitation of an offer to purchase any swap or other financial instruments, nor constitute any recommendation on our part. The information has been prepared without considering your investment objectives, financial situation, or knowledge and experience. This material is not a research report and is not intended as such. FIS is not responsible for any trading decisions taken based on this communication. Trading swaps and over-the-counter derivatives, exchange-traded derivatives, and options involve substantial risk and are not suitable for all investors. You are advised to perform an independent investigation to determine whether a transaction is suitable for you. No part of this material may be copied or duplicated in any form by any means or redistributed without our prior written consent. Freight Investor Services Ltd (FIS) is authorised and regulated by the Financial Conduct Authority (FRN: 211452) and is a member of the National Futures Association ("NFA"). Freight Investor Services PTE Ltd ('FIS PTE') is a private limited company, incorporated and registered in Singapore with company number 200603922G, and has subsidiary offices in India and Shanghai. Freight Investor Solutions DMCC ('FIS DMCC') is a private limited company, incorporated and registered in Dubai with company number DMCC1225. Further information about FIS including the location of its offices can be