EMISSIONS | OIL | FERROUS | FREIGHT | AGRI | METALS | ENERGY | PHYSICAL FREIGHT |

# FIS

## **Fuel Oil Daily Evening Report**

London +44 20 7090 1134 - info@freightinvestor.com | Singapore +65 6535 5189 - info@freightinvestor.asia | Shanghai +86 21 63012568

### **16 February 2023**

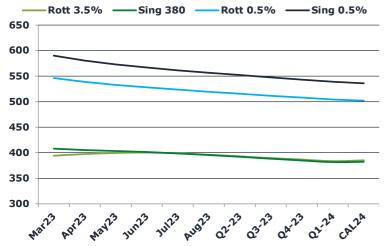
### Oil and Energy Market News

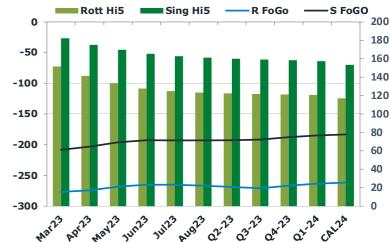
German utility giant Uniper has sold its United Arab Emirates refinery to a consortium of Montfort and the private office of Sheikh Ahmed Dalmook Al Maktoum for an amount that has not been announced. The refinery processes crude into marine fuel oil and the sale comes as part of the conditions under which the EU will grant Uniper with a bail out of over 50 billion euros.

After choppy trading, Brent crude futures are trading just above settlement of \$85.38/bbl as the market tussles between bearish US stockpile data and bullish Chinese reopening, with an outlook of future supply tightness.

### **Brent**

85.60	Barges 3.5 %	Sing 380cst	Rott 0.5%	Sing 0.5%	Sing Hi5
Mar23	394.35	408.10	546.15	590.25	182
Apr23	397.35	405.35	538.65	580.50	175
May23	399.60	403.35	532.90	573.00	170
Jun23	400.35	401.35	528.15	566.75	165
Jul23	398.85	398.60	523.65	561.25	163
Aug23	396.10	395.35	519.40	556.50	161
Q2-23	392.85	392.10	515.40	552.00	160
Q3-23	389.60	388.35	511.40	547.50	159
Q4-23	386.60	384.85	507.90	543.25	158
Q1-24	383.60	381.60	504.40	539.00	157
CAL24	385.10	382.35	502.15	535.75	153





### Fuel Oil Market News

Rotterdam 3.5% barges crack traded a range of \$1 today amid the turbulent crude swings. Trading last at - \$23.10/bbl from a previous settlement of -\$23.58/bbl.

Low sulphur cracks were heavily sold off in the European window, possibly influenced by the comments from The Fed that they were not ready to say if a bigger rate hike was needed at the next FOMC meeting as growth is expected to slow appreciably this year.

Sing 0.5% crack down 90 cents at \$7.50/bbl and Euro 0.5% crack down 80 cents at \$0.85/bbl.

	Rott GOFO	Sing GOFO	R FoGo	S FoGO	Rott Hi5
Mar23	428.57	390.32	-276.75	-208.25	152
Apr23	415.51	378.17	-274.25	-203.00	141
May23	401.61	365.64	-268.25	-196.00	133
Jun23	393.15	357.96	-265.25	-192.50	128
Jul23	389.93	355.49	-265.25	-192.75	125
Aug23	390.03	354.27	-266.75	-193.00	123
Q2-23	391.31	352.31	-268.75	-192.50	123
Q3-23	392.58	350.84	-270.75	-191.75	122
Q4-23	387.90	346.15	-266.50	-187.75	121
Q1-24	384.09	342.32	-263.25	-185.00	121
CAL24	378.84	336.73	-261.75	-183.25	117

EMISSIONS | OIL | FERROUS | FREIGHT | AGRI | METALS | ENERGY | PHYSICAL FREIGHT |

# FIS

## **Fuel Oil Daily Evening Report**

London +44 20 7090 1134 - info@freightinvestor.com | Singapore +65 6535 5189 - info@freightinvestor.asia | Shanghai +86 21 63012568

### **16 February 2023**

#### **TIME SPREADS FUEL**

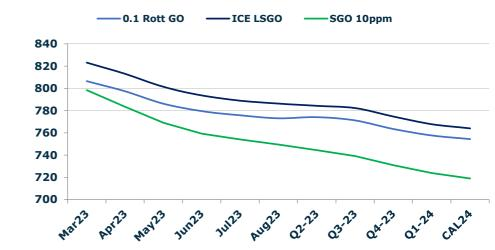
	Barges 3.5	S 380	Rott 0.5%	Sing 0.5%
Mar23/Apr23	-3.00	2.75	7.50	9.75
Apr23/May23	-2.25	2.00	5.75	7.50
May23/Jun23	-0.75	2.00	4.75	6.25
Jun23/Jul23	1.50	2.75	4.50	5.50
Jul23/Aug23	2.75	3.25	4.25	4.75
Q2-23/Q3-23	8.00	7.50	13.75	17.00
Q3-23/Q4-23	10.25	10.25	11.50	13.25
Q4-23/Q1-24	0.50	0.25	7.75	10.25
CAL24/CAL25	1.75	-0.25	11.3	13.75

#### **GASOIL CURVES**

1			
	Rott 0.1	SGO 10ppm	ICE GO
Mar23	806.4	798.4	822.9
Apr23	797.4	783.5	812.9
May23	786.2	769.0	801.2
Jun23	779.5	759.3	793.5
Jul23	775.8	754.1	788.8
Aug23	773.1	749.6	786.1
Q2-23	774.2	744.4	784.2
Q3-23	771.2	739.2	782.2
Q4-23	763.5	731.0	774.5
Q1-24	757.7	723.9	767.7
CAL24	754.4	719.1	763.9

### **EW SPREAD**

	EW380	EW0.5%
Mar23	13.75	44.10
Apr23	8.00	41.85
May23	3.75	40.10
Jun23	1.00	38.60
Jul23	-0.25	37.60
Aug23	-0.75	37.10
Q2-23	-0.75	36.60
Q3-23	-1.25	36.10
Q4-23	-1.75	35.35
Q1-24	-2.00	34.60
CAL24	-2.75	33.60



### Contact US:

**Luke Longhurst** 

Email: lukel@freightinvestor.com Mobile: (+44) 7966 968761

Jessie Deng

Email: jessied@freightinvestor.com Mobile: (+86) 13524516743 **Ricky Forman** 

Email: rickyf@freightinvestor.com

Mobile: (+44) 7868 708719

**Jarryd Smith** 

Email: jarryds@freightinvestor.com

Mobile: (+65) 8798 4987

Sam Twyford

 $\textbf{Email:} \ samt@freightinvestor.com$ 

Mobile: (+44) 7729 118643

The information provided in this communication is not intended for retail clients. It is general in nature only and does not constitute advice or an offer to sell, or the solicitation of an offer to purchase any swap or other financial instruments, nor constitute any recommendation on our part. The information has been prepared without considering your investment objectives, financial situation, or knowledge and experience. This material is not a research report and is not intended as such. FIS is not responsible for any trading decisions taken based on this communication. Trading swaps and over-the-counter derivatives, exchange-traded derivatives, and options involve substantial risk and are not suitable for all investors. You are advised to perform an independent investigation to determine whether a transaction is suitable for you. No part of this material may be copied or duplicated in any form by any means or redistributed without our prior written consent. Freight Investor Services Ltd (FIS) is authorised and regulated by the Financial Conduct Authority (FRN: 211452) and is a member of the National Futures Association ("NFA"). Freight Investor Services PTE Ltd ('FIS PTE') is a private limited company, incorporated and registered in Singapore with company number 200603922G, and has subsidiary offices in India and Shanghai. Freight Investor Solutions DMCC ('FIS DMCC') is a private limited company, incorporated and registered in Dubai with company number DMCC1225. Further information about FIS including the location of its offices can be