EMISSIONS | OIL | FERROUS | FREIGHT | AGRI | METALS | ENERGY | PHYSICAL FREIGHT |

## FIS

## **Fuel Oil Daily Morning Report**

London +44 20 7090 1134 - info@freightinvestor.com | Singapore +65 6535 5189 - info@freightinvestor.asia | Shanghai +86 21 63012568

## **17 February 2023**

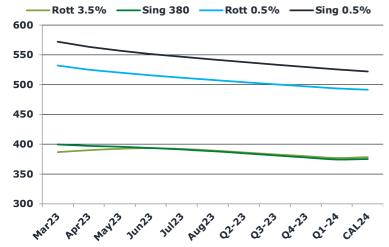
## Oil and Energy Market News

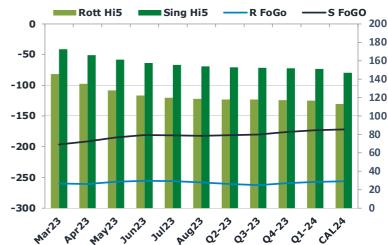
China is expected to import a record amount of crude oil across 2023 as a result of new refineries coming onstream, as well as fuel demand increasing as people travel more after the lifting of the COVID restrictions.

Brent crude futures are tumbling this morning from last night's settlement of \$85.14/bbl. The market is on track for a 2.5% lower finish on the week as strong U.S. economic data heightened concerns that the Federal Reserve would further tighten monetary policy.

### **Brent**

83.59	Barges 3.5 %	Sing 380cst	Rott 0.5%	Sing 0.5%	Sing Hi5
Mar23	386.70	399.70	532.10	572.10	172
Apr23	389.95	397.20	524.85	563.35	166
May23	392.45	395.70	520.10	556.85	161
Jun23	393.45	393.70	515.60	551.35	158
Jul23	391.95	391.20	511.60	546.60	155
Aug23	389.45	388.20	507.85	542.10	154
Q2-23	386.20	384.95	504.10	537.85	153
Q3-23	382.95	381.20	500.60	533.60	152
Q4-23	379.95	377.70	497.10	529.60	152
Q1-24	376.95	374.45	493.60	525.60	151
CAL24	378.45	375.20	491.35	522.10	147





# A turbulent morning in the fuel oil markets as the low sulphur Sing crack is getting sold off massively, vs the high sulphur equivalent strengthening. Sing 0.5% crack traded as low as \$6.50/bbl this morning – weaker by 85 cents from settlement, whilst the Sing 380cst crack is stronger by 40 cents thus tightening the Hi5 spread. The front month Mar23 Sing Hi5 is 10 dollars tighter than last night,

**Fuel Oil Market News** 

Rotterdam 3.5% barges crack traded up to -\$22.20/bbl – up 85 cents from settlement with the much weaker crude.

to the dismay of scrubber fitted vessel owners.

	Rott GOFO	Sing GOFO	R FoGo	S FoGO	Rott Hi5
Mar23	405.03	368.53	-259.75	-196.25	145
Apr23	395.77	357.62	-260.75	-191.50	135
May23	384.64	346.08	-257.00	-185.00	128
Jun23	377.59	338.77	-255.50	-181.00	122
Jul23	375.60	336.80	-256.00	-181.50	120
Aug23	376.47	336.07	-258.00	-182.25	118
Q2-23	378.69	334.11	-260.75	-181.25	118
Q3-23	380.23	332.64	-262.50	-180.25	118
Q4-23	376.58	327.95	-259.50	-176.00	117
Q1-24	373.87	324.12	-257.25	-173.00	117
CAL24	369.27	318.53	-256.25	-171.75	113

EMISSIONS | OIL | FERROUS | FREIGHT | AGRI | METALS | ENERGY | PHYSICAL FREIGHT |

# FIS

## **Fuel Oil Daily Morning Report**

London +44 20 7090 1134 - info@freightinvestor.com | Singapore +65 6535 5189 - info@freightinvestor.asia | Shanghai +86 21 63012568

## **17 February 2023**

#### **TIME SPREADS FUEL**

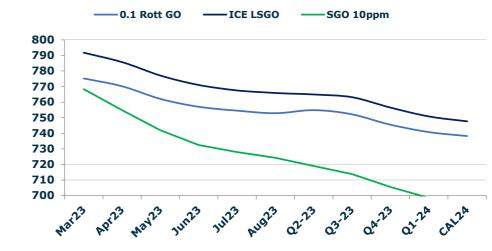
Barges 3.5	S 380	Rott 0.5%	Sing 0.5%
-3.25	2.50	7.25	8.75
-2.50	1.50	4.75	6.50
-1.00	2.00	4.50	5.50
1.50	2.50	4.00	4.75
2.50	3.00	3.75	4.50
7.50	7.50	12.50	15.00
10.25	10.25	10.75	12.75
0.25	0.25	7.75	10.25
1.75	-0.25	12.3	13.00
	-3.25 -2.50 -1.00 1.50 2.50 7.50 10.25 0.25	-3.25 2.50 -2.50 1.50 -1.00 2.00 1.50 2.50 2.50 3.00  7.50 7.50 10.25 10.25 0.25	-3.25     2.50     7.25       -2.50     1.50     4.75       -1.00     2.00     4.50       1.50     2.50     4.00       2.50     3.00     3.75       7.50     7.50     12.50       10.25     10.25     10.75       0.25     0.25     7.75

#### **GASOIL CURVES**

	Rott 0.1	SGO 10ppm	ICE GO
Mar23	775.2	768.2	791.7
Apr23	770.2	754.8	785.7
May23	762.1	741.8	777.1
Jun23	757.0	732.5	771.0
Jul23	754.5	728.0	767.5
Aug23	752.9	724.3	765.9
Q2-23	754.9	719.1	764.9
Q3-23	752.2	713.8	763.2
Q4-23	745.5	705.6	756.5
Q1-24	740.8	698.6	750.8
CAL24	738.2	693.7	747.7

### **EW SPREAD**

,		
	EW380	EW0.5%
Mar23	13.00	40.00
Apr23	7.25	38.50
May23	3.25	36.75
Jun23	0.25	35.75
Jul23	-0.75	35.00
Aug23	-1.25	34.25
Q2-23	-1.25	33.75
Q3-23	-1.75	33.00
Q4-23	-2.25	32.50
Q1-24	-2.50	32.00
CAL24	-3.25	30.75



### Contact US:

Luke Longhurst

Email: lukel@freightinvestor.com Mobile: (+44) 7966 968761

Jessie Deng

Email: jessied@freightinvestor.com Mobile: (+86) 13524516743 **Ricky Forman** 

Email: rickyf@freightinvestor.com

Mobile: (+44) 7868 708719

**Jarryd Smith** 

Email: jarryds@freightinvestor.com

Mobile: (+65) 8798 4987

Sam Twyford

Email: samt@freightinvestor.com

Mobile: (+44) 7729 118643

The information provided in this communication is not intended for retail clients. It is general in nature only and does not constitute advice or an offer to sell, or the solicitation of an offer to purchase any swap or other financial instruments, nor constitute any recommendation on our part. The information has been prepared without considering your investment objectives, financial situation, or knowledge and experience. This material is not a research report and is not intended as such. FIS is not responsible for any trading decisions taken based on this communication. Trading swaps and over-the-counter derivatives, exchange-traded derivatives, and options involve substantial risk and are not suitable for all investors. You are advised to perform an independent investigation to determine whether a transaction is suitable for you. No part of this material may be copied or duplicated in any form by any means or redistributed without our prior written consent. Freight Investor Services Ltd (FIS) is authorised and regulated by the Financial Conduct Authority (FRN: 211452) and is a member of the National Futures Association ("NFA"). Freight Investor Services PTE Ltd ('FIS PTE') is a private limited company, incorporated and registered in Singapore with company number 200603922G, and has subsidiary offices in India and Shanghai. Freight Investor Solutions DMCC ('FIS DMCC') is a private limited company, incorporated and registered in Dubai with company number DMCC1225. Further information about FIS including the location of its offices can be