FIS

Fuel Oil Daily Morning Report

London +44 20 7090 1134 - info@freightinvestor.com | Singapore +65 6535 5189 - info@freightinvestor.asia | Shanghai +86 21 63012568

03 March 2023

Oil and Energy Market News

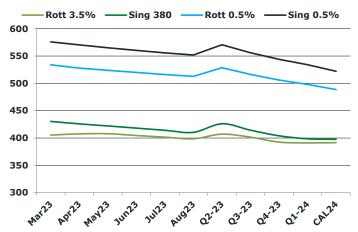
Although trading began with losses in the Brent crude futures, oil prices are set to reverse a streak of weekly losses as Chinese statistical authorities reported that manufacturing activity had grown at the quickest rate in more than 10 years in Feb23. This outwieghed the ten week streak of crude oil inventory builds in the US.

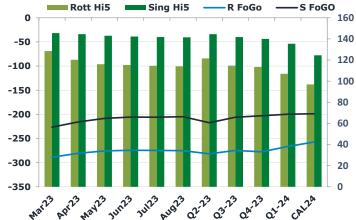
The US Department of Energy plans to begin purchasing oil for the purpose of refilling the Strategic Petroleum Reserve next year.

Front month May23 Brent crude futures settled last night at \$84.75/bbl.

Brent

84.77	Barges 3.5 %	Sing 380cst	Rott 0.5%	Sing 0.5%	Sing Hi5
Mar23	405.30	430.30	533.85	575.80	146
Apr23	407.55	425.80	527.85	570.30	145
May23	407.80	422.05	523.85	565.05	143
Jun23	404.55	418.05	519.85	560.30	142
Jul23	401.55	414.05	516.10	555.80	142
Aug23	398.55	410.30	512.60	551.80	142
Q2-23	407.00	426.00	528.50	570.50	145
Q3-23	401.50	414.25	516.25	556.00	142
Q4-23	392.50	404.00	506.00	544.00	140
Q1-24	391.00	398.50	498.00	534.00	136
CAL24	391.50	397.50	488.50	522.00	125





Fuel Oil Market News

Thinner liquidity in the market and a wide bid/offer spread is creating some volatility in the Sing 0.5% crack this morning, seeing 50 cent gaps trading on screen. Euro 0.5% crack remains illiquid and is yet to trade this morning. Its -\$0.20 bid on screen with no offer. We are marking value around flat.

Sing 0.5% spreads weaker in this morning's trading, whilst the 380cst spreads have strengthened.

	Rott GOFO	Sing GOFO	R FoGo	S FoGO	Rott Hi5
Mar23	417.36	372.11	-288.75	-226.50	129
Apr23	400.68	360.22	-280.50	-215.75	120
May23	391.83	351.31	-275.75	-208.25	116
Jun23	389.63	347.86	-274.25	-205.50	115
Jul23	389.20	347.39	-274.75	-205.75	115
Aug23	389.29	346.29	-275.25	-204.75	114
Q2-23	403.25	361.84	-281.75	-217.25	122
Q3-23	389.50	347.51	-274.75	-205.75	115
Q4-23	391.00	342.86	-277.50	-202.75	114
Q1-24	373.50	335.33	-266.50	-199.75	107
CAL24	354.25	323.29	-257.25	-198.75	97

| EMISSIONS | OIL | FERROUS | FREIGHT | AGRI | METALS | ENERGY | PHYSICAL FREIGHT |

FIS

Fuel Oil Daily Morning Report

London +44 20 7090 1134 - info@freightinvestor.com | Singapore +65 6535 5189 - info@freightinvestor.asia | Shanghai +86 21 63012568

03 March 2023

TIME SPREADS FUEL

	Barges 3.5	S 380	Rott 0.5%	Sing 0.5%
Mar23/Apr23	-2.25	4.50	6.00	5.50
Apr23/May23	-0.25	3.75	4.00	5.25
May23/Jun23	3.25	4.00	4.00	4.75
Jun23/Jul23	3.00	4.00	3.75	4.50
Jul23/Aug23	3.00	3.75	3.50	4.00
Q2-23/Q3-23	11.75	7.50	12.25	14.50
Q3-23/Q4-23	10.25	10.25	10.25	12.00
Q4-23/Q1-24	5.50	0.25	8.00	10.00
CAL24/CAL25	4.75	3.25	23.3	24.25

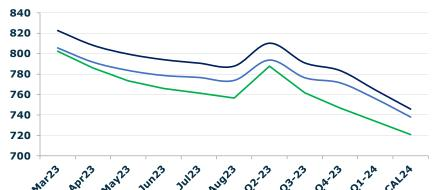
GASOIL CURVES

	Rott 0.1	SGO 10ppm	ICE GO
Mar23	805.7	802.4	822.7
Apr23	791.7	786.0	808.2
May23	783.6	773.4	799.6
Jun23	778.7	765.9	794.2
Jul23	776.8	761.4	790.8
Aug23	773.8	756.6	787.8
Q2-23	793.8	787.8	810.3
Q3-23	776.5	761.8	791.0
Q4-23	771.5	746.9	783.5
Q1-24	756.0	733.8	764.5
CAL24	738.0	720.8	745.8

EW SPREAD

-		
	EW380	EW0.5%
Mar23	25.00	41.95
Apr23	18.25	42.45
May23	14.25	41.20
Jun23	13.50	40.45
Jul23	12.50	39.70
Aug23	11.75	39.20
Q2-23	19.00	42.00
Q3-23	12.75	39.75
Q4-23	11.50	38.00
Q1-24	7.50	36.00
CAL24	5.00	33.50





Contact US:

Luke Longhurst

Email: lukel@freightinvestor.com Mobile: (+44) 7966 968761

Jessie Deng

Email: j essied@freight investor.com

Mobile: (+86) 13524516743

Ricky Forman

Email: rickyf@freightinvestor.com **Mobile:** (+44) 7868 708719

Jarryd Smith

Email: jarryds@freightinvestor.com

Mobile: (+65) 8798 4987

Sam Twyford

Email: samt@freightinvestor.com Mobile: (+44) 7729 118643

The information provided in this communication is not intended for retail clients. It is general in nature only and does not constitute advice or an offer to sell, or the solicitation of an offer to purchase any swap or other financial instruments, nor constitute any recommendation on our part. The information has been prepared without considering your investment objectives, financial situation, or knowledge and experience. This material is not a research report and is not intended as such. FIS is not responsible for any trading decisions taken based on this communication. Trading swaps and over-the-counter derivatives, exchange-traded derivatives, and options involve substantial risk and are not suitable for all investors. You are advised to perform an independent investigation to determine whether a transaction is suitable for you. No part of this material may be copied or duplicated in any form by any means or redistributed without our prior written consent. Freight Investor Services Ltd (FIS) is authorised and regulated by the Financial Conduct Authority (FRN: 211452) and is a member of the National Futures Association ("NFA"). Freight Investor Services PTE Ltd ("FIS PTE") is a private limited company, incorporated and registered in Singapore with company number 200603922G, and has subsidiary offices in India and Shanghai. Freight Investor Solutions DMCC ("FIS DMCC") is a private limited company, incorporated and registered in Dubai with company number DMCC1225. Further information about FIS including the location of its offices can be