EMISSIONS | OIL | FERROUS | FREIGHT | AGRI | METALS | ENERGY | PHYSICAL FREIGHT |

FIS

Fuel Oil Daily Morning Report

London +44 20 7090 1134 - info@freightinvestor.com | Singapore +65 6535 5189 - info@freightinvestor.asia | Shanghai +86 21 63012568

09 March 2023

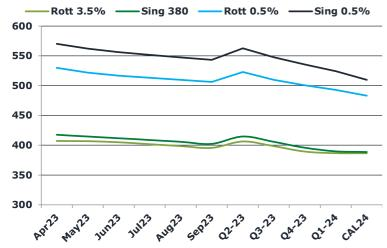
Oil and Energy Market News

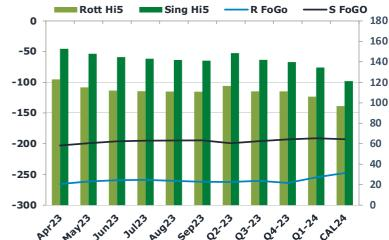
Brent crude futures fell throughout today's trading, with the main driving force being the fears of more aggressive US interest rate hikes that would hit demand. Support was found in the bullish EIA data release which showed a draw of 1.16 million barrels. Brent crude futures traded up 80 cents to \$83.33/bbl after the figures were publicised, however a sharp slump soon followed which saw the market touch the lows of the day at \$82.06/bbl as interest rate fears kicked back in and the US dollar reached three-month highs. The dollar typically trades inversely with oil.

Our technical analyst had the first Brent support level at \$82.36/bbl, which has been broken. The next support level we have pegged at \$81.73/bbl which is yet to be broken.

Brent

82.79	Barges 3.5 %	Sing 380cst	Rott 0.5%	Sing 0.5%	Sing Hi5
Apr23	407.00	417.25	529.85	570.15	153
May23	406.75	414.25	521.85	562.15	148
Jun23	405.00	411.50	516.85	556.15	145
Jul23	401.75	408.50	513.10	551.65	143
Aug23	398.50	405.50	509.60	547.40	142
Sep23	395.50	402.25	506.35	543.40	141
Q2-23	406.25	414.25	522.75	562.75	149
Q3-23	398.50	405.50	509.75	547.50	142
Q4-23	389.25	395.75	500.50	535.50	140
Q1-24	386.75	389.75	492.75	524.25	135
CAL24	386.50	388.50	483.25	509.75	121





Fuel Oil Market News

HSFO EW continues to tumble this morning, trading as low as \$10.00/mt in the prompt Apr23 contract.

Rotterdam 3.5% barges crack up 20 cents this morning at -\$18.20/bbl last traded in the market. Low sulphur cracks flat on the day so far.

Shanghai were aggressive buyers of the Sing 380cst through the Asian session, particularly in the May23 contract.

	Rott GOFO	Sing GOFO	R FoGo	S FoGO	Rott Hi5
Apr23	388.50	355.75	-265.75	-202.75	123
May23	376.71	347.20	-261.50	-199.25	115
Jun23	371.25	340.64	-259.50	-196.00	112
Jul23	370.37	338.05	-259.00	-195.00	111
Aug23	371.46	336.58	-260.25	-194.75	111
Sep23	372.74	335.74	-262.00	-194.50	111
Q2-23	378.75	347.51	-262.25	-199.00	117
Q3-23	371.50	337.64	-260.25	-195.75	111
Q4-23	375.00	332.49	-263.75	-192.75	111
Q1-24	360.75	325.45	-254.75	-191.00	106
CAL24	344.50	313.66	-247.75	-192.50	97

EMISSIONS | OIL | FERROUS | FREIGHT | AGRI | METALS | ENERGY | PHYSICAL FREIGHT |

FIS

Fuel Oil Daily Morning Report

London +44 20 7090 1134 - info@freightinvestor.com | Singapore +65 6535 5189 - info@freightinvestor.asia | Shanghai +86 21 63012568

09 March 2023

TIME SPREADS FUEL

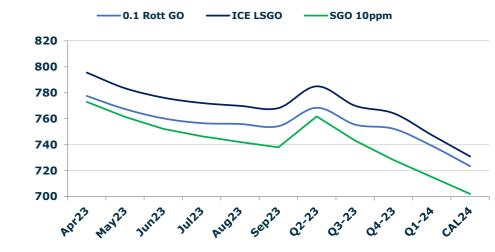
	Barges 3.5	S 380	Rott 0.5%	Sing 0.5%
Mar23/Apr23	0.25	3.00	8.00	8.00
Apr23/May23	1.75	2.75	5.00	6.00
May23/Jun23	3.25	3.00	3.75	4.50
Jun23/Jul23	3.25	3.00	3.50	4.25
Jul23/Aug23	3.00	3.25	3.25	4.00
Q2-23/Q3-23	8.75	7.50	13.00	15.25
Q3-23/Q4-23	9.75	10.25	9.25	12.00
Q4-23/Q1-24	6.00	0.25	7.75	11.25
				_
CAL24/CAL25	4.50	5.00	16.5	16.75

GASOIL CURVES

	Rott 0.1	SGO 10ppm	ICE GO
Apr23	777.5	773.0	795.5
May23	767.5	761.5	783.5
Jun23	760.3	752.1	776.3
Jul23	756.6	746.6	772.1
Aug23	756.0	742.1	770.0
Sep23	754.2	738.0	768.2
Q2-23	768.5	761.8	785.0
Q3-23	755.5	743.1	770.0
Q4-23	752.3	728.2	764.3
Q1-24	739.3	715.2	747.5
CAL24	723.5	702.2	731.0

EW SPREAD

	EW380	EW0.5%
Apr23	10.25	40.30
May23	7.50	40.30
Jun23	6.50	39.30
Jul23	6.75	38.55
Aug23	7.00	37.80
Sep23	6.75	37.05
Q2-23	8.00	40.00
Q3-23	7.00	37.75
Q4-23	6.50	35.00
Q1-24	3.00	31.50
CAL24	2.75	26.50



Contact US:

Luke Longhurst

Email: lukel@freightinvestor.com Mobile: (+44) 7966 968761

Jessie Deng

Email: jessied@freightinvestor.com

Mobile: (+86) 13524516743

Ricky Forman

Email: rickyf@freightinvestor.com

Mobile: (+44) 7868 708719

Jarryd Smith

Email: jarryds@freightinvestor.com

Mobile: (+65) 8798 4987

Sam Twyford

 $\textbf{Email:} \ samt@freightinvestor.com$

Mobile: (+44) 7729 118643

The information provided in this communication is not intended for retail clients. It is general in nature only and does not constitute advice or an offer to sell, or the solicitation of an offer to purchase any swap or other financial instruments, nor constitute any recommendation on our part. The information has been prepared without considering your investment objectives, financial situation, or knowledge and experience. This material is not a research report and is not intended as such. FIS is not responsible for any trading decisions taken based on this communication. Trading swaps and over-the-counter derivatives, exchange-traded derivatives, and options involve substantial risk and are not suitable for all investors. You are advised to perform an independent investigation to determine whether a transaction is suitable for you. No part of this material may be copied or duplicated in any form by any means or redistributed without our prior written consent. Freight Investor Services Ltd (FIS) is authorised and regulated by the Financial Conduct Authority (FRN: 211452) and is a member of the National Futures Association ("NFA"). Freight Investor Services PTE Ltd ('FIS PTE') is a private limited company, incorporated and registered in Singapore with company number 200603922G, and has subsidiary offices in India and Shanghai. Freight Investor Solutions DMCC ('FIS DMCC') is a private limited company, incorporated and registered in Dubai with company number DMCC1225. Further information about FIS including the location of its offices can be