EMISSIONS | OIL | FERROUS | FREIGHT | AGRI | METALS | ENERGY | PHYSICAL FREIGHT |

FIS

Fuel Oil Daily Evening Report

London +44 20 7090 1134 - info@freightinvestor.com | Singapore +65 6535 5189 - info@freightinvestor.asia | Shanghai +86 21 63012568

16 March 2023

Oil and Energy Market News

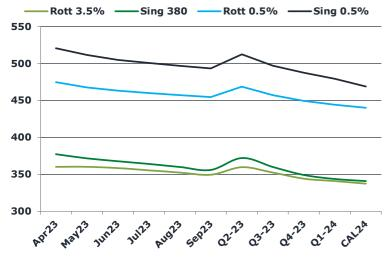
Whilst oil prices were still choppy today, the market did find some stability in comparison to the past two days on news that Suadi Arabia and Russia had met to discuss ways to put a floor on the tumbling prices. Brent crude futures touched an intraday low of \$71.86/bbl. Prices rallied into the afternoon.

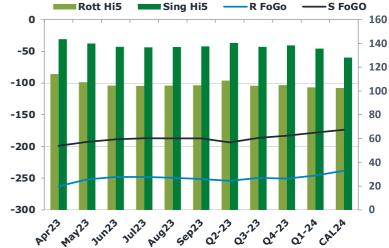
Saudi Arabia's crude oil exports hit a 3 month high in January, having risen by 221,000 barrels to 7.66 million per day.

In other export news, USA oil giant Chevron plans to nearly double its exports from Venezuela, a country that had formerly been heavily sanctioned by the States.

Brent

74.58	Barges 3.5 %	Sing 380cst	Rott 0.5%	Sing 0.5%	Sing Hi5
Apr23	360.30	377.30	474.60	520.65	143
May23	360.30	371.80	467.60	511.65	140
Jun23	358.55	367.80	463.10	504.90	137
Jul23	355.55	364.05	459.85	500.65	137
Aug23	352.55	360.05	457.10	496.90	137
Sep23	349.55	356.05	454.35	493.40	137
Q2-23	359.75	372.25	468.50	512.50	140
Q3-23	352.50	360.00	457.00	497.00	137
Q4-23	344.25	349.25	449.25	487.50	138
Q1-24	341.00	343.75	444.00	479.25	136
CAL24	337.50	341.00	440.00	469.00	128





Fuel Oil Market News

Low sulphur crack remain fairly flat today, whilst Rotterdam 3.5% barges crack saw losses in the afternoon on the higher crude – trading last at -\$17.45/mt.

HSFO EW lost \$3 today from a settlement of \$20.75/mt.

Shanghai were buyers of the Sing HSFO during the arbitrage window, with lots of size printing in the apr23 contract.

,					
	Rott GOFO	Sing GOFO	R FoGo	S FoGO	Rott Hi5
Apr23	377.12	342.12	-262.75	-198.75	114
May23	359.40	332.72	-252.00	-192.75	107
Jun23	352.45	325.92	-248.00	-188.75	105
Jul23	352.20	323.71	-248.00	-187.00	104
Aug23	354.02	323.99	-249.50	-187.25	105
Sep23	356.41	324.63	-251.50	-187.25	105
Q2-23	363.00	333.64	-254.25	-193.50	109
Q3-23	354.25	323.54	-249.75	-186.50	105
Q4-23	355.50	321.25	-250.50	-183.00	105
Q1-24	348.75	313.71	-245.75	-178.25	103
CAL24	340.75	301.56	-238.25	-173.50	103

EMISSIONS | OIL | FERROUS | FREIGHT | AGRI | METALS | ENERGY | PHYSICAL FREIGHT |

FIS

Fuel Oil Daily Evening Report

London +44 20 7090 1134 - info@freightinvestor.com | Singapore +65 6535 5189 - info@freightinvestor.asia | Shanghai +86 21 63012568

16 March 2023

TIME SPREADS FUEL

	Barges 3.5	S 380	Rott 0.5%	Sing 0.5%
Mar23/Apr23	0.00	5.50	7.00	9.00
Apr23/May23	1.75	4.00	4.50	6.75
May23/Jun23	3.00	3.75	3.25	4.25
Jun23/Jul23	3.00	4.00	2.75	3.75
Jul23/Aug23	3.00	4.00	2.75	3.50
				-
Q2-23/Q3-23	12.25	5.25	11.50	15.50
Q3-23/Q4-23	10.75	7.50	7.75	9.50
Q4-23/Q1-24	5.50	-1.75	5.25	8.25
CAL24/CAL25	1.50	2.00	10.0	13.50
EW CDDEAD				

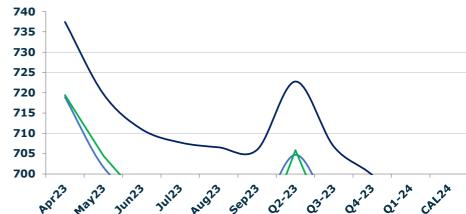
GASOIL CURVES

	Rott 0.1	SGO 10ppm	ICE GO
Apr23	718.9	719.4	737.4
May23	701.7	704.5	719.7
Jun23	694.0	693.7	711.0
Jul23	691.8	687.8	707.8
Aug23	690.1	684.0	706.6
Sep23	689.5	680.7	706.0
Q2-23	704.8	705.9	722.8
Q3-23	690.5	683.5	706.8
Q4-23	687.5	670.5	699.8
Q1-24	681.5	657.5	689.8
CAL24	670.5	642.6	678.3

EW SPREAD

	EW380	EW0.5%
Apr23	17.00	46.05
May23	11.50	44.05
Jun23	9.25	41.80
Jul23	8.50	40.80
Aug23	7.50	39.80
Sep23	6.50	39.05
Q2-23	12.50	44.00
Q3-23	7.50	40.00
Q4-23	5.00	38.25
Q1-24	2.75	35.25
CAL24	4.25	29.00





Contact US:

Luke Longhurst

Email: lukel@freightinvestor.com Mobile: (+44) 7966 968761

Jessie Deng

Email: jessied@freightinvestor.com Mobile: (+86) 13524516743 Ricky Forman

 $\textbf{Email:} \ rickyf@freightinvestor.com$

Mobile: (+44) 7868 708719

Jarryd Smith

Email: jarryds@freightinvestor.com

Mobile: (+65) 8798 4987

Sam Twyford

Email: samt@freightinvestor.com

Mobile: (+44) 7729 118643

The information provided in this communication is not intended for retail clients. It is general in nature only and does not constitute advice or an offer to sell, or the solicitation of an offer to purchase any swap or other financial instruments, nor constitute any recommendation on our part. The information has been prepared without considering your investment objectives, financial situation, or knowledge and experience. This material is not a research report and is not intended as such. FIS is not responsible for any trading decisions taken based on this communication. Trading swaps and over-the-counter derivatives, exchange-traded derivatives, and options involve substantial risk and are not suitable for all investors. You are advised to perform an independent investigation to determine whether a transaction is suitable for you. No part of this material may be copied or duplicated in any form by any means or redistributed without our prior written consent. Freight Investor Services Ltd (FIS) is authorised and regulated by the Financial Conduct Authority (FRN: 211452) and is a member of the National Futures Association ("NFA"). Freight Investor Services PTE Ltd ("FIS PTE") is a private limited company, incorporated and registered in Singapore with company number 200603922G, and has subsidiary offices in India and Shanghai. Freight Investor Solutions DMCC ("FIS DMCC") is a private limited company, incorporated and registered in Dubai with company number DMCC1225. Further information about FIS including the location of its offices can be found on our website at freightinvestorservices.com