EMISSIONS | OIL | FERROUS | FREIGHT | AGRI | METALS | ENERGY | PHYSICAL FREIGHT |

FIS

Fuel Oil Daily Evening Report

London +44 20 7090 1134 - info@freightinvestor.com | Singapore +65 6535 5189 - info@freightinvestor.asia | Shanghai +86 21 63012568

23 March 2023

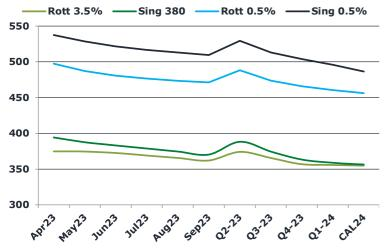
Oil and Energy Market News

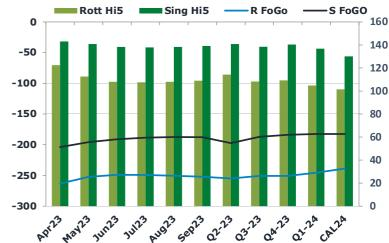
Brent crude futures traded a tighter range today, finding a floor at \$75.71/bbl and a ceiling at \$77.44/bbl , so far. The market found some balance amid positive US job data countering the bearish Fed statements. Oil also found support in higher US gasoline demand and RBOB gasoline futures trading at 10-day highs.

Despite a bearish build in crude barrels within US stockpiles, oil found support via the large draws of oil products such as gasoline and distillates.

Brent

76.53	Barges 3.5 %	Sing 380cst	Rott 0.5%	Sing 0.5%	Sing Hi5
Apr23	374.75	394.25	497.30	537.30	143
May23	374.50	387.50	487.05	528.30	141
Jun23	372.50	383.00	480.55	521.30	138
Jul23	369.00	378.75	476.55	516.55	138
Aug23	365.50	374.50	473.55	512.80	138
Sep23	362.00	370.25	471.05	509.30	139
Q2-23	374.00	388.25	488.25	529.00	141
Q3-23	365.50	374.50	473.75	513.00	139
Q4-23	356.75	363.25	466.00	503.50	140
Q1-24	355.75	358.75	460.50	495.50	137
CAL24	354.75	356.25	456.25	486.25	130





Fuel Oil Market News

HSFO EW apr23 was getting lifted in decent size on screen in the afternoon, widening the spread to \$19.50/mt from a previous settlement of \$18.50/mt.

Asian gasoil stocks have seen a steep increase in the recent weeks as exporting refineries in the region are stuck sending produce to markets east of Suez due to Africa being amply supplied by Russian cargoes.

Rotterdam 3.5% barges crack is 80 cents higher on the day as we approach UK market close, printing last at \pm \$17.15/mt.

	Rott GOFO	Sing GOFO	R FoGo	S FoGO	Rott Hi5
Apr23	385.68	346.68	-263.25	-203.75	123
May23	364.96	336.67	-252.50	-195.75	113
Jun23	357.00	329.62	-249.00	-191.25	108
Jul23	356.83	326.42	-249.25	-188.50	108
Aug23	358.65	325.83	-250.50	-187.50	108
Sep23	361.25	326.73	-252.25	-187.75	109
Q2-23	369.25	338.13	-255.00	-197.50	114
Q3-23	359.00	325.80	-250.75	-187.25	108
Q4-23	360.00	324.01	-250.75	-183.75	109
Q1-24	350.25	319.20	-245.50	-182.50	105
CAL24	340.25	312.39	-238.75	-182.50	102

EMISSIONS | OIL | FERROUS | FREIGHT | AGRI | METALS | ENERGY | PHYSICAL FREIGHT |

FIS

Fuel Oil Daily Evening Report

London +44 20 7090 1134 - info@freightinvestor.com | Singapore +65 6535 5189 - info@freightinvestor.asia | Shanghai +86 21 63012568

23 March 2023

TIME SPREADS FUEL

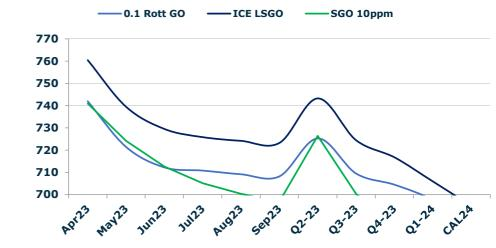
	Barges 3.5	S 380	Rott 0.5%	Sing 0.5%
Mar23/Apr23	0.25	6.75	10.25	9.00
Apr23/May23	2.00	4.50	6.50	7.00
May23/Jun23	3.50	4.25	4.00	4.75
Jun23/Jul23	3.50	4.25	3.00	3.75
Jul23/Aug23	3.50	4.25	2.50	3.50
Q2-23/Q3-23	13.75	5.25	14.50	16.00
Q3-23/Q4-23	11.25	7.50	7.75	9.50
Q4-23/Q1-24	4.50	-1.75	5.50	8.00
				-
CAL24/CAL25	1.50	1.25	-1.0	5.75

GASOIL CURVES

	Rott 0.1	SGO 10ppm	ICE GO
Apr23	741.9	740.9	760.4
May23	721.5	724.2	739.5
Jun23	712.3	712.6	729.5
Jul23	710.8	705.2	725.8
Aug23	709.1	700.3	724.1
Sep23	708.3	697.0	723.3
Q2-23	725.3	726.4	743.3
Q3-23	709.5	700.3	724.5
Q4-23	704.5	687.3	716.8
Q1-24	697.8	678.0	706.0
CAL24	687.5	668.6	695.0

EW SPREAD

	EW380	EW0.5%
Apr23	19.50	40.00
May23	13.00	41.25
Jun23	10.50	40.75
Jul23	9.75	40.00
Aug23	9.00	39.25
Sep23	8.25	38.25
Q2-23	14.25	40.75
Q3-23	9.00	39.25
Q4-23	6.50	37.50
Q1-24	3.00	35.00
CAL24	3.00	30.00



Contact US:

Luke Longhurst

Email: lukel@freightinvestor.com **Mobile:** (+44) 7966 968761

Jessie Deng

Email: jessied@freightinvestor.com

Mobile: (+86) 13524516743

Ricky Forman

Email: rickyf@freightinvestor.com

Mobile: (+44) 7868 708719

Jarryd Smith

Email: jarryds@freightinvestor.com

Mobile: (+65) 8798 4987

Sam Twyford

Email: samt@freightinvestor.com

Mobile: (+44) 7729 118643

The information provided in this communication is not intended for retail clients. It is general in nature only and does not constitute advice or an offer to sell, or the solicitation of an offer to purchase any swap or other financial instruments, nor constitute any recommendation on our part. The information has been prepared without considering your investment objectives, financial situation, or knowledge and experience. This material is not a research report and is not intended as such. FIS is not responsible for any trading decisions taken based on this communication. Trading swaps and over-the-counter derivatives, exchange-traded derivatives, and options involve substantial risk and are not suitable for all investors. You are advised to perform an independent investigation to determine whether a transaction is suitable for you. No part of this material may be copied or duplicated in any form by any means or redistributed without our prior written consent. Freight Investor Services Ltd (FIS) is authorised and regulated by the Financial Conduct Authority (FRN: 211452) and is a member of the National Futures Association ("NFA"). Freight Investor Services PTE Ltd ('FIS PTE') is a private limited company, incorporated and registered in Singapore with company number 200603922G, and has subsidiary offices in India and Shanghai. Freight Investor Solutions DMCC ('FIS DMCC') is a private limited company, incorporated and registered in Dubai with company number DMCC1225. Further information about FIS including the location of its offices can be