EMISSIONS | OIL | FERROUS | FREIGHT | AGRI | METALS | ENERGY | PHYSICAL FREIGHT |

# FIS

## **Fuel Oil Daily Morning Report**

London +44 20 7090 1134 - info@freightinvestor.com | Singapore +65 6535 5189 - info@freightinvestor.asia | Shanghai +86 21 63012568

## 28 March 2023

### Oil and Energy Market News

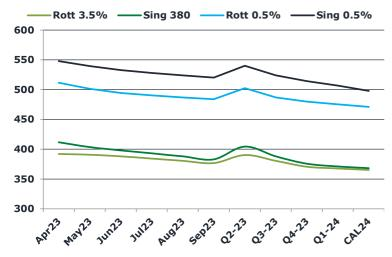
Amid choppy trading, oil prices rallied on Monday to settle at \$78.12/bbl as the banking crisis seems to have eased. Oil stocks were riding the wave up as well, with Chevron and Exxon among the companies whose shares rose on the day.

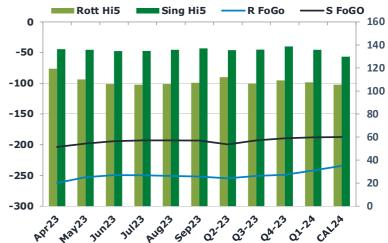
The general market sentiment seems to be that fears of financial crisis from banking collapses has somewhat eased. Oil players are keeping their eyes on other headlines such as Putin's movement of tactical nuclear weapons into Belarus and the shut off of the 400,000bpd pipeline from Iraqi Kurdistan to Turkey.

API weekly oil stockpile data released at 2030 GMT tonight.

### **Brent**

78.38	Barges 3.5 %	Sing 380cst	Rott 0.5%	Sing 0.5%	Sing Hi5
Apr23	392.05	411.55	511.40	547.95	136
May23	390.80	403.55	500.90	539.45	136
Jun23	388.05	398.05	494.15	532.70	135
Jul23	384.30	393.05	489.90	527.95	135
Aug23	380.55	388.05	486.65	523.95	136
Sep23	376.80	383.05	483.90	520.20	137
Q2-23	390.25	404.50	502.25	540.00	136
Q3-23	380.50	388.00	486.75	524.00	136
Q4-23	370.50	375.75	479.75	514.50	139
Q1-24	367.75	371.00	475.25	506.75	136
CAL24	365.25	368.25	470.75	498.00	130





### Fuel Oil Market News

Rotterdam 3.5% barges crack is currently higher bid on screen at -\$16.29/mt, having settled at -\$16.42/mt. Low sulphur cracks are trading marginally lower this morning.

Shanghai were seller of May23 and Aug23 HSFO during the Asian session.

HSFO spreads continue to edge up, trading up 50 cents this morning in the Sing 380cst and Rotterdam 3.5% barges front months.

	Rott GOFO	Sing GOFO	R FoGo	S FoGO	Rott Hi5
Apr23	381.51	340.01	-262.25	-203.50	119
May23	363.18	334.23	-253.00	-198.25	110
Jun23	355.65	328.92	-249.50	-194.25	106
Jul23	355.24	327.96	-249.75	-193.00	106
Aug23	356.76	328.87	-250.75	-193.00	106
Sep23	359.12	330.51	-252.00	-193.25	107
Q2-23	366.75	334.91	-254.75	-199.50	112
Q3-23	357.00	329.06	-250.75	-193.00	106
Q4-23	358.25	328.28	-249.00	-189.50	109
Q1-24	349.50	323.71	-242.00	-188.00	108
CAL24	339.75	317.15	-234.25	-187.50	106

EMISSIONS | OIL | FERROUS | FREIGHT | AGRI | METALS | ENERGY | PHYSICAL FREIGHT |

# FIS

# **Fuel Oil Daily Morning Report**

London +44 20 7090 1134 - info@freightinvestor.com | Singapore +65 6535 5189 - info@freightinvestor.asia | Shanghai +86 21 63012568

## 28 March 2023

#### **TIME SPREADS FUEL**

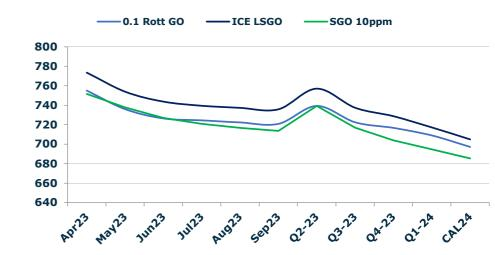
	Barges 3.5	S 380	Rott 0.5%	Sing 0.5%
Mar23/Apr23	1.25	8.00	10.50	8.50
Apr23/May23	2.75	5.50	6.75	6.75
May23/Jun23	3.75	5.00	4.25	4.75
Jun23/Jul23	3.75	5.00	3.25	4.00
Jul23/Aug23	3.75	5.00	2.75	3.75
Q2-23/Q3-23	16.50	5.25	15.50	16.00
Q3-23/Q4-23	12.25	7.50	7.00	9.50
Q4-23/Q1-24	4.75	-1.75	4.50	7.75
				-
CAL24/CAL25	5.75	5.50	6.3	9.50

#### **GASOIL CURVES**

	Rott 0.1	SGO 10ppm	ICE GO
Apr23	755.1	751.6	773.6
May23	736.0	737.8	754.0
Jun23	726.4	727.0	743.7
Jul23	724.5	721.0	739.5
Aug23	722.3	716.9	737.3
Sep23	720.9	713.6	735.9
Q2-23	739.3	739.4	757.0
Q3-23	722.5	717.1	737.5
Q4-23	716.8	704.0	728.8
Q1-24	709.0	694.7	717.3
CAL24	697.3	685.4	705.0

### **EW SPREAD**

	EW380	EW0.5%
Apr23	19.50	36.55
May23	12.75	38.55
Jun23	10.00	38.55
Jul23	8.75	38.05
Aug23	7.50	37.30
Sep23	6.25	36.30
Q2-23	14.25	37.75
Q3-23	7.50	37.25
Q4-23	5.25	34.75
Q1-24	3.25	31.50
CAL24	3.00	27.25



### Contact US:

**Luke Longhurst** 

Email: lukel@freightinvestor.com Mobile: (+44) 7966 968761

Jessie Deng

Email: jessied@freightinvestor.com Mobile: (+86) 13524516743 Mobile. (144)

**Ricky Forman** 

**Email:** rickyf@freightinvestor.com **Mobile:** (+44) 7868 708719

**Jarryd Smith** 

Email: jarryds@freightinvestor.com

Mobile: (+65) 8798 4987

Sam Twyford

Email: samt@freightinvestor.com Mobile: (+44) 7729 118643

The information provided in this communication is not intended for retail clients. It is general in nature only and does not constitute advice or an offer to sell, or the solicitation of an offer to purchase any swap or other financial instruments, nor constitute any recommendation on our part. The information has been prepared without considering your investment objectives, financial situation, or knowledge and experience. This material is not a research report and is not intended as such. FIS is not responsible for any trading decisions taken based on this communication. Trading swaps and over-the-counter derivatives, exchange-traded derivatives, and options involve substantial risk and are not suitable for all investors. You are advised to perform an independent investigation to determine whether a transaction is suitable for you. No part of this material may be copied or duplicated in any form by any means or redistributed without our prior written consent. Freight Investor Services Ltd (FIS) is authorised and regulated by the Financial Conduct Authority (FRN: 211452) and is a member of the National Futures Association ("NFA"). Freight Investor Services PTE Ltd ('FIS PTE') is a private limited company, incorporated and registered in Singapore with company number 200603922G, and has subsidiary offices in India and Shanghai. Freight Investor Solutions DMCC ('FIS DMCC') is a private limited company, incorporated and registered in Dubai with company number DMCC1225. Further information about FIS including the location of its offices can be