EMISSIONS | OIL | FERROUS | FREIGHT | AGRI | METALS | ENERGY | PHYSICAL FREIGHT |

FIS

Fuel Oil Daily Morning Report

London +44 20 7090 1134 - info@freightinvestor.com | Singapore +65 6535 5189 - info@freightinvestor.asia | Shanghai +86 21 63012568

30 March 2023

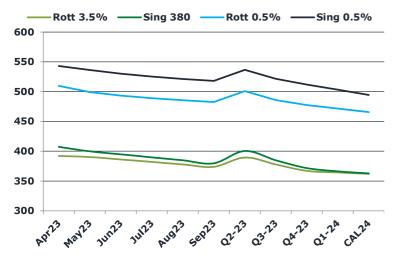
Oil and Energy Market News

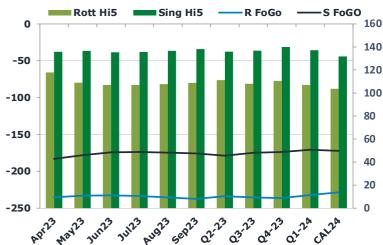
Brent Crude Jun23 futures settled lower on Wednesday at \$77.59/bbl, despite data showing a draw in crude stockpiles last week. Numbers from Energy Information Administration (EIA) showed crude stockpiles fell by 6.076 million barrels in the week ended March 24, against expectations for an increase of 92,000 barrels. Gasoline inventories also dropped by 2.904 million barrels more than an expected decline of 1.625 million barrels. Draws in gasoline and crude are signs of increased implied demand, yet oil prices still fell.

From June, US oil is going to be added to the Dated Brent benchmark which helps to price around two thirds of the world's oil.

Brent

| 77.63 | Barges 3.5 % | Sing 380cst | Rott 0.5% | Sing 0.5% | Sing Hi5 |
|-------|--------------|-------------|-----------|-----------|----------|
| Apr23 | 392.00 | 407.25 | 509.75 | 543.10 | 136 |
| May23 | 390.25 | 399.75 | 499.25 | 536.35 | 137 |
| Jun23 | 386.25 | 394.75 | 493.25 | 530.10 | 135 |
| Jul23 | 382.00 | 389.75 | 489.00 | 525.35 | 136 |
| Aug23 | 377.75 | 384.75 | 485.50 | 521.35 | 137 |
| Sep23 | 373.75 | 379.75 | 482.50 | 517.85 | 138 |
| Q2-23 | 389.50 | 400.50 | 500.75 | 536.50 | 136 |
| Q3-23 | 377.75 | 384.75 | 485.75 | 521.50 | 137 |
| Q4-23 | 367.00 | 371.75 | 477.50 | 511.75 | 140 |
| Q1-24 | 364.50 | 366.25 | 471.50 | 503.50 | 137 |
| CAL24 | 362.00 | 362.75 | 465.75 | 494.50 | 132 |





Fuel Oil Market News

After what appeared to be a fairly illiquid Asian session so far, some large clips of near-term Sing 380cst flat price have printed in the market on European opening, most notably 80,000mt for Jul23.

Cracks are flat on the day this morning, with Rotterdam 3.5% barges crack on a wide bid/offer market of -\$16.00/-\$15.50 for Apr23.

The Gasoil EW differential settled stronger again yesterday at -\$18.75/mt.

| | Rott GOFO | Sing GOFO | R FoGo | S FoGO | Rott Hi5 |
|-------|-----------|-----------|---------|---------|----------|
| Apr23 | 353.04 | 319.04 | -235.25 | -183.25 | 118 |
| May23 | 342.30 | 314.62 | -233.25 | -178.00 | 109 |
| Jun23 | 339.46 | 309.57 | -232.50 | -174.25 | 107 |
| Jul23 | 340.47 | 309.35 | -233.50 | -173.75 | 107 |
| Aug23 | 343.17 | 311.00 | -235.50 | -174.50 | 108 |
| Sep23 | 346.32 | 313.76 | -237.50 | -175.75 | 109 |
| Q2-23 | 345.00 | 314.70 | -233.75 | -178.75 | 111 |
| Q3-23 | 343.50 | 311.83 | -235.50 | -175.00 | 108 |
| Q4-23 | 346.75 | 313.65 | -236.25 | -173.75 | 111 |
| Q1-24 | 339.25 | 307.98 | -232.25 | -170.75 | 107 |
| CAL24 | 332.25 | 304.03 | -228.50 | -172.25 | 104 |

EMISSIONS | OIL | FERROUS | FREIGHT | AGRI | METALS | ENERGY | PHYSICAL FREIGHT |

FIS

Fuel Oil Daily Morning Report

London +44 20 7090 1134 - info@freightinvestor.com | Singapore +65 6535 5189 - info@freightinvestor.asia | Shanghai +86 21 63012568

30 March 2023

TIME SPREADS FUEL

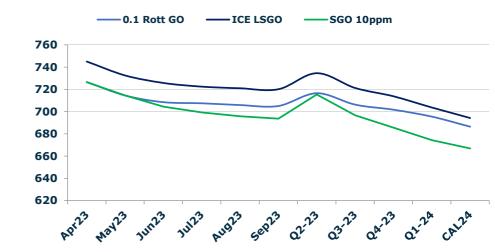
| | Barges 3.5 | S 380 | Rott 0.5% | Sing 0.5% |
|-------------|------------|-------|-----------|-----------|
| Mar23/Apr23 | 1.75 | 7.50 | 10.50 | 6.75 |
| Apr23/May23 | 4.00 | 5.00 | 6.00 | 6.25 |
| May23/Jun23 | 4.25 | 5.00 | 4.25 | 4.75 |
| Jun23/Jul23 | 4.25 | 5.00 | 3.50 | 4.00 |
| Jul23/Aug23 | 4.00 | 5.00 | 3.00 | 3.50 |
| | | | | |
| Q2-23/Q3-23 | 15.75 | 5.25 | 15.00 | 15.00 |
| Q3-23/Q4-23 | 13.00 | 7.50 | 8.25 | 9.75 |
| Q4-23/Q1-24 | 5.50 | -1.75 | 6.00 | 8.25 |
| | | | | _ |
| CAL24/CAL25 | 6.50 | 6.25 | 5.3 | 10.50 |

GASOIL CURVES

| | Rott 0.1 | SGO 10ppm | ICE GO |
|-------|----------|-----------|--------|
| Apr23 | 726.5 | 726.3 | 745.0 |
| May23 | 714.6 | 714.4 | 732.6 |
| Jun23 | 708.5 | 704.3 | 725.7 |
| Jul23 | 707.5 | 699.1 | 722.5 |
| Aug23 | 705.9 | 695.7 | 720.9 |
| Sep23 | 705.1 | 693.5 | 720.1 |
| Q2-23 | 716.5 | 715.2 | 734.5 |
| Q3-23 | 706.3 | 696.6 | 721.3 |
| Q4-23 | 701.8 | 685.4 | 713.8 |
| Q1-24 | 695.5 | 674.2 | 703.8 |
| CAL24 | 686.5 | 666.8 | 694.3 |

EW SPREAD

| | EW380 | EW0.5% |
|-------|-------|--------|
| Apr23 | 15.25 | 33.35 |
| May23 | 9.50 | 37.10 |
| Jun23 | 8.50 | 36.85 |
| Jul23 | 7.75 | 36.35 |
| Aug23 | 7.00 | 35.85 |
| Sep23 | 6.00 | 35.35 |
| Q2-23 | 11.00 | 35.75 |
| Q3-23 | 7.00 | 35.75 |
| Q4-23 | 4.75 | 34.25 |
| Q1-24 | 1.75 | 32.00 |
| CAL24 | 2.50 | 28.75 |



Contact US:

Luke Longhurst

Email: lukel@freightinvestor.com Mobile: (+44) 7966 968761

Jessie Deng

Email: jessied@freightinvestor.com Mobile: (+86) 13524516743 **Ricky Forman**

Email: rickyf@freightinvestor.com

Mobile: (+44) 7868 708719

Jarryd Smith

Email: jarryds@freightinvestor.com

Mobile: (+65) 8798 4987

Sam Twyford

Email: samt@freightinvestor.com Mobile: (+44) 7729 118643

The information provided in this communication is not intended for retail clients. It is general in nature only and does not constitute advice or an offer to sell, or the solicitation of an offer to purchase any swap or other financial instruments, nor constitute any recommendation on our part. The information has been prepared without considering your investment objectives, financial situation, or knowledge and experience. This material is not a research report and is not intended as such. FIS is not responsible for any trading decisions taken based on this communication. Trading swaps and over-the-counter derivatives, exchange-traded derivatives, and options involve substantial risk and are not suitable for all investors. You are advised to perform an independent investigation to determine whether a transaction is suitable for you. No part of this material may be copied or duplicated in any form by any means or redistributed without our prior written consent. Freight Investor Services Ltd (FIS) is authorised and regulated by the Financial Conduct Authority (FRN: 211452) and is a member of the National Futures Association ("NFA"). Freight Investor Services PTE Ltd ('FIS PTE') is a private limited company, incorporated and registered in Singapore with company number 200603922G, and has subsidiary offices in India and Shanghai. Freight Investor Solutions DMCC ('FIS DMCC') is a private limited company, incorporated and registered in Dubai with company number DMCC1225. Further information about FIS including the location of its offices can be