EMISSIONS | OIL | FERROUS | FREIGHT | AGRI | METALS | ENERGY | PHYSICAL FREIGHT |

FIS

Fuel Oil Daily Evening Report

London +44 20 7090 1134 - info@freightinvestor.com | Singapore +65 6535 5189 - info@freightinvestor.asia | Shanghai +86 21 63012568

30 March 2023

Oil and Energy Market News

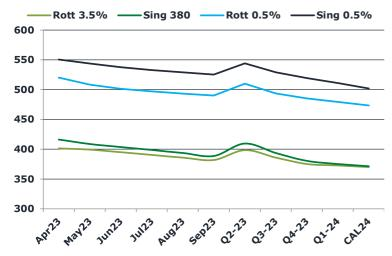
The Iraqi Kurdish oil export stoppage has halted repayments via crude cargoes of around \$6 billion owed to large energy traders such as Petraco and Vitol. As the discrepancy continues, Kurdistan's oil exports could be suspended for another week, offering support to oil prices from the supply side.

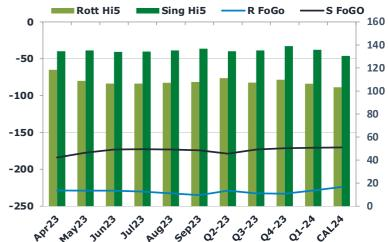
Brent crude futures were stabile today, trading between a daily high to low range of \$78.57/bbl to \$77.18/bbl, so far

From June, US oil is going to be added to the Dated Brent benchmark which helps to price around two thirds of the world's oil.

Brent

78.40	Barges 3.5 %	Sing 380cst	Rott 0.5%	Sing 0.5%	Sing Hi5
Apr23	401.45	416.20	519.85	550.65	134
May23	399.20	408.70	508.10	543.90	135
Jun23	394.95	403.70	501.35	537.65	134
Jul23	390.45	398.70	496.85	532.90	134
Aug23	385.95	393.70	493.10	528.90	135
Sep23	381.95	388.70	489.85	525.40	137
Q2-23	398.50	409.50	509.75	544.00	135
Q3-23	386.00	393.75	493.25	529.00	135
Q4-23	375.25	380.50	485.00	519.50	139
Q1-24	372.75	375.25	479.00	511.00	136
CAL24	370.00	371.50	473.25	502.00	131





Fuel Oil Market News

Cracks strengthened across the board today, as follows (Apr23):

- Sing 0.5% crack: + 40c at \$8.25/bbl
- Euro 0.5% crack: +80c at \$3.50/bbl
- Rotterdam 3.5% barges crack: +80c at -\$15.15/mt

VLSFO Euro spreads pushed today, up \$1.50/mt in the front Apr23/May23 contract and increases in the following near term spreads.

The Gasoil EW has tightened dramatically today, printing last at a daily high of -\$13.75/mt, up \$5 from yesterday's settlement.

	Rott GOFO	Sing GOFO	R FoGo	S FoGO	Rott Hi5
Apr23	347.03	318.53	-228.75	-184.00	118
May23	337.84	312.62	-229.00	-177.50	109
Jun23	335.47	307.19	-229.00	-173.25	106
Jul23	336.77	306.98	-230.25	-172.75	106
Aug23	339.72	308.25	-232.50	-173.00	107
Sep23	342.78	311.02	-235.00	-174.25	108
Q2-23	340.25	313.15	-229.00	-178.75	111
Q3-23	339.75	308.41	-232.50	-173.25	107
Q4-23	343.00	310.49	-233.25	-171.50	110
Q1-24	335.00	306.43	-228.75	-170.75	106
CAL24	327.25	300.86	-224.00	-170.25	103

EMISSIONS | OIL | FERROUS | FREIGHT | AGRI | METALS | ENERGY | PHYSICAL FREIGHT |

FIS

Fuel Oil Daily Evening Report

London +44 20 7090 1134 - info@freightinvestor.com | Singapore +65 6535 5189 - info@freightinvestor.asia | Shanghai +86 21 63012568

30 March 2023

TIME SPREADS FUEL

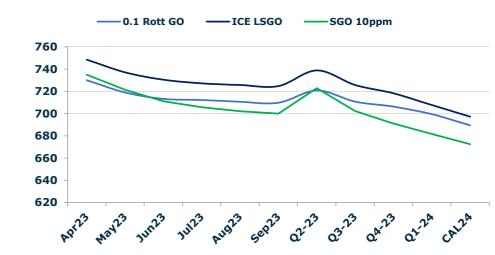
	Barges 3.5	S 380	Rott 0.5%	Sing 0.5%
Mar23/Apr23	2.25	7.50	11.75	6.75
Apr23/May23	4.25	5.00	6.75	6.25
May23/Jun23	4.50	5.00	4.50	4.75
Jun23/Jul23	4.50	5.00	3.75	4.00
Jul23/Aug23	4.00	5.00	3.25	3.50
Q2-23/Q3-23	15.75	5.25	16.50	15.00
Q3-23/Q4-23	13.25	7.50	8.25	9.50
Q4-23/Q1-24	5.25	-1.75	6.00	8.50
CAL24/CAL25	6.50	6.25	4.8	9.25

GASOIL CURVES

	Rott 0.1	SGO 10ppm	ICE GO
Apr23	730.0	734.7	748.5
May23	719.0	721.3	737.0
Jun23	713.2	710.9	730.4
Jul23	712.2	705.7	727.2
Aug23	710.7	702.0	725.7
Sep23	709.7	699.7	724.7
Q2-23	720.8	722.7	738.8
Q3-23	710.8	702.2	725.8
Q4-23	706.3	691.0	718.3
Q1-24	699.5	681.7	707.8
CAL24	689.5	672.4	697.3

EW SPREAD

	EW380	EW0.5%
Apr23	14.75	30.80
May23	9.50	35.80
Jun23	8.75	36.30
Jul23	8.25	36.05
Aug23	7.75	35.80
Sep23	6.75	35.55
Q2-23	11.00	34.25
Q3-23	7.75	35.75
Q4-23	5.25	34.50
Q1-24	2.50	32.00
CAL24	2.50	28.75



Contact US:

Luke Longhurst

Email: lukel@freightinvestor.com Mobile: (+44) 7966 968761

Jessie Deng

Email: jessied@freightinvestor.com

Mobile: (+86) 13524516743

Ricky Forman

Email: rickyf@freightinvestor.com

Mobile: (+44) 7868 708719

Jarryd Smith

Email: jarryds@freightinvestor.com

Mobile: (+65) 8798 4987

Sam Twyford

Email: samt@freightinvestor.com

Mobile: (+44) 7729 118643

The information provided in this communication is not intended for retail clients. It is general in nature only and does not constitute advice or an offer to sell, or the solicitation of an offer to purchase any swap or other financial instruments, nor constitute any recommendation on our part. The information has been prepared without considering your investment objectives, financial situation, or knowledge and experience. This material is not a research report and is not intended as such. FIS is not responsible for any trading decisions taken based on this communication. Trading swaps and over-the-counter derivatives, exchange-traded derivatives, and options involve substantial risk and are not suitable for all investors. You are advised to perform an independent investigation to determine whether a transaction is suitable for you. No part of this material may be copied or duplicated in any form by any means or redistributed without our prior written consent. Freight Investor Services Ltd (FIS) is authorised and regulated by the Financial Conduct Authority (FRN: 211452) and is a member of the National Futures Association ("NFA"). Freight Investor Services PTE Ltd ('FIS PTE') is a private limited company, incorporated and registered in Singapore with company number 200603922G, and has subsidiary offices in India and Shanghai. Freight Investor Solutions DMCC ('FIS DMCC') is a private limited company, incorporated and registered in Dubai with company number DMCC1225. Further information about FIS including the location of its offices can be