EMISSIONS | OIL | FERROUS | FREIGHT | AGRI | METALS | ENERGY | PHYSICAL FREIGHT |

FIS

Fuel Oil Daily Morning Report

London +44 20 7090 1134 - info@freightinvestor.com | Singapore +65 6535 5189 - info@freightinvestor.asia | Shanghai +86 21 63012568

31 March 2023

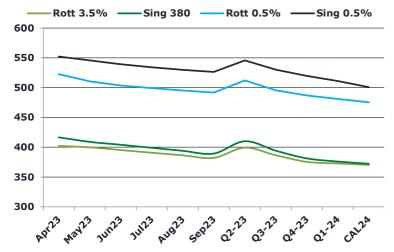
Oil and Energy Market News

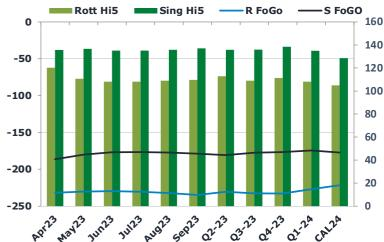
Oil prices dipped marginally during the Asian session as supply disruptions and bullish sentiment about Chinese demand resurgence were outweighed by uncertainty about today's upcoming US inflation data this afternoon. However, upon the injection of liquidity at European open, Brent crude futures ticked up to be trading currently higher than previous settlement of \$78.28/bbl.

Chevron is the highest bidder in front of BP, Equinor and Shell on the drilling rights for an area in the Gulf of Mexico that is estimated to hold nearly 30 billion barrels of oil.

Brent

78.55	Barges 3.5 %	Sing 380cst	Rott 0.5%	Sing 0.5%	Sing Hi5
Apr23	402.30	416.55	522.30	552.15	136
May23	399.80	409.05	510.30	545.65	137
Jun23	395.30	404.05	503.30	539.15	135
Jul23	390.80	399.05	498.80	534.15	135
Aug23	386.30	394.05	495.05	529.90	136
Sep23	382.05	389.30	491.55	526.40	137
Q2-23	399.25	410.00	512.00	545.75	136
Q3-23	386.50	394.25	495.25	530.25	136
Q4-23	375.50	381.25	486.75	519.75	139
Q1-24	372.75	376.00	480.75	511.00	135
CAL24	370.25	372.25	475.00	500.75	129





Fuel Oil Market News Fuel oil cracks are all flat on the day so far this morning and front month spreads seem fairly illiquid as we are at the end of the month and most hedgers have already rolled exposure.

HSFO EW marginally lower, offered on screen at \$14.50/mt having settled 25 cents above that level.

Oil markets await fresh direction from an OPEC meeting next week.

	Rott GOFO	Sing GOFO	R FoGo	S FoGO	Rott Hi5
Apr23	351.76	322.01	-231.75	-186.50	120
May23	340.70	316.84	-230.25	-180.25	111
Jun23	337.78	312.16	-229.75	-177.00	108
Jul23	338.58	311.94	-230.50	-176.75	108
Aug23	341.12	313.22	-232.25	-177.25	109
Sep23	344.13	315.73	-234.75	-178.75	110
Q2-23	343.25	316.38	-230.50	-180.75	113
Q3-23	341.25	313.50	-232.50	-177.50	109
Q4-23	344.00	315.33	-232.75	-176.75	111
Q1-24	335.00	309.40	-227.00	-174.50	108
CAL24	326.25	305.70	-221.50	-177.25	105

EMISSIONS | OIL | FERROUS | FREIGHT | AGRI | METALS | ENERGY | PHYSICAL FREIGHT |

Fuel Oil Daily Morning Report

London +44 20 7090 1134 - info@freightinvestor.com | Singapore +65 6535 5189 - info@freightinvestor.asia | Shanghai +86 21 63012568

31 March 2023

TIME SPREADS FUEL

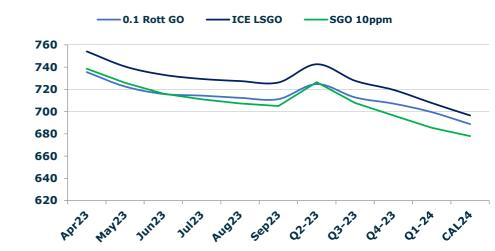
	Barges 3.5	S 380	Rott 0.5%	Sing 0.5%
Mar23/Apr23	2.50	7.50	12.00	6.50
Apr23/May23	4.50	5.00	7.00	6.50
May23/Jun23	4.50	5.00	4.50	5.00
Jun23/Jul23	4.50	5.00	3.75	4.25
Jul23/Aug23	4.25	4.75	3.50	3.50
Q2-23/Q3-23	15.75	5.25	16.75	15.50
Q3-23/Q4-23	13.00	7.50	8.50	10.50
Q4-23/Q1-24	5.25	-1.75	6.00	8.75
				-
CAL24/CAL25	7.75	7.50	11.5	11.25

GASOIL CURVES

	Rott 0.1	SGO 10ppm	ICE GO
Apr23	735.6	738.6	754.1
May23	722.5	725.9	740.5
Jun23	715.8	716.2	733.1
Jul23	714.4	711.0	729.4
Aug23	712.4	707.3	727.4
Sep23	711.2	705.0	726.2
Q2-23	724.8	726.4	742.5
Q3-23	712.8	707.8	727.8
Q4-23	707.3	696.6	719.5
Q1-24	699.5	685.4	707.8
CAL24	688.8	678.0	696.5

EW SPREAD

	EW380	EW0.5%
Apr23	14.25	29.85
May23	9.25	35.35
Jun23	8.75	35.85
Jul23	8.25	35.35
Aug23	7.75	34.85
Sep23	7.25	34.85
Q2-23	10.75	33.75
Q3-23	7.75	35.00
Q4-23	5.75	33.00
Q1-24	3.25	30.25
CAL24	3.00	25.75



Contact US:

Luke Longhurst

Email: lukel@freightinvestor.com Mobile: (+44) 7966 968761

Jessie Deng

Email: jessied@freightinvestor.com

Mobile: (+86) 13524516743

Ricky Forman

Email: rickyf@freightinvestor.com

Mobile: (+44) 7868 708719

Jarryd Smith

Email: jarryds@freightinvestor.com

Mobile: (+65) 8798 4987

Sam Twvford

Email: samt@freightinvestor.com

Mobile: (+44) 7729 118643

The information provided in this communication is not intended for retail clients. It is general in nature only and does not constitute advice or an offer to sell, or the solicitation of an offer to purchase any swap or other financial instruments, nor constitute any recommendation on our part. The information has been prepared without considering your investment objectives, financial situation, or knowledge and experience. This material is not a research report and is not intended as such. FIS is not responsible for any trading decisions taken based on this communication. Trading swaps and over-the-counter derivatives, exchange-traded derivatives, and options involve substantial risk and are not suitable for all investors. You are advised to perform an independent investigation to determine whether a transaction is suitable for you. No part of this material may be copied or duplicated in any form by any means or redistributed without our prior written consent. Freight Investor Services Ltd (FIS) is authorised and regulated by the Financial Conduct Authority (FRN: 211452) and is a member of the National Futures Association ("NFA"). Freight Investor Services PTE Ltd ('FIS PTE') is a private limited company, incorporated and registered in Singapore with company number 200603922G, and has subsidiary offices in India and Shanghai. Freight Investor Solutions DMCC ('FIS DMCC') is a private limited company, incorporated and registered in Dubai with company number DMCC1225. Further information about FIS including the location of its offices can be