FIS

Fuel Oil Daily Evening Report

London +44 20 7090 1134 - info@freightinvestor.com | Singapore +65 6535 5189 - info@freightinvestor.asia | Shanghai +86 21 63012568

Brent

31 March 2023

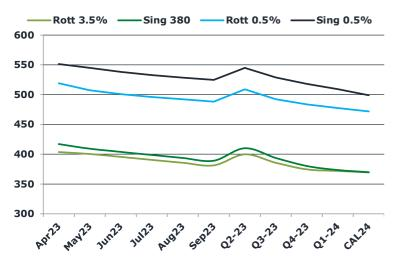
Oil and Energy Market News

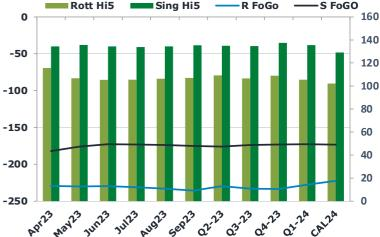
The ongoing Iraqi supply disruption is offering support to the oil market. At the time of writing, the high of the day is \$79.48/bbl which we touched at around 1440 GMT amid Kurdistan shutting in production.

Another bullish factor in the market is the news that crude oil production from OPEC+ dropped this month. OPEC+ is set to stick to the agreement from October 2022 to cut production by 2 million bpd until 2023.

After a review on the matter, the price cap for Russian crude oil will remain at \$60/bbl.

78.66	Barges 3.5 %	Sing 380cst	Rott 0.5%	Sing 0.5%	Sing Hi5
Apr23	403.50	416.75	519.05	551.15	134
May23	400.50	409.00	507.30	544.65	136
Jun23	395.50	403.75	500.80	538.15	134
Jul23	390.50	398.75	496.05	532.65	134
Aug23	385.75	393.75	492.05	528.15	134
Sep23	381.25	389.00	488.30	524.40	135
Q2-23	399.75	409.75	509.00	544.75	135
Q3-23	385.75	393.75	492.25	528.50	135
Q4-23	374.50	380.25	483.50	517.75	138
Q1-24	372.00	373.50	477.50	509.00	136
CAL24	369.50	369.75	471.75	498.75	129





Fuel Oil Market News

Low sulphur cracks slipped in today's trading, whilst the Rotterdam 3.5% barges crack strengthened significantly in the morning to highs of \$14.30/mt, before falling back to near settlement into the afternoon as crude climbed.

HSFO EW weaker today at \$12.75/mt last done – two dollars lower than previous settlement.

Shanghai came in looking for bids on the Asian HSFO during the arbitrage session. Some clips were printing in the market on the Aug23, however the Chinese futures did not seem to line up for arbitrage on the most part.

	Rott GOFO	Sing GOFO	R FoGo	S FoGO	Rott Hi5
Apr23	344.96	316.46	-229.50	-182.00	116
May23	336.75	311.54	-230.00	-176.00	107
Jun23	335.17	307.11	-229.75	-172.75	105
Jul23	336.80	306.89	-231.25	-173.00	106
Aug23	339.58	308.17	-233.25	-173.75	106
Sep23	342.80	310.68	-235.75	-175.25	107
Q2-23	339.00	311.04	-229.75	-176.00	109
Q3-23	339.75	308.41	-233.25	-173.75	107
Q4-23	342.50	310.74	-233.50	-173.25	109
Q1-24	333.25	308.18	-227.75	-172.75	106
CAL24	324.75	302.61	-222.50	-173.50	102

| EMISSIONS | <mark>OIL</mark> | FERROUS | FREIGHT | AGRI | METALS | ENERGY | PHYSICAL FREIGHT |

S Fuel Oil Daily Evening Report

London +44 20 7090 1134 - info@freightinvestor.com | Singapore +65 6535 5189 - info@freightinvestor.asia | Shanghai +86 21 63012568

31 March 2023

TIME SPREADS FUEL

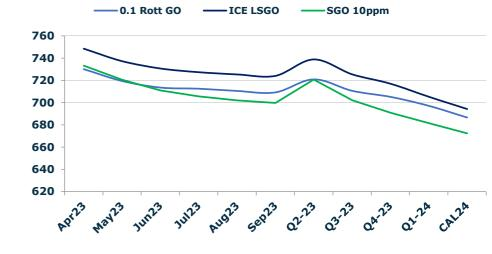
	Barges 3.5	S 380	Rott 0.5%	Sing 0.5%
Mar23/Apr23	3.00	7.75	11.75	6.50
Apr23/May23	5.00	5.25	6.50	6.50
May23/Jun23	5.00	5.00	4.75	5.50
Jun23/Jul23	4.75	5.00	4.00	4.50
Jul23/Aug23	4.50	4.75	3.75	3.75
Q2-23/Q3-23	16.00	5.25	16.75	16.25
Q3-23/Q4-23	13.50	7.50	8.75	10.75
Q4-23/Q1-24	6.75	-1.75	6.00	8.75
CAL24/CAL25	7.75	7.50	9.0	11.75

GASOIL CURVES

	Rott 0.1	SGO 10ppm	ICE GO
Apr23	730.0	733.2	748.5
May23	719.3	720.5	737.3
Jun23	713.4	710.9	730.7
Jul23	712.3	705.6	727.3
Aug23	710.3	701.9	725.3
Sep23	709.1	699.7	724.1
Q2-23	720.8	720.8	738.8
Q3-23	710.5	702.2	725.5
Q4-23	705.0	691.0	717.0
Q1-24	697.0	681.7	705.3
CAL24	686.5	672.4	694.3

EW SPREAD

	EW380	EW0.5%
Apr23	13.25	32.10
May23	8.50	37.35
Jun23	8.25	37.35
Jul23	8.25	36.60
Aug23	8.00	36.10
Sep23	7.75	36.10
Q2-23	10.00	35.75
Q3-23	8.00	36.25
Q4-23	5.75	34.25
Q1-24	1.50	31.50
CAL24	3.00	27.00



Contact US:

Luke Longhurst Email: lukel@freightinvestor.com Mobile: (+44) 7966 968761

Jessie Deng

Email: jessied@freightinvestor.com Mobile: (+86) 13524516743

Ricky Forman Email: rickyf@freightinvestor.com

Mobile: (+44) 7868 708719

Jarryd Smith

Email: jarryds@freightinvestor.com Mobile: (+65) 8798 4987 Sam Twyford Email: samt@freightinvestor.com Mobile: (+44) 7729 118643

The information provided in this communication is not intended for retail clients. It is general in nature only and does not constitute advice or an offer to sell, or the solicitation of an offer to purchase any swap or other financial instruments, nor constitute any recommendation on our part. The information has been prepared without considering your investment objectives, financial situation, or knowledge and experience. This material is not a research report and is not intended as such. FIS is not responsible for any trading decisions taken based on this communication. Trading swaps and over-the-counter derivatives, exchange-traded derivatives, and options involve substantial risk and are not suitable for all investors. You are advised to perform an independent investigation to determine whether a transaction is suitable for you. No part of this material may be copied or duplicated in any form by any means or redistributed without our prior written consent. Freight Investor Services Ltd (FIS) is authorised and regulated by the Financial Conduct Authority (FRN: 211452) and is a member of the National Futures Association ("NFA"). Freight Investor Services PTE Ltd ('FIS PTE') is a private limited company, incorporated and registered in Singapore with company number 200603922G, and has subsidiary offices in India and Shanghai. Freight Investor Solutions DMCC ('FIS DMCC') is a private limited company, incorporated and registered in Dubai with company number DMCC1225. Further information about FIS including the location of its offices can be