EMISSIONS | OIL | FERROUS | FREIGHT | AGRI | METALS | ENERGY | PHYSICAL FREIGHT |

# FIS

# **Fuel Oil Daily Evening Report**

London +44 20 7090 1134 - info@freightinvestor.com | Singapore +65 6535 5189 - info@freightinvestor.asia | Shanghai +86 21 63012568

### 03 April 2023

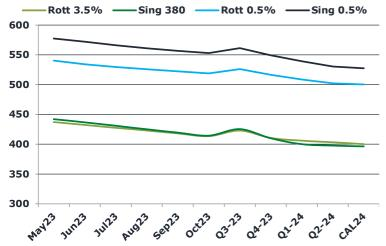
### Oil and Energy Market News

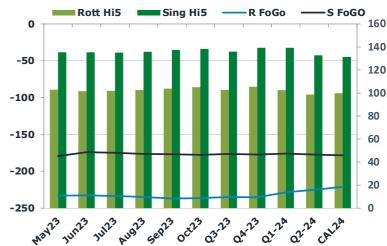
Brent crude futures traded a \$2.50 range from an opening high of \$86.44/bbl on OPEC+ production cuts that have acted as a support to oil markets. The cuts came as a surprise to the markets, hence the extreme price shock from Fridays settlement of \$79.89/bbl.

The cuts have prompted Goldman Sachs to raise their oil price forecast by \$5 from \$90/bbl at the end of the year for Brent crude.

### **Brent**

84.75	Barges 3.5 %	Sing 380cst	Rott 0.5%	Sing 0.5%	Sing Hi5
May23	437.15	442.15	540.00	577.50	135
Jun23	432.40	436.65	534.00	572.00	135
Jul23	427.65	430.90	529.50	566.00	135
Aug23	422.90	425.15	525.50	561.00	136
Sep23	418.15	419.40	522.00	556.75	137
Oct23	413.65	414.40	518.75	552.75	138
Q3-23	423.00	425.25	525.75	561.25	136
Q4-23	410.50	410.00	516.00	549.25	139
Q1-24	406.00	400.00	508.50	539.25	139
Q2-24	403.25	397.75	502.00	530.50	133
CAL24	400.25	396.25	500.00	527.50	131





## Fuel Oil Market News

Sing 0.5% spreads were hit today in the front contracts, trading down \$1 in the Apr23/May23 and May23/Jun23 contracts. However, the following spreads actually strengthened on the day and back ends were stronger also.

Rotterdam 3.5% barges crack was getting sold off into the European closing window, to approach UK market close at -\$15.55/mt for the front month May23 contract.

Sing 0.5% crack traded as much as a dollar lower on the day at \$6.25/bbl.

	Rott GOFO	Sing GOFO	R FoGo	S FoGO	Rott Hi5
May23	335.98	314.73	-233.25	-179.50	103
Jun23	334.15	309.42	-232.50	-174.00	102
Jul23	335.35	309.96	-233.50	-174.75	102
Aug23	337.71	311.98	-235.00	-176.25	103
Sep23	340.83	314.38	-237.00	-177.00	104
Oct23	341.43	316.03	-236.25	-177.75	105
Q3-23	337.75	312.30	-235.00	-176.25	103
Q4-23	340.75	316.38	-235.25	-177.25	106
Q1-24	331.00	315.20	-228.50	-176.00	103
Q2-24	323.75	310.00	-225.00	-177.25	99
CAL24	321.00	309.64	-221.25	-178.50	100

EMISSIONS | OIL | FERROUS | FREIGHT | AGRI | METALS | ENERGY | PHYSICAL FREIGHT |

# **Fuel Oil Daily Evening Report**

London +44 20 7090 1134 - info@freightinvestor.com | Singapore +65 6535 5189 - info@freightinvestor.asia | Shanghai +86 21 63012568

### 03 April 2023

### **TIME SPREADS FUEL**

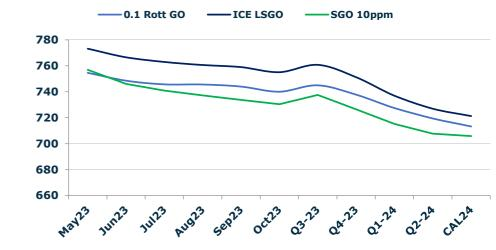
	Barges 3.5	S 380	Rott 0.5%	Sing 0.5%
Mar23/Apr23	4.75	5.50	6.00	5.50
Apr23/May23	4.75	5.75	4.50	6.00
May23/Jun23	4.75	5.75	4.00	5.00
Jun23/Jul23	4.75	5.75	3.50	4.25
Jul23/Aug23	4.50	5.00	3.25	4.00
Q2-23/Q3-23	15.25	5.25	9.75	12.00
Q3-23/Q4-23	10.00	7.50	7.50	10.00
Q4-23/Q1-24	2.25	-1.75	6.50	8.75
				_
CAL24/CAL25	9.50	9.50	12.3	19.75

#### **GASOIL CURVES**

	Rott 0.1	SGO 10ppm	ICE GO
May23	754.6	756.9	773.1
Jun23	748.6	746.1	766.6
Jul23	745.8	740.9	763.0
Aug23	745.6	737.1	760.6
Sep23	744.0	733.8	759.0
Oct23	740.1	730.4	755.1
Q3-23	745.0	737.6	760.8
Q4-23	737.8	726.4	751.3
Q1-24	727.5	715.2	737.0
Q2-24	719.5	707.8	727.0
CAL24	713.3	705.9	721.3

#### **EW SPREAD**

	EW380	EW0.5%
May23	5.00	37.50
Jun23	4.25	38.00
Jul23	3.25	36.50
Aug23	2.25	35.50
Sep23	1.25	34.75
Oct23	0.75	34.00
Q3-23	2.25	35.50
Q4-23	-0.50	33.25
Q1-24	-6.00	30.75
Q2-24	-5.50	28.50
CAL24	3.75	27.50



### **Contact US:**

**Luke Longhurst** 

Email: lukel@freightinvestor.com Mobile: (+44) 7966 968761

Jessie Deng

Email: jessied@freightinvestor.com

Mobile: (+86) 13524516743

**Ricky Forman** 

Email: rickyf@freightinvestor.com

Mobile: (+44) 7868 708719

**Jarryd Smith** 

Email: jarryds@freightinvestor.com

Mobile: (+65) 8798 4987

Sam Twvford

Email: samt@freightinvestor.com

Mobile: (+44) 7729 118643

The information provided in this communication is not intended for retail clients. It is general in nature only and does not constitute advice or an offer to sell, or the solicitation of an offer to purchase any swap or other financial instruments, nor constitute any recommendation on our part. The information has been prepared without considering your investment objectives, financial situation, or knowledge and experience. This material is not a research report and is not intended as such. FIS is not responsible for any trading decisions taken based on this communication. Trading swaps and over-the-counter derivatives, exchange-traded derivatives, and options involve substantial risk and are not suitable for all investors. You are advised to perform an independent investigation to determine whether a transaction is suitable for you. No part of this material may be copied or duplicated in any form by any means or redistributed without our prior written consent. Freight Investor Services Ltd (FIS) is authorised and regulated by the Financial Conduct Authority (FRN: 211452) and is a member of the National Futures Association ("NFA"). Freight Investor Services PTE Ltd ('FIS PTE') is a private limited company, incorporated and registered in Singapore with company number 200603922G, and has subsidiary offices in India and Shanghai. Freight Investor Solutions DMCC ('FIS DMCC') is a private limited company, incorporated and registered in Dubai with company number DMCC1225. Further information about FIS including the location of its offices can be