EMISSIONS | OIL | FERROUS | FREIGHT | AGRI | METALS | ENERGY | PHYSICAL FREIGHT |

FIS

Fuel Oil Daily Morning Report

London +44 20 7090 1134 - info@freightinvestor.com | Singapore +65 6535 5189 - info@freightinvestor.asia | Shanghai +86 21 63012568

05 April 2023

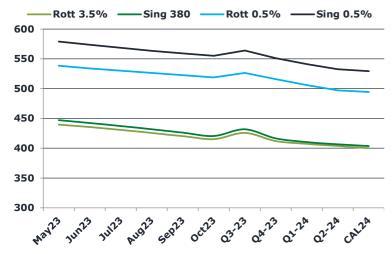
Oil and Energy Market News

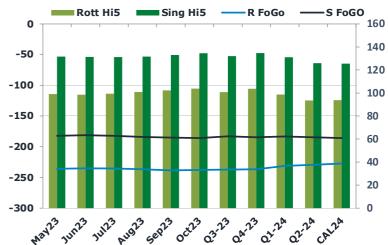
Brent crude prices dropped by almost two dollars yesterday afternoon on news that Iraq had reached a temporary deal with the country's semi-autonomous Kurdish region (KRG) to resume oil exports of 450,000 barrels per day from northern Iraq via a pipeline to Turkey. The exports were halted last month after an arbitration process sided with Iraq regarding a long dispute over oil exports by the KRG. Despite this, Brent futures settled completely flat on the day at \$84.94/bbl.

Oil futures up this morning after API data released last night shows a shed of 4.35 million barrels from an expected 1.8 million. Gasoline inventories also fell.

Brent

85.34	Barges 3.5 %	Sing 380cst	Rott 0.5%	Sing 0.5%	Sing Hi5
May23	439.25	447.25	538.30	578.95	132
Jun23	435.25	442.25	533.80	573.70	131
Jul23	430.50	437.25	529.80	568.45	131
Aug23	425.25	431.75	526.05	563.45	132
Sep23	420.00	426.25	522.30	559.20	133
Oct23	415.00	420.50	518.80	554.95	134
Q3-23	425.25	431.75	526.00	563.75	132
Q4-23	411.75	416.50	515.50	551.25	135
Q1-24	407.00	410.25	505.75	541.25	131
Q2-24	403.50	406.50	497.00	532.50	126
CAL24	400.25	403.75	494.00	529.25	126





Fuel Oil Market News

Euro 0.5% crack settled in the negative territory yesterday at -\$0.12/bbl for the May23 contract. Cracks are yet to trade in the market but we are pegging at settlement, so Sing 0.5% crack at \$6.25/bbl and Rotterdam 3.5% barges crack at -\$15.75/mt.

Liquidity is thin this morning in the absence of the Chinese market. Today is the Qingming Festival which is observed across China and Southeast Asia so there will be no market participants from the part of the world trading today, including no arbitrage session.

	_				
	Rott GOFO	Sing GOFO	R FoGo	S FoGO	Rott Hi5
May23	335.17	313.92	-236.00	-182.25	99
Jun23	333.43	312.58	-235.00	-181.25	99
Jul23	334.92	313.49	-235.50	-182.25	99
Aug23	337.51	315.63	-236.75	-184.00	101
Sep23	340.89	318.15	-238.50	-185.25	102
Oct23	341.56	320.18	-237.75	-185.75	104
Q3-23	337.75	315.11	-237.00	-183.00	101
Q4-23	340.50	319.19	-236.75	-184.50	104
Q1-24	330.00	314.26	-231.25	-183.25	99
Q2-24	323.00	310.56	-229.50	-184.50	94
CAL24	321.00	311.45	-227.25	-186.00	94

EMISSIONS | OIL | FERROUS | FREIGHT | AGRI | METALS | ENERGY | PHYSICAL FREIGHT |

FIS

Fuel Oil Daily Morning Report

London +44 20 7090 1134 - info@freightinvestor.com | Singapore +65 6535 5189 - info@freightinvestor.asia | Shanghai +86 21 63012568

05 April 2023

TIME SPREADS FUEL

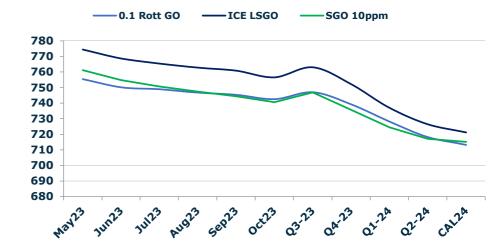
	Barges 3.5	S 380	Rott 0.5%	Sing 0.5%
May23/Jun23	4.00	5.00	4.50	5.25
Jun23/Jul23	4.75	5.00	4.00	5.25
Jul23/Aug23	5.25	5.50	3.75	5.00
Aug23/Sep23	5.25	5.50	3.75	4.25
Sep23/Oct23	5.00	5.75	3.50	4.25
Q3-23/Q4-23	15.25	5.25	10.50	12.50
Q4-23/Q1-24	6.25	7.50	9.75	10.00
Q1-24/Q2-24	3.75	-1.75	8.75	8.75
CAL24/CAL25	13.75	14.00	19.8	18.75
EW CDDEAD	-			-

GASOIL CURVES

	Rott 0.1	SGO 10ppm	ICE GO
May23	755.4	761.2	774.4
Jun23	750.2	754.8	768.7
Jul23	748.9	750.7	765.4
Aug23	746.8	747.4	762.8
Sep23	745.4	744.4	760.9
Oct23	742.6	740.7	756.6
Q3-23	747.0	746.9	763.0
Q4-23	739.3	735.7	752.3
Q1-24	728.3	724.5	737.0
Q2-24	718.3	717.1	726.5
CAL24	713.3	715.2	721.3

EW SPREAD

,		
	EW380	EW0.5%
May23	8.00	40.65
Jun23	7.00	39.90
Jul23	6.75	38.65
Aug23	6.50	37.40
Sep23	6.25	36.90
Oct23	5.50	36.15
Q3-23	6.50	37.75
Q4-23	4.75	35.75
Q1-24	3.25	35.50
Q2-24	3.00	35.50
CAL24	3.75	35.25



Contact US:

Luke Longhurst

Email: lukel@freightinvestor.com Mobile: (+44) 7966 968761

Jessie Deng

Email: jessied@freightinvestor.com Mobile: (+86) 13524516743 **Ricky Forman**

Email: rickyf@freightinvestor.com

Mobile: (+44) 7868 708719

Jarryd Smith

Email: jarryds@freightinvestor.com

Mobile: (+65) 8798 4987

Sam Twyford

 $\textbf{Email:} \ samt@freightinvestor.com$

Mobile: (+44) 7729 118643

The information provided in this communication is not intended for retail clients. It is general in nature only and does not constitute advice or an offer to sell, or the solicitation of an offer to purchase any swap or other financial instruments, nor constitute any recommendation on our part. The information has been prepared without considering your investment objectives, financial situation, or knowledge and experience. This material is not a research report and is not intended as such. FIS is not responsible for any trading decisions taken based on this communication. Trading swaps and over-the-counter derivatives, exchange-traded derivatives, and options involve substantial risk and are not suitable for all investors. You are advised to perform an independent investigation to determine whether a transaction is suitable for you. No part of this material may be copied or duplicated in any form by any means or redistributed without our prior written consent. Freight Investor Services Ltd (FIS) is authorised and regulated by the Financial Conduct Authority (FRN: 211452) and is a member of the National Futures Association ("NFA"). Freight Investor Services PTE Ltd ('FIS PTE') is a private limited company, incorporated and registered in Singapore with company number 200603922G, and has subsidiary offices in India and Shanghai. Freight Investor Solutions DMCC ('FIS DMCC') is a private limited company, incorporated and registered in Dubai with company number DMCC1225. Further information about FIS including the location of its offices can be