EMISSIONS | OIL | FERROUS | FREIGHT | AGRI | METALS | ENERGY | PHYSICAL FREIGHT |

FIS

Fuel Oil Daily Morning Report

London +44 20 7090 1134 - info@freightinvestor.com | Singapore +65 6535 5189 - info@freightinvestor.asia | Shanghai +86 21 63012568

06 April 2023

Oil and Energy Market News

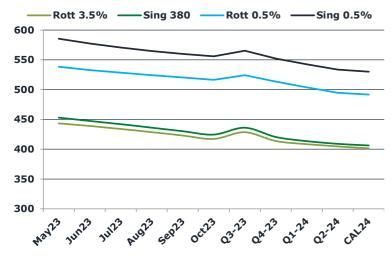
After choppy trading yesterday, Brent crude futures settled flat on the day again at \$84.99/bbl.

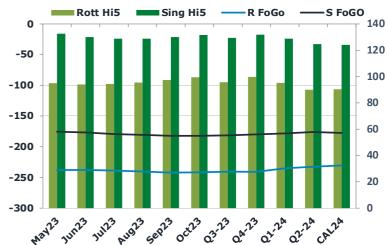
Following the OPEC+ production cuts, Saudi Arabia have now raised the prices of its crude to Asia by 30 cents per barrel.

Fuel markets in the US are lagging the oil rally following OPEC+'s surprise production cuts, an indication that demand uncertainty is looming larger than supply concerns.

Brent

84.67	Barges 3.5 %	Sing 380cst	Rott 0.5%	Sing 0.5%	Sing Hi5
May23	443.45	452.95	538.40	585.40	132
Jun23	438.95	447.45	532.90	577.40	130
Jul23	433.95	441.95	528.40	570.65	129
Aug23	428.70	436.20	524.15	564.90	129
Sep23	422.95	430.20	520.40	560.15	130
Oct23	417.20	424.45	516.65	555.90	131
Q3-23	428.50	436.00	524.25	565.25	129
Q4-23	413.75	420.50	513.50	552.25	132
Q1-24	408.50	413.50	503.75	542.25	129
Q2-24	404.75	409.00	494.75	533.50	125
CAL24	401.50	406.25	491.75	530.25	124





Fuel Oil Market News

The return of the Asian market has certainly been felt this morning, with a very busy early session where Shanghai came in buyers of the high and low sulphur fuel oil in May23 and Jul23, respectively. Lots of liquidity has been injected back into the market compared with yesterday.

Cracks across the board are pushing stronger despite brent being off, Sing 0.5% crack is pricing at \$7.90/bbl vs a settlement of \$7.05/bbl, again showing some strength in the VLSFO market for now.

	Rott GOFO	Sing GOFO	R FoGo	S FoGO	Rott Hi5
May23	333.01	308.01	-238.00	-175.50	95
Jun23	331.69	306.80	-237.75	-176.75	94
Jul23	333.30	307.83	-238.75	-179.25	94
Aug23	335.81	309.49	-240.25	-180.75	95
Sep23	339.69	312.13	-242.25	-182.25	97
Oct23	341.27	313.79	-241.75	-182.25	99
Q3-23	336.25	310.86	-240.50	-181.50	96
Q4-23	340.50	311.46	-240.75	-179.75	100
Q1-24	330.25	307.29	-235.00	-178.50	95
Q2-24	322.50	300.61	-232.50	-176.00	90
CAL24	320.75	301.50	-230.50	-177.50	90

EMISSIONS | OIL | FERROUS | FREIGHT | AGRI | METALS | ENERGY | PHYSICAL FREIGHT |

Fuel Oil Daily Morning Report

London +44 20 7090 1134 - info@freightinvestor.com | Singapore +65 6535 5189 - info@freightinvestor.asia | Shanghai +86 21 63012568

06 April 2023

TIME SPREADS FUEL

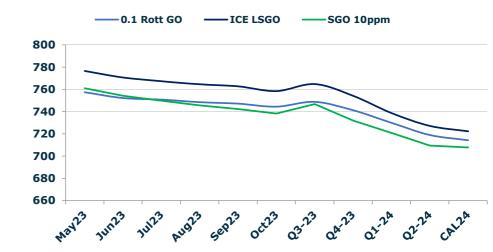
	Barges 3.5	S 380	Rott 0.5%	Sing 0.5%
May23/Jun23	4.50	5.50	5.50	8.00
Jun23/Jul23	5.00	5.50	4.50	6.75
Jul23/Aug23	5.25	5.75	4.25	5.75
Aug23/Sep23	5.75	6.00	3.75	4.75
Sep23/Oct23	5.75	5.75	3.75	4.25
Q3-23/Q4-23	15.50	5.25	10.75	13.00
Q4-23/Q1-24	7.00	7.50	9.75	10.00
Q1-24/Q2-24	4.50	-1.75	9.00	8.75
CAL24/CAL25	13.25	13.00	15.5	21.00

GASOIL CURVES

	Rott 0.1	SGO 10ppm	ICE GO
May23	757.5	761.0	776.5
Jun23	752.1	754.3	770.6
Jul23	750.8	749.8	767.3
Aug23	748.5	745.7	764.5
Sep23	747.1	742.3	762.6
Oct23	744.5	738.2	758.5
Q3-23	748.8	746.9	764.8
Q4-23	741.3	732.0	754.3
Q1-24	730.0	720.8	738.8
Q2-24	719.0	709.6	727.3
CAL24	714.3	707.8	722.3

EW SPREAD

	EW380	EW0.5%
May23	9.50	47.00
Jun23	8.50	44.50
Jul23	8.00	42.25
Aug23	7.50	40.75
Sep23	7.25	39.75
Oct23	7.25	39.25
Q3-23	7.50	41.00
Q4-23	6.75	38.75
Q1-24	5.00	38.50
Q2-24	4.25	38.75
CAL24	3.75	38.50



Contact US:

Luke Longhurst

Email: lukel@freightinvestor.com Mobile: (+44) 7966 968761

Jessie Deng

Email: jessied@freightinvestor.com

Mobile: (+86) 13524516743

Ricky Forman

Email: rickyf@freightinvestor.com

Mobile: (+44) 7868 708719

Jarryd Smith

Email: jarryds@freightinvestor.com

Mobile: (+65) 8798 4987

Sam Twvford

Email: samt@freightinvestor.com

Mobile: (+44) 7729 118643

The information provided in this communication is not intended for retail clients. It is general in nature only and does not constitute advice or an offer to sell, or the solicitation of an offer to purchase any swap or other financial instruments, nor constitute any recommendation on our part. The information has been prepared without considering your investment objectives, financial situation, or knowledge and experience. This material is not a research report and is not intended as such. FIS is not responsible for any trading decisions taken based on this communication. Trading swaps and over-the-counter derivatives, exchange-traded derivatives, and options involve substantial risk and are not suitable for all investors. You are advised to perform an independent investigation to determine whether a transaction is suitable for you. No part of this material may be copied or duplicated in any form by any means or redistributed without our prior written consent. Freight Investor Services Ltd (FIS) is authorised and regulated by the Financial Conduct Authority (FRN: 211452) and is a member of the National Futures Association ("NFA"). Freight Investor Services PTE Ltd ('FIS PTE') is a private limited company, incorporated and registered in Singapore with company number 200603922G, and has subsidiary offices in India and Shanghai. Freight Investor Solutions DMCC ('FIS DMCC') is a private limited company, incorporated and registered in Dubai with company number DMCC1225. Further information about FIS including the location of its offices can be