EMISSIONS | OIL | FERROUS | FREIGHT | AGRI | METALS | ENERGY | PHYSICAL FREIGHT |

FIS

Fuel Oil Daily Morning Report

London +44 20 7090 1134 - info@freightinvestor.com | Singapore +65 6535 5189 - info@freightinvestor.asia | Shanghai +86 21 63012568

11 April 2023

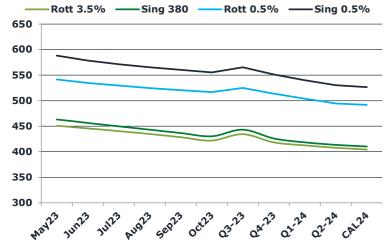
Oil and Energy Market News

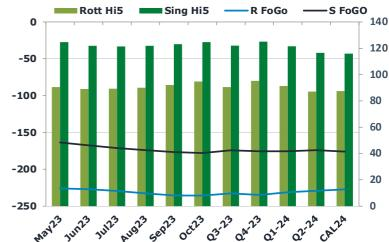
As most countries were observing the Easter Bank Holiday Monday yesterday, Brent crude futures settled around 1% lower on thin trading volumes. However, the market has made a partial recovery in early morning trading today as European players return to the market and worries turn again to supply tightness. Russian oil output is reported to have fallen by 700,000 bpd in March – more than the previously planned 500,000 bpd.

Brent futures for Jun23 settled at \$84.18/bbl on Monday evening.

Brent

84.79	Barges 3.5 %	Sing 380cst	Rott 0.5%	Sing 0.5%	Sing Hi5
May23	450.95	463.20	541.45	587.80	125
Jun23	445.70	456.45	534.70	578.30	122
Jul23	440.45	449.70	529.70	571.05	121
Aug23	434.70	443.20	524.70	565.05	122
Sep23	428.45	436.70	520.45	559.80	123
Oct23	421.95	430.20	516.70	554.80	125
Q3-23	434.50	443.25	525.00	565.25	122
Q4-23	418.25	426.00	513.50	551.00	125
Q1-24	412.50	418.25	503.75	539.75	122
Q2-24	407.75	413.50	494.75	530.00	117
CAL24	404.25	410.25	491.75	526.25	116





Fuel Oil Market News

We're seeing some dramatic strengthening in the Rotterdam 3.5% barges crack on high demand in South Asia for power generation.

High sulphur Sing and Euro spreads are stronger than the end of last week by over a dollar in the front months.

Sing 0.5% crack trading marginally stronger this morning, printing last at \$8.20/bbl.

	Rott GOFO	Sing GOFO	R FoGo	S FoGO	Rott Hi5
May23	316.38	288.13	-226.00	-163.50	91
Jun23	316.07	289.30	-227.00	-167.50	89
Jul23	318.72	292.69	-229.50	-171.25	89
Aug23	322.58	295.84	-232.50	-174.00	90
Sep23	327.53	299.73	-235.50	-176.75	92
Oct23	330.49	302.51	-235.75	-178.00	95
Q3-23	323.00	296.16	-232.50	-174.25	91
Q4-23	330.25	300.38	-235.00	-175.50	95
Q1-24	322.25	296.95	-231.00	-175.50	91
Q2-24	316.25	290.53	-229.25	-174.00	87
CAL24	314.75	291.91	-227.25	-176.00	88

EMISSIONS | OIL | FERROUS | FREIGHT | AGRI | METALS | ENERGY | PHYSICAL FREIGHT |

Fuel Oil Daily Morning Report

London +44 20 7090 1134 - info@freightinvestor.com | Singapore +65 6535 5189 - info@freightinvestor.asia | Shanghai +86 21 63012568

11 April 2023

TIME SPREADS FUEL

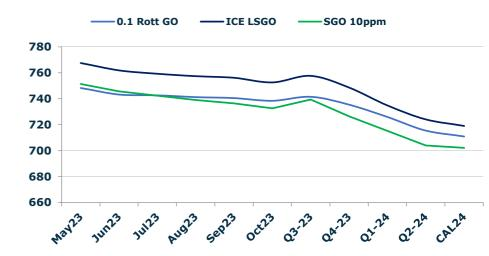
	Barges 3.5	S 380	Rott 0.5%	Sing 0.5%
May23/Jun23	5.25	6.75	6.75	9.50
Jun23/Jul23	5.25	6.75	5.00	7.25
Jul23/Aug23	5.75	6.50	5.00	6.00
Aug23/Sep23	6.25	6.50	4.25	5.25
Sep23/Oct23	6.50	6.50	3.75	5.00
Q3-23/Q4-23	17.25	5.25	11.50	14.25
Q4-23/Q1-24	7.75	7.50	9.75	11.25
Q1-24/Q2-24	4.75	-1.75	9.00	9.75
				_
CAL24/CAL25	15.00	15.00	15.0	15.75

GASOIL CURVES

1			
	Rott 0.1	SGO 10ppm	ICE GO
May23	748.3	751.3	767.3
Jun23	743.3	745.7	761.8
Jul23	742.7	742.4	759.2
Aug23	741.3	739.0	757.3
Sep23	740.5	736.4	756.0
Oct23	738.4	732.7	752.4
Q3-23	741.5	739.4	757.5
Q4-23	735.5	726.4	748.5
Q1-24	726.0	715.2	734.8
Q2-24	715.5	704.0	724.0
CAL24	711.0	702.2	719.0

EW SPREAD

	EW380	EW0.5%
May23	12.25	46.35
Jun23	10.75	43.60
Jul23	9.25	41.35
Aug23	8.50	40.35
Sep23	8.25	39.35
Oct23	8.25	38.10
Q3-23	8.75	40.25
Q4-23	7.75	37.50
Q1-24	5.75	36.00
Q2-24	5.75	35.25
CAL24	6.00	34.50



Contact US:

Luke Longhurst

Email: lukel@freightinvestor.com Mobile: (+44) 7966 968761

Jessie Deng

Email: jessied@freightinvestor.com Mobile: (+86) 13524516743

Ricky Forman

Email: rickyf@freightinvestor.com

Mobile: (+44) 7868 708719

Jarryd Smith

Email: jarryds@freightinvestor.com

Mobile: (+65) 8798 4987

Sam Twvford

Email: samt@freightinvestor.com

Mobile: (+44) 7729 118643

The information provided in this communication is not intended for retail clients. It is general in nature only and does not constitute advice or an offer to sell, or the solicitation of an offer to purchase any swap or other financial instruments, nor constitute any recommendation on our part. The information has been prepared without considering your investment objectives, financial situation, or knowledge and experience. This material is not a research report and is not intended as such. FIS is not responsible for any trading decisions taken based on this communication. Trading swaps and over-the-counter derivatives, exchange-traded derivatives, and options involve substantial risk and are not suitable for all investors. You are advised to perform an independent investigation to determine whether a transaction is suitable for you. No part of this material may be copied or duplicated in any form by any means or redistributed without our prior written consent. Freight Investor Services Ltd (FIS) is authorised and regulated by the Financial Conduct Authority (FRN: 211452) and is a member of the National Futures Association ("NFA"). Freight Investor Services PTE Ltd ('FIS PTE') is a private limited company, incorporated and registered in Singapore with company number 200603922G, and has subsidiary offices in India and Shanghai. Freight Investor Solutions DMCC ('FIS DMCC') is a private limited company, incorporated and registered in Dubai with company number DMCC1225. Further information about FIS including the location of its offices can be