EMISSIONS | OIL | FERROUS | FREIGHT | AGRI | METALS | ENERGY | PHYSICAL FREIGHT |

FIS

Fuel Oil Daily Morning Report

London +44 20 7090 1134 - info@freightinvestor.com | Singapore +65 6535 5189 - info@freightinvestor.asia | Shanghai +86 21 63012568

13 April 2023

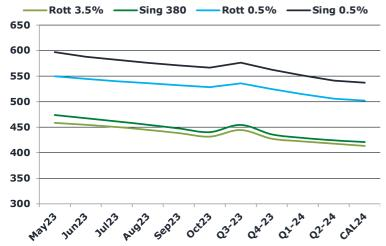
Oil and Energy Market News

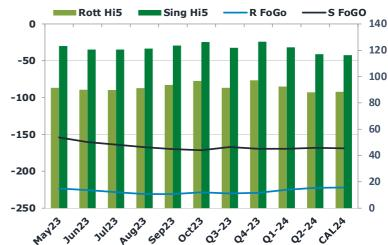
Brent crude futures settled higher last night at \$87.33/bbl after US inflation data came in lower than expected, thus softening the dollar and granting higher oil buying power to holders of foreign currency. The market is speculating whether the statistics will lead The Fed to ending its interest rate hikes.

The latest trade data from China this morning shows that crude oil imports in March surged to 12.37 million bpd - this is up from 10.66 million bpd in February and the largest volume seen since June 2020.

Brent

87.23	Barges 3.5 %	Sing 380cst	Rott 0.5%	Sing 0.5%	Sing Hi5
May23	458.35	473.85	549.80	597.10	123
Jun23	454.60	467.60	544.55	588.10	121
Jul23	450.35	461.35	540.05	581.85	121
Aug23	444.85	454.85	536.05	576.10	121
Sep23	438.35	447.60	532.05	571.10	124
Oct23	431.60	440.35	528.30	566.60	126
Q3-23	444.50	454.50	536.00	576.25	122
Q4-23	427.50	436.00	524.75	562.50	127
Q1-24	422.25	429.00	514.75	551.25	122
Q2-24	417.75	424.25	505.75	541.25	117
CAL24	413.50	421.00	502.00	537.25	116





Fuel Oil Market News

Euro 0.5% crack settled in the negative territory yesterday, at -\$0.03/bbl. Its yet to trade this morning with only a \$2.45 offer on screen and no bid. We mark value at settlement.

Sing 0.5% crack is 70 cents higher on the day, printing last at \$7.40/bbl for the front month.

Sing 10ppm gasoil spreads are trading actively this morning at flat levels on the day.

	Rott GOFO	Sing GOFO	R FoGo	S FoGO	Rott Hi5
May23	314.61	277.36	-223.25	-154.00	91
Jun23	315.45	280.63	-225.50	-160.25	90
Jul23	317.86	284.27	-228.25	-163.75	90
Aug23	321.99	288.54	-230.75	-167.25	91
Sep23	324.66	293.55	-231.00	-170.00	94
Oct23	325.24	297.82	-228.50	-171.50	97
Q3-23	321.50	288.64	-230.00	-167.00	92
Q4-23	326.50	295.96	-229.25	-169.50	97
Q1-24	317.50	291.79	-225.00	-169.50	93
Q2-24	310.50	285.36	-222.50	-168.25	88
CAL24	310.50	284.89	-222.00	-168.75	89

EMISSIONS | OIL | FERROUS | FREIGHT | AGRI | METALS | ENERGY | PHYSICAL FREIGHT |

FIS

Fuel Oil Daily Morning Report

London +44 20 7090 1134 - info@freightinvestor.com | Singapore +65 6535 5189 - info@freightinvestor.asia | Shanghai +86 21 63012568

13 April 2023

TIME SPREADS FUEL

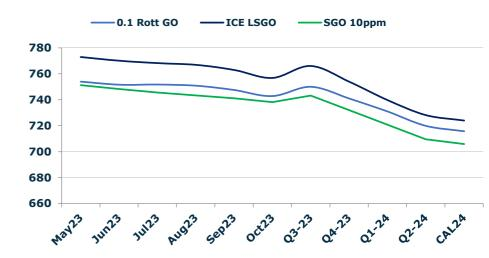
	Barges 3.5	S 380	Rott 0.5%	Sing 0.5%
May23/Jun23	3.75	6.25	5.25	9.00
Jun23/Jul23	4.25	6.25	4.50	6.25
Jul23/Aug23	5.50	6.50	4.00	5.75
Aug23/Sep23	6.50	7.25	4.00	5.00
Sep23/Oct23	6.75	7.25	3.75	4.50
Q3-23/Q4-23	18.50	5.25	11.25	13.75
Q4-23/Q1-24	7.00	7.50	10.00	11.25
Q1-24/Q2-24	4.75	-1.75	9.00	10.00
CAL24/CAL25	18.00	18.00	18.3	20.25

GASOIL CURVES

	D # 0.4	000.40	105.00
	Rott 0.1	SGO 10ppm	ICE GO
May23	754.0	751.2	773.0
Jun23	751.6	748.2	770.1
Jul23	751.7	745.6	768.2
Aug23	750.8	743.4	766.8
Sep23	747.5	741.2	763.0
Oct23	742.8	738.2	756.8
Q3-23	750.0	743.1	766.0
Q4-23	741.0	732.0	754.0
Q1-24	731.0	720.8	739.8
Q2-24	720.0	709.6	728.3
CAL24	715.8	705.9	724.0

EW SPREAD

	EW380	EW0.5%
May23	15.50	47.30
Jun23	13.00	43.55
Jul23	11.00	41.80
Aug23	10.00	40.05
Sep23	9.25	39.05
Oct23	8.75	38.30
Q3-23	10.00	40.25
Q4-23	8.50	37.75
Q1-24	6.75	36.50
Q2-24	6.50	35.50
CAL24	7.00	35.25



Contact US:

Luke Longhurst

Email: lukel@freightinvestor.com Mobile: (+44) 7966 968761

Jessie Deng

Email: jessied@freightinvestor.com

Mobile: (+86) 13524516743

Ricky Forman

Email: rickyf@freightinvestor.com

Mobile: (+44) 7868 708719

Jarryd Smith

Email: jarryds@freightinvestor.com

Mobile: (+65) 8798 4987

Sam Twyford

 $\textbf{Email:} \ samt@freightinvestor.com$

Mobile: (+44) 7729 118643

The information provided in this communication is not intended for retail clients. It is general in nature only and does not constitute advice or an offer to sell, or the solicitation of an offer to purchase any swap or other financial instruments, nor constitute any recommendation on our part. The information has been prepared without considering your investment objectives, financial situation, or knowledge and experience. This material is not a research report and is not intended as such. FIS is not responsible for any trading decisions taken based on this communication. Trading swaps and over-the-counter derivatives, exchange-traded derivatives, and options involve substantial risk and are not suitable for all investors. You are advised to perform an independent investigation to determine whether a transaction is suitable for you. No part of this material may be copied or duplicated in any form by any means or redistributed without our prior written consent. Freight Investor Services Ltd (FIS) is authorised and regulated by the Financial Conduct Authority (FRN: 211452) and is a member of the National Futures Association ("NFA"). Freight Investor Services PTE Ltd ('FIS PTE') is a private limited company, incorporated and registered in Singapore with company number 200603922G, and has subsidiary offices in India and Shanghai. Freight Investor Solutions DMCC ('FIS DMCC') is a private limited company, incorporated and registered in Dubai with company number DMCC1225. Further information about FIS including the location of its offices can be