EMISSIONS | OIL | FERROUS | FREIGHT | AGRI | METALS | ENERGY | PHYSICAL FREIGHT |

# FIS

## **Fuel Oil Daily Evening Report**

London +44 20 7090 1134 - info@freightinvestor.com | Singapore +65 6535 5189 - info@freightinvestor.asia | Shanghai +86 21 63012568

### 14 April 2023

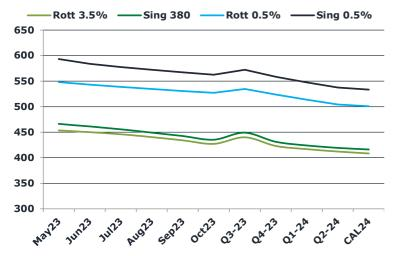
### Oil and Energy Market News

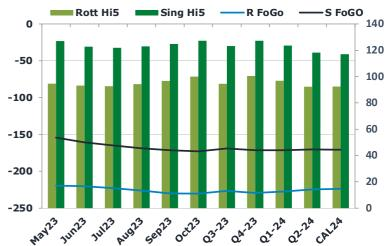
Russia's exports of crude and oil products surged in March to the highest level in three years. In turn, Putin's oil revenues topped those of February's by \$1 billion. Despite a pullback in production, Russian crude and product exports increased in March by 600,000 barrels per day.

Brent crude futures have been fairly steady so far today, trading between a range of \$85.53/bbl and \$86.87/bbl.

### **Brent**

86.51	Barges 3.5 %	Sing 380cst	Rott 0.5%	Sing 0.5%	Sing Hi5
May23	453.45	466.20	548.10	593.15	127
Jun23	449.95	461.20	543.10	583.90	123
Jul23	445.95	455.70	538.60	577.65	122
Aug23	440.45	449.20	534.60	572.15	123
Sep23	433.95	442.45	530.60	567.15	125
Oct23	427.20	435.45	527.10	562.65	127
Q3-23	440.00	449.00	534.50	572.25	123
Q4-23	423.00	431.25	523.50	558.50	127
Q1-24	416.75	424.00	513.50	547.50	124
Q2-24	412.25	419.25	504.50	537.50	118
CAL24	408.25	416.25	500.75	533.25	117





### Fuel Oil Market News

Sing 0.5% crack is softer as we approach UK market close, printing \$7.36/bbl as we approach UK market close- from a settlement of \$7.64/bbl.

The Euro equivalent is flat on the day at \$0.25/bbl.HSFO EW May23 is 3 dollars tighter at \$12.75/mt.

TD3 is marginally weaker due to more sell side pressure. Sing 380cst spreads also weaker today in the front months.

	_				
	Rott GOFO	Sing GOFO	R FoGo	S FoGO	Rott Hi5
May23	314.25	281.25	-219.50	-154.25	95
Jun23	313.43	283.56	-220.25	-160.75	93
Jul23	315.62	286.98	-223.00	-165.00	93
Aug23	320.47	291.62	-226.25	-168.75	94
Sep23	326.63	296.13	-230.00	-171.50	97
Oct23	330.23	300.15	-230.25	-173.00	100
Q3-23	321.00	292.28	-226.50	-169.00	95
Q4-23	330.00	298.85	-229.50	-171.50	101
Q1-24	324.25	294.93	-227.50	-171.50	97
Q2-24	317.00	288.50	-224.75	-170.25	92
CAL24	316.25	287.78	-223.75	-170.75	93

EMISSIONS | OIL | FERROUS | FREIGHT | AGRI | METALS | ENERGY | PHYSICAL FREIGHT |

# FIS

## **Fuel Oil Daily Evening Report**

London +44 20 7090 1134 - info@freightinvestor.com | Singapore +65 6535 5189 - info@freightinvestor.asia | Shanghai +86 21 63012568

### 14 April 2023

#### **TIME SPREADS FUEL**

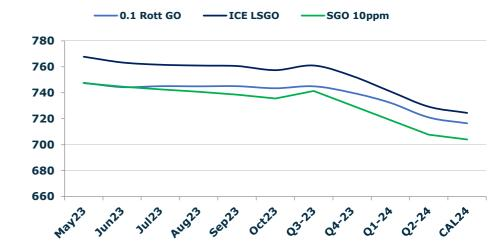
	Barges 3.5	S 380	Rott 0.5%	Sing 0.5%
May23/Jun23	3.50	5.00	5.00	9.25
Jun23/Jul23	4.00	5.50	4.50	6.25
Jul23/Aug23	5.50	6.50	4.00	5.50
Aug23/Sep23	6.50	6.75	4.00	5.00
Sep23/Oct23	6.75	7.00	3.50	4.50
Q3-23/Q4-23	17.75	5.25	11.00	13.75
Q4-23/Q1-24	7.25	7.50	10.00	11.00
Q1-24/Q2-24	4.75	-1.75	9.00	10.00
				_
CAL24/CAL25	18.00	17.75	21.0	21.50

#### **GASOIL CURVES**

	D-#04	666 40	ICE CO
	Rott 0.1	SGO 10ppm	ICE GO
May23	747.7	747.4	767.7
Jun23	744.4	744.8	763.4
Jul23	745.1	742.7	761.6
Aug23	744.9	740.8	760.9
Sep23	745.1	738.6	760.6
Oct23	743.4	735.6	757.4
Q3-23	745.0	741.3	761.0
Q4-23	740.0	730.1	753.0
Q1-24	732.3	718.9	741.0
Q2-24	721.0	707.8	729.3
CAL24	716.5	704.0	724.5

### **EW SPREAD**

	EW380	EW0.5%
May23	12.75	45.05
Jun23	11.25	40.80
Jul23	9.75	39.05
Aug23	8.75	37.55
Sep23	8.50	36.55
Oct23	8.25	35.55
Q3-23	9.00	37.75
Q4-23	8.25	35.00
Q1-24	7.25	34.00
Q2-24	7.00	33.00
CAL24	8.00	32.50



### Contact US:

**Luke Longhurst** 

Email: lukel@freightinvestor.com Mobile: (+44) 7966 968761

Jessie Deng

Email: jessied@freightinvestor.com Mobile: (+86) 13524516743 **Ricky Forman** 

Email: rickyf@freightinvestor.com

Mobile: (+44) 7868 708719

Jarryd Smith

Email: jarryds@freightinvestor.com

Mobile: (+65) 8798 4987

Sam Twyford

 $\textbf{Email:} \ samt@freightinvestor.com$ 

Mobile: (+44) 7729 118643

The information provided in this communication is not intended for retail clients. It is general in nature only and does not constitute advice or an offer to sell, or the solicitation of an offer to purchase any swap or other financial instruments, nor constitute any recommendation on our part. The information has been prepared without considering your investment objectives, financial situation, or knowledge and experience. This material is not a research report and is not intended as such. FIS is not responsible for any trading decisions taken based on this communication. Trading swaps and over-the-counter derivatives, exchange-traded derivatives, and options involve substantial risk and are not suitable for all investors. You are advised to perform an independent investigation to determine whether a transaction is suitable for you. No part of this material may be copied or duplicated in any form by any means or redistributed without our prior written consent. Freight Investor Services Ltd (FIS) is authorised and regulated by the Financial Conduct Authority (FRN: 211452) and is a member of the National Futures Association ("NFA"). Freight Investor Services PTE Ltd ('FIS PTE') is a private limited company, incorporated and registered in Singapore with company number 200603922G, and has subsidiary offices in India and Shanghai. Freight Investor Solutions DMCC ('FIS DMCC') is a private limited company, incorporated and registered in Dubai with company number DMCC1225. Further information about FIS including the location of its offices can be