EMISSIONS | OIL | FERROUS | FREIGHT | AGRI | METALS | ENERGY | PHYSICAL FREIGHT |

# FIS

## **Fuel Oil Daily Morning Report**

London +44 20 7090 1134 - info@freightinvestor.com | Singapore +65 6535 5189 - info@freightinvestor.asia | Shanghai +86 21 63012568

## 18 April 2023

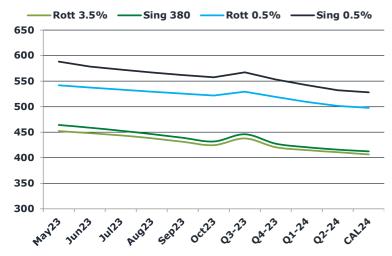
### **Oil and Energy Market News**

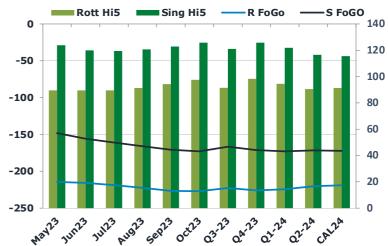
As tensions rise between China and the US over Taiwan, hedge funds around the globe are opting for investment into American oil and energy shares over Chinese equities. Between April 7 and April 13, gross exposure to China shed by 2.6%.

Weekly seaborne crude oil exports from Russia have bounced back to over 3 million barrels per day. Such news is not reflective of the ongoing production cut of 500,000 bpd and Moscow's claims that it had cut its output in March by around 700,000 bpd.

## **Brent**

| 85.16 | Barges 3.5 % | Sing 380cst | Rott 0.5% | Sing 0.5% | Sing Hi5 |
|-------|--------------|-------------|-----------|-----------|----------|
| May23 | 452.25       | 464.25      | 541.75    | 588.15    | 124      |
| Jun23 | 448.00       | 458.75      | 537.50    | 578.65    | 120      |
| Jul23 | 443.75       | 453.00      | 533.25    | 572.40    | 119      |
| Aug23 | 438.00       | 446.25      | 529.25    | 566.90    | 121      |
| Sep23 | 431.25       | 439.00      | 525.50    | 561.90    | 123      |
| Oct23 | 424.50       | 431.75      | 522.00    | 557.40    | 126      |
| Q3-23 | 437.75       | 446.00      | 529.25    | 567.00    | 121      |
| Q4-23 | 420.50       | 427.50      | 518.75    | 553.25    | 126      |
| Q1-24 | 415.00       | 420.50      | 509.50    | 542.25    | 122      |
| Q2-24 | 410.75       | 415.75      | 501.25    | 532.25    | 117      |
| CAL24 | 406.50       | 412.50      | 497.75    | 528.00    | 116      |





## Fuel Oil Market News

Fuel cracks are yet to trade in the Euro open. We are pegging value in the front month as follows:

- Sing 0.5% crack: \$7.80/bbl
- Euro 0.5% crack: \$0.50/bbl
- Rotterdam 3.5% barges crack: -\$13.60/mt
- Sing 380cst crack: -\$11.70/mt

Spreads are flat on the day so far, after very little movement yesterday. We are 9.50/10 on the May23/Jun23 Sing 0.5% spread in the broker market, so slightly in front of the screen on the bid.

| 1     |           |           |         |         |          |
|-------|-----------|-----------|---------|---------|----------|
|       | Rott GOFO | Sing GOFO | R FoGo  | S FoGO  | Rott Hi5 |
| May23 | 303.88    | 272.13    | -214.50 | -148.25 | 90       |
| Jun23 | 305.29    | 275.76    | -215.75 | -155.75 | 90       |
| Jul23 | 308.24    | 280.40    | -218.75 | -161.00 | 90       |
| Aug23 | 313.75    | 286.77    | -222.50 | -166.00 | 91       |
| Sep23 | 320.67    | 293.65    | -226.50 | -170.75 | 94       |
| Oct23 | 324.43    | 298.67    | -227.00 | -173.00 | 98       |
| Q3-23 | 314.25    | 287.83    | -222.75 | -166.75 | 92       |
| Q4-23 | 324.25    | 297.01    | -226.00 | -171.25 | 98       |
| Q1-24 | 319.00    | 294.70    | -224.50 | -173.00 | 95       |
| Q2-24 | 310.75    | 288.28    | -220.25 | -171.75 | 91       |
| CAL24 | 310.25    | 287.80    | -219.00 | -172.25 | 91       |

EMISSIONS | OIL | FERROUS | FREIGHT | AGRI | METALS | ENERGY | PHYSICAL FREIGHT |

# FIS

## Fuel Oil Daily Morning Report

London +44 20 7090 1134 - info@freightinvestor.com | Singapore +65 6535 5189 - info@freightinvestor.asia | Shanghai +86 21 63012568

## 18 April 2023

#### **TIME SPREADS FUEL**

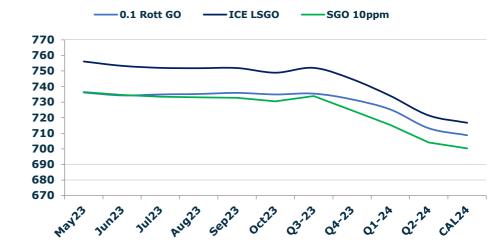
|             | Barges 3.5 | S 380 | Rott 0.5% | Sing 0.5% |
|-------------|------------|-------|-----------|-----------|
| May23/Jun23 | 4.25       | 5.50  | 4.25      | 9.50      |
| Jun23/Jul23 | 4.25       | 5.75  | 4.25      | 6.25      |
| Jul23/Aug23 | 5.75       | 6.75  | 4.00      | 5.50      |
| Aug23/Sep23 | 6.75       | 7.25  | 3.75      | 5.00      |
| Sep23/Oct23 | 6.75       | 7.25  | 3.50      | 4.50      |
|             |            |       |           |           |
| Q3-23/Q4-23 | 18.50      | 5.25  | 10.50     | 13.75     |
| Q4-23/Q1-24 | 7.00       | 7.50  | 9.25      | 11.00     |
| Q1-24/Q2-24 | 4.75       | -1.75 | 8.25      | 10.00     |
|             |            |       |           |           |
| CAL24/CAL25 | 18.00      | 18.00 | 19.0      | 20.00     |

#### **GASOIL CURVES**

|       | Rott 0.1 | SGO 10ppm | ICE GO |
|-------|----------|-----------|--------|
| May23 | 736.1    | 736.4     | 756.1  |
| Jun23 | 734.3    | 734.5     | 753.3  |
| Jul23 | 735.0    | 733.4     | 752.0  |
| Aug23 | 735.3    | 733.0     | 751.8  |
| Sep23 | 735.9    | 732.7     | 751.9  |
| Oct23 | 734.9    | 730.4     | 748.9  |
| Q3-23 | 735.5    | 733.8     | 752.0  |
| Q4-23 | 731.8    | 724.5     | 744.8  |
| Q1-24 | 725.3    | 715.2     | 734.0  |
| Q2-24 | 713.3    | 704.0     | 721.5  |
| CAL24 | 708.8    | 700.3     | 716.8  |

#### **EW SPREAD**

|       | EW380 | EW0.5% |
|-------|-------|--------|
| May23 | 12.00 | 46.40  |
| Jun23 | 10.75 | 41.15  |
| Jul23 | 9.25  | 39.15  |
| Aug23 | 8.25  | 37.65  |
| Sep23 | 7.75  | 36.40  |
| Oct23 | 7.25  | 35.40  |
| Q3-23 | 8.25  | 37.75  |
| Q4-23 | 7.00  | 34.50  |
| Q1-24 | 5.50  | 32.75  |
| Q2-24 | 5.00  | 31.00  |
| CAL24 | 7.75  | 30.25  |



#### Contact US:

**Luke Longhurst** 

Email: lukel@freightinvestor.com Mobile: (+44) 7966 968761

Jessie Deng

Email: jessied@freightinvestor.com

Mobile: (+86) 13524516743

**Ricky Forman** 

Email: rickyf@freightinvestor.com

Mobile: (+44) 7868 708719

**Jarryd Smith** 

Email: jarryds@freightinvestor.com

Mobile: (+65) 8798 4987

Sam Twyford

 $\textbf{Email:} \ samt@freightinvestor.com$ 

Mobile: (+44) 7729 118643

The information provided in this communication is not intended for retail clients. It is general in nature only and does not constitute advice or an offer to sell, or the solicitation of an offer to purchase any swap or other financial instruments, nor constitute any recommendation on our part. The information has been prepared without considering your investment objectives, financial situation, or knowledge and experience. This material is not a research report and is not intended as such. FIS is not responsible for any trading decisions taken based on this communication. Trading swaps and over-the-counter derivatives, exchange-traded derivatives, and options involve substantial risk and are not suitable for all investors. You are advised to perform an independent investigation to determine whether a transaction is suitable for you. No part of this material may be copied or duplicated in any form by any means or redistributed without our prior written consent. Freight Investor Services Ltd (FIS) is authorised and regulated by the Financial Conduct Authority (FRN: 211452) and is a member of the National Futures Association ("NFA"). Freight Investor Services PTE Ltd ('FIS PTE') is a private limited company, incorporated and registered in Singapore with company number 200603922G, and has subsidiary offices in India and Shanghai. Freight Investor Solutions DMCC ('FIS DMCC') is a private limited company, incorporated and registered in Dubai with company number DMCC1225. Further information about FIS including the location of its offices can be