Fuel Oil Daily Morning Report

London +44 20 7090 1134 - info@freightinvestor.com | Singapore +65 6535 5189 - info@freightinvestor.asia | Shanghai +86 21 63012568

19 April 2023

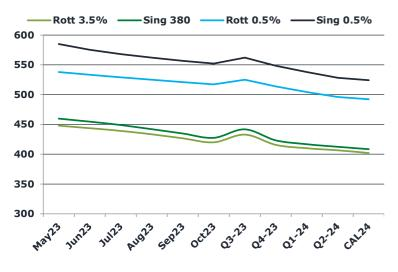
Brent

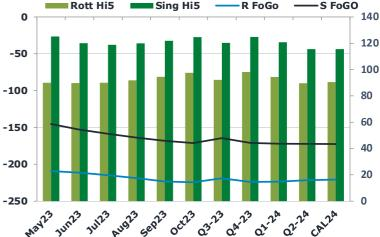
Oil and Energy Market News

Cargoes of Russian Urals crude oil that loaded in the first half of the month are mostly heading to India's and China's ports. However, this time, the oil has most likely been purchased at prices above the \$60/bbl price cap set by the West. Urals has been pushed up by OPEC+ production cuts that were announced at the beginning of the month.

Brent crude Jun23 futures settled at \$84.77/bbl yesterday evening and is trading lower in the European opening, despite API data reporting draws of 2.7 million barrels in the US crude inventories.

84.31	Barges 3.5 %	Sing 380cst	Rott 0.5%	Sing 0.5%	Sing Hi5
May23	447.90	459.65	537.80	584.75	125
Jun23	443.65	454.65	533.30	574.75	120
Jul23	439.15	448.90	529.05	567.75	119
Aug23	433.40	441.90	525.05	561.75	120
Sep23	426.65	434.65	521.05	556.50	122
Oct23	419.90	427.40	517.30	552.00	125
Q3-23	433.00	441.75	525.00	562.00	120
Q4-23	415.75	423.25	513.75	548.00	125
Q1-24	410.00	416.75	504.25	537.50	121
Q2-24	406.50	412.50	496.00	528.00	116
CAL24	402.00	408.50	492.25	524.00	116





Fuel Oil Market News

VLSFO cracks are creeping up this morning, with the Sing 0.5% crack trading last at \$8.10/bbl – up 15 cents from settlement. The Euro 0.5% crack is yet to trade this morning, however it is bid on screen at \$0.65/bbl which is marginally stronger than settlement.

Sing 10ppm gasoil spreads are also creeping up this morning, trading a few pennies stronger, whilst the fuel oil spreads are flat on the day.

	Rott GOFO	Sing GOFO	R FoGo	S FoGO	Rott Hi5
May23	299.03	270.28	-209.25	-145.25	90
Jun23	301.02	273.04	-211.25	-153.00	90
Jul23	304.68	277.30	-214.75	-158.50	90
Aug23	310.35	283.56	-218.75	-163.75	92
Sep23	317.62	290.06	-223.25	-168.25	94
Oct23	321.87	295.82	-224.50	-171.25	97
Q3-23	311.00	284.63	-219.00	-164.50	92
Q4-23	322.00	295.68	-224.00	-171.00	98
Q1-24	317.75	292.86	-223.50	-172.00	94
Q2-24	311.00	287.80	-221.50	-172.25	90
CAL24	311.00	288.08	-220.75	-172.50	90

| EMISSIONS | <mark>OIL</mark> | FERROUS | FREIGHT | AGRI | METALS | ENERGY | PHYSICAL FREIGHT |

$\mathbf{S} = \mathbf{I} \mathbf{S}$ Fuel Oil Daily Morning Report

London +44 20 7090 1134 - info@freightinvestor.com | Singapore +65 6535 5189 - info@freightinvestor.asia | Shanghai +86 21 63012568

19 April 2023

TIME SPREADS FUEL

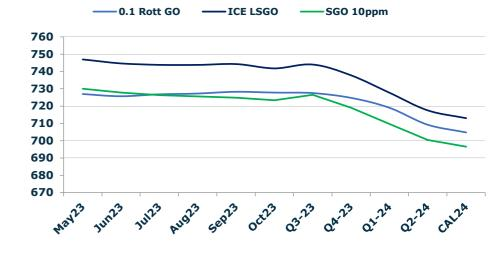
	Barges 3.5	S 380	Rott 0.5%	Sing 0.5%
May23/Jun23	4.25	5.00	4.50	10.00
Jun23/Jul23	4.50	5.75	4.25	7.00
Jul23/Aug23	5.75	7.00	4.00	6.00
Aug23/Sep23	6.75	7.25	4.00	5.25
Sep23/Oct23	6.75	7.25	3.75	4.50
Q3-23/Q4-23	18.50	5.25	11.25	14.00
Q4-23/Q1-24	6.50	7.50	9.50	10.50
Q1-24/Q2-24	4.25	-1.75	8.25	9.50
CAL24/CAL25	17.25	18.00	18.5	21.25

GASOIL CURVES

	Rott 0.1	SGO 10ppm	ICE GO
May23	726.9	729.9	746.9
Jun23	725.7	727.7	744.7
Jul23	726.8	726.2	743.8
Aug23	727.3	725.5	743.8
Sep23	728.3	724.7	744.3
Oct23	727.8	723.2	741.8
Q3-23	727.5	726.4	744.0
Q4-23	724.8	718.9	737.8
Q1-24	719.0	709.6	727.8
Q2-24	709.3	700.3	717.5
CAL24	704.8	696.6	713.0
			-

EW SPREAD

	EW380	EW0.5%
May23	11.75	46.95
Jun23	11.00	41.45
Jul23	9.75	38.70
Aug23	8.50	36.70
Sep23	8.00	35.45
Oct23	7.50	34.70
Q3-23	8.75	37.00
Q4-23	7.50	34.25
Q1-24	6.75	33.25
Q2-24	6.00	32.00
CAL24	6.75	31.75



Contact US:

Luke Longhurst Email: lukel@freightinvestor.com Mobile: (+44) 7966 968761

Jessie Deng

Email: jessied@freightinvestor.com Mobile: (+86) 13524516743

Ricky Forman Email: rickyf@freightinvestor.com

Mobile: (+44) 7868 708719

Jarryd Smith

Email: jarryds@freightinvestor.com Mobile: (+65) 8798 4987 Sam Twyford Email: samt@freightinvestor.com Mobile: (+44) 7729 118643

The information provided in this communication is not intended for retail clients. It is general in nature only and does not constitute advice or an offer to sell, or the solicitation of an offer to purchase any swap or other financial instruments, nor constitute any recommendation on our part. The information has been prepared without considering your investment objectives, financial situation, or knowledge and experience. This material is not a research report and is not intended as such. FIS is not responsible for any trading decisions taken based on this communication. Trading swaps and over-the-counter derivatives, exchange-traded derivatives, and options involve substantial risk and are not suitable for all investors. You are advised to perform an independent investigation to determine whether a transaction is suitable for you. No part of this material may be copied or duplicated in any form by any means or redistributed without our prior written consent. Freight Investor Services Ltd (FIS) is authorised and regulated by the Financial Conduct Authority (FRN: 211452) and is a member of the National Futures Association ("NFA"). Freight Investor Services PTE Ltd ('FIS PTE') is a private limited company, incorporated and registered in Singapore with company number 200603922G, and has subsidiary offices in India and Shanghai. Freight Investor Solutions DMCC ('FIS DMCC') is a private limited company, incorporated and registered in Dubai with company number DMCC1225. Further information about FIS including the location of its offices can be