EMISSIONS | OIL | FERROUS | FREIGHT | AGRI | METALS | ENERGY | PHYSICAL FREIGHT |

FIS

Fuel Oil Daily Evening Report

London +44 20 7090 1134 - info@freightinvestor.com | Singapore +65 6535 5189 - info@freightinvestor.asia | Shanghai +86 21 63012568

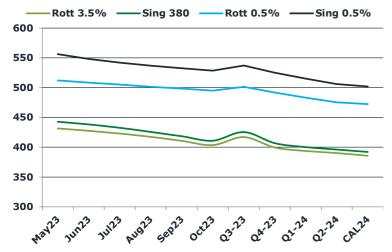
20 April 2023

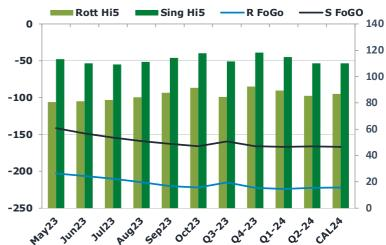
Oil and Energy Market News

Brent crude futures came off in today's trading, hitting lows of the day so far at \$80.79/bbl on a stronger dollar and demand worries. Rate hike concerns have outweighed lower US oi stockpiles and both WTI and Brent benchmarks are at their lowest since March — prior to OPEC+ announcing surprise output cuts.

Brent

80.98	Barges 3.5 %	Sing 380cst	Rott 0.5%	Sing 0.5%	Sing Hi5
May23	431.65	442.90	512.25	556.10	113
Jun23	427.40	438.15	508.50	548.10	110
Jul23	422.90	432.65	505.00	541.85	109
Aug23	417.40	425.65	501.50	536.85	111
Sep23	410.65	418.40	498.25	532.60	114
Oct23	403.65	410.90	495.00	528.60	118
Q3-23	417.00	425.50	501.50	537.00	112
Q4-23	399.50	406.75	491.75	525.00	118
Q1-24	393.75	400.25	483.00	515.00	115
Q2-24	390.25	396.00	475.50	506.00	110
CAL24	385.75	392.00	472.50	502.00	110





Fuel Oil Market News

VLSFO cracks are much weaker on the day into the close, with Sing 0.5% crack trading last at \$6.90/bbl in the front month, from a previous settlement of \$7.55/bbl. The Euro 0.5% crack even dipped back into the negative territory trading a daily low of -\$0.07/bbl. Weaker cracks on lower crude show a lack of demand in the VLSFO complex.

On the contrary, HSFO euro crack is 60 cents stronger on the day at -\$12.70/mt as the market starts to feel the squeeze from the lack of Russian supply.

	Rott GOFO	Sing GOFO	R FoGo	S FoGO	Rott Hi5
May23	283.49	254.74	-203.00	-141.50	81
Jun23	287.27	258.75	-206.25	-148.75	81
Jul23	292.32	263.50	-210.25	-154.25	82
Aug23	298.93	270.13	-214.75	-159.00	84
Sep23	307.58	277.01	-220.00	-162.75	88
Oct23	313.44	283.76	-222.00	-166.00	91
Q3-23	299.50	271.08	-215.00	-159.50	85
Q4-23	314.75	284.24	-222.50	-166.00	92
Q1-24	313.25	281.43	-224.00	-166.75	89
Q2-24	307.75	276.36	-222.50	-166.25	85
CAL24	308.75	276.64	-222.00	-166.75	87

EMISSIONS | OIL | FERROUS | FREIGHT | AGRI | METALS | ENERGY | PHYSICAL FREIGHT |

Fuel Oil Daily Evening Report

London +44 20 7090 1134 - info@freightinvestor.com | Singapore +65 6535 5189 - info@freightinvestor.asia | Shanghai +86 21 63012568

20 April 2023

TIME SPREADS FUEL

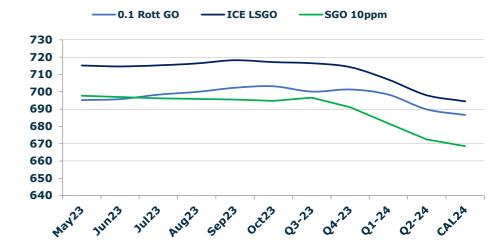
	Barges 3.5	S 380	Rott 0.5%	Sing 0.5%
May23/Jun23	4.25	4.75	3.75	8.00
Jun23/Jul23	4.50	5.50	3.50	6.25
Jul23/Aug23	5.50	7.00	3.50	5.00
Aug23/Sep23	6.75	7.25	3.25	4.25
Sep23/Oct23	7.00	7.50	3.25	4.00
				-
Q3-23/Q4-23	18.75	5.25	9.75	12.00
Q4-23/Q1-24	6.50	7.50	8.75	10.00
Q1-24/Q2-24	4.25	-1.75	7.50	9.00
				_
CAL24/CAL25	17.25	18.00	15.5	15.75

GASOIL CURVES

	Rott 0.1	SGO 10ppm	ICE GO
May23	695.1	697.6	715.1
Jun23	695.7	696.9	714.7
Jul23	698.2	696.2	715.2
Aug23	699.8	695.8	716.3
Sep23	702.2	695.4	718.2
Oct23	703.1	694.7	717.1
Q3-23	700.0	696.6	716.5
Q4-23	701.3	691.0	714.3
Q1-24	698.3	681.7	707.0
Q2-24	689.8	672.4	698.0
CAL24	686.5	668.6	694.5

EW SPREAD

_		
	EW380	EW0.5%
May23	11.25	43.85
Jun23	10.75	39.60
Jul23	9.75	36.85
Aug23	8.25	35.35
Sep23	7.75	34.35
Oct23	7.25	33.60
Q3-23	8.50	35.50
Q4-23	7.25	33.25
Q1-24	6.50	32.00
Q2-24	5.75	30.50
CAL24	7.00	29.50



Contact US:

Luke Longhurst

Email: lukel@freightinvestor.com Mobile: (+44) 7966 968761

Jessie Deng

Email: jessied@freightinvestor.com Mobile: (+86) 13524516743

Ricky Forman

Email: rickyf@freightinvestor.com

Mobile: (+44) 7868 708719

Jarryd Smith

Email: jarryds@freightinvestor.com

Mobile: (+65) 8798 4987

Sam Twvford

Email: samt@freightinvestor.com

Mobile: (+44) 7729 118643

The information provided in this communication is not intended for retail clients. It is general in nature only and does not constitute advice or an offer to sell, or the solicitation of an offer to purchase any swap or other financial instruments, nor constitute any recommendation on our part. The information has been prepared without considering your investment objectives, financial situation, or knowledge and experience. This material is not a research report and is not intended as such. FIS is not responsible for any trading decisions taken based on this communication. Trading swaps and over-the-counter derivatives, exchange-traded derivatives, and options involve substantial risk and are not suitable for all investors. You are advised to perform an independent investigation to determine whether a transaction is suitable for you. No part of this material may be copied or duplicated in any form by any means or redistributed without our prior written consent. Freight Investor Services Ltd (FIS) is authorised and regulated by the Financial Conduct Authority (FRN: 211452) and is a member of the National Futures Association ("NFA"). Freight Investor Services PTE Ltd ('FIS PTE') is a private limited company, incorporated and registered in Singapore with company number 200603922G, and has subsidiary offices in India and Shanghai. Freight Investor Solutions DMCC ('FIS DMCC') is a private limited company, incorporated and registered in Dubai with company number DMCC1225. Further information about FIS including the location of its offices can be