Fuel Oil Daily Morning Report

London +44 20 7090 1134 - info@freightinvestor.com | Singapore +65 6535 5189 - info@freightinvestor.asia | Shanghai +86 21 63012568

21 April 2023

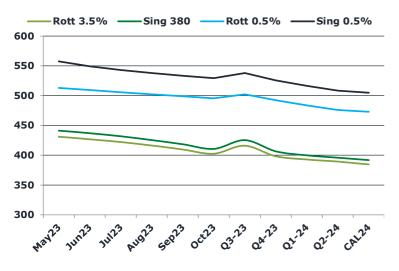
Brent

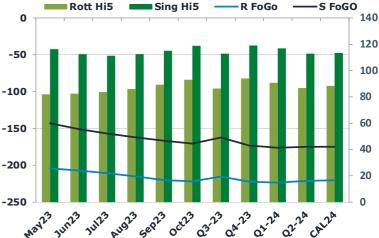
Oil and Energy Market News

Oil continues its dip, settling lower at \$81.10/bbl last night and falling further towards the \$80 mark this morning – set for a heavy weekly drop. Softening US economic data and a rise in gasoline inventories contributed to the drop in price as indicators of slower oil demand.

Chinese oil majors are snatching up Russian crude oil at such a rate that they are squeezing teapot refineries out of the market or forcing them to look for cheaper alternatives such as Iranian crude. China's overall Russian crude imports, including pipeline and ships, rose to a record 9.61 million tonnes in March.

80.81	Barges 3.5 %	Sing 380cst	Rott 0.5%	Sing 0.5%	Sing Hi5
May23	431.10	441.35	513.05	557.50	116
Jun23	426.85	436.85	509.30	549.25	112
Jul23	422.10	431.85	505.80	543.00	111
Aug23	416.35	425.35	502.30	537.75	112
Sep23	409.60	418.35	498.80	533.25	115
Oct23	402.60	410.60	495.55	529.25	119
Q3-23	416.00	425.25	502.25	538.00	113
Q4-23	398.25	406.50	492.25	525.50	119
Q1-24	392.75	399.75	483.50	516.50	117
Q2-24	389.25	395.75	476.00	508.50	113
CAL24	384.50	391.75	473.00	505.00	113





Fuel Oil Market News

The low sulphur cracks are finding some strength this morning, reversing some of yesterday's losses, with the Sing 0.5% crack getting lifted to \$7.30/bbl last, from a previous settlement of \$6.92/bbl.

Singapore 10ppm gasoil spreads have tightened further in the front months, settling around flat from the front contract through to Sep23/Oct23.

VLSFO spreads trading flat on the day here.

	Rott GOFO	Sing GOFO	R FoGo	S FoGO	Rott Hi5
May23	286.29	259.04	-204.25	-143.00	82
Jun23	289.57	263.17	-207.00	-150.75	82
Jul23	294.41	267.80	-210.75	-156.75	84
Aug23	300.94	274.30	-215.00	-162.00	86
Sep23	309.16	281.67	-220.00	-166.75	89
Oct23	314.78	289.05	-221.75	-170.50	93
Q3-23	301.50	275.05	-215.25	-162.25	86
Q4-23	316.25	291.94	-222.25	-173.00	94
Q1-24	314.25	293.10	-223.50	-176.25	91
Q2-24	308.00	287.79	-221.25	-175.00	87
CAL24	308.75	288.06	-220.25	-174.75	89

| EMISSIONS | <mark>OIL</mark> | FERROUS | FREIGHT | AGRI | METALS | ENERGY | PHYSICAL FREIGHT |

$\mathbf{S} = \mathbf{S}$ Fuel Oil Daily Morning Report

London +44 20 7090 1134 - info@freightinvestor.com | Singapore +65 6535 5189 - info@freightinvestor.asia | Shanghai +86 21 63012568

21 April 2023

TIME SPREADS FUEL

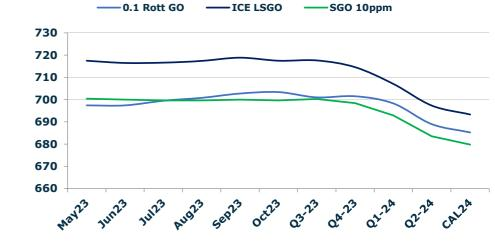
	Barges 3.5	S 380	Rott 0.5%	Sing 0.5%
May23/Jun23	4.25	4.50	3.75	8.25
Jun23/Jul23	4.75	5.00	3.50	6.25
Jul23/Aug23	5.75	6.50	3.50	5.25
Aug23/Sep23	6.75	7.00	3.50	4.50
Sep23/Oct23	7.00	7.75	3.25	4.00
Q3-23/Q4-23	18.75	5.25	10.00	12.50
Q4-23/Q1-24	6.75	7.50	8.75	9.00
Q1-24/Q2-24	4.00	-1.75	7.50	8.00
CAL24/CAL25	14.25	15.50	18.0	19.50

GASOIL CURVES

	Rott 0.1	SGO 10ppm	ICE GO
May23	697.4	700.4	717.4
Jun23	697.4	700.0	716.4
Jul23	699.5	699.6	716.5
Aug23	700.8	699.6	717.3
Sep23	702.8	700.0	718.8
Oct23	703.4	699.6	717.4
Q3-23	701.0	700.3	717.5
Q4-23	701.5	698.4	714.5
Q1-24	698.3	692.9	707.0
Q2-24	689.0	683.5	697.3
CAL24	685.3	679.8	693.3

EW SPREAD

	EW380	EW0.5%
May23	10.25	44.45
Jun23	10.00	39.95
Jul23	9.75	37.20
Aug23	9.00	35.45
Sep23	8.75	34.45
Oct23	8.00	33.70
Q3-23	9.25	35.75
Q4-23	8.25	33.25
Q1-24	7.00	33.00
Q2-24	6.50	32.50
CAL24	7.00	32.00



Contact US:

Luke Longhurst Email: lukel@freightinvestor.com Mobile: (+44) 7966 968761

Jessie Deng

Email: jessied@freightinvestor.com Mobile: (+86) 13524516743

Ricky Forman Email: rickyf@freightinvestor.com Mobile: (+44) 7868 708719

Jarryd Smith Email: jarryds@freightinvestor.com Mobile: (+65) 8798 4987 Sam Twyford Email: samt@freightinvestor.com Mobile: (+44) 7729 118643

The information provided in this communication is not intended for retail clients. It is general in nature only and does not constitute advice or an offer to sell, or the solicitation of an offer to purchase any swap or other financial instruments, nor constitute any recommendation on our part. The information has been prepared without considering your investment objectives, financial situation, or knowledge and experience. This material is not a research report and is not intended as such. FIS is not responsible for any trading decisions taken based on this communication. Trading swaps and over-the-counter derivatives, exchange-traded derivatives, and options involve substantial risk and are not suitable for all investors. You are advised to perform an independent investigation to determine whether a transaction is suitable for you. No part of this material may be copied or duplicated in any form by any means or redistributed without our prior written consent. Freight Investor Services Ltd (FIS) is authorised and regulated by the Financial Conduct Authority (FRN: 211452) and is a member of the National Futures Association ("NFA"). Freight Investor Services PTE Ltd ('FIS PTE') is a private limited company, incorporated and registered in Singapore with company number 200603922G, and has subsidiary offices in India and Shanghai. Freight Investor Solutions DMCC ('FIS DMCC') is a private limited company, incorporated and registered in Dubai with company number DMCC1225. Further information about FIS including the location of its offices can be